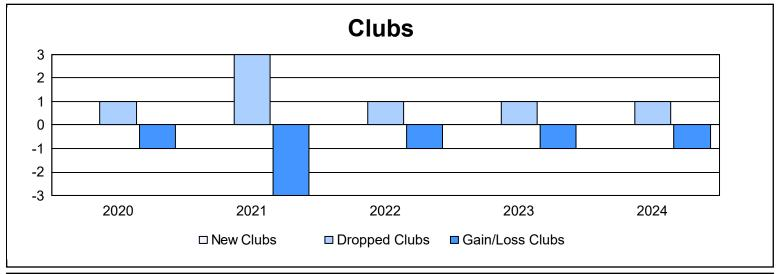
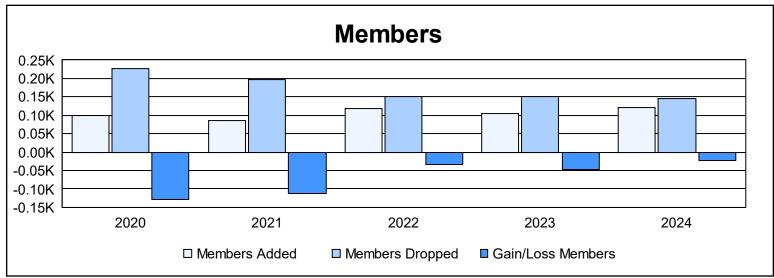
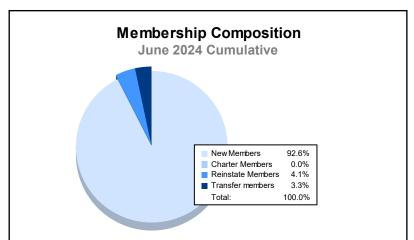
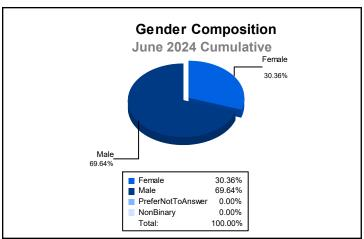
District 1 D As of June 2024 Cumulative

Year	New Clubs	Dropped Clubs	Gain/ Loss Clubs	New Members	Charter Members	Reinstate Members	Transfer Members	Total Member Added	Total Members Dropped	Gain/ Loss Members
2019-2020	0	1	-1	80	5	8	6	99	228	-129
2020-2021	0	3	-3	64	0	6	15	85	198	-113
2021-2022	0	1	-1	110	2	2	3	117	152	-35
2022-2023	0	1	-1	92	0	8	5	105	152	-47
2023-2024	0	1	-1	113	0	5	4	122	146	-24
Average	0	1	-1	92	1	6	7	106	175	-70









MBR0065 Page 2 of 2 12/10/2024 8:19:32AM