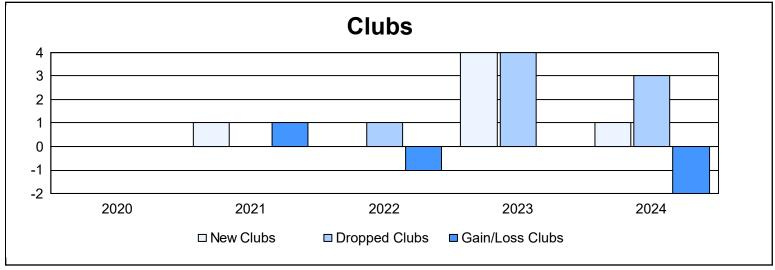
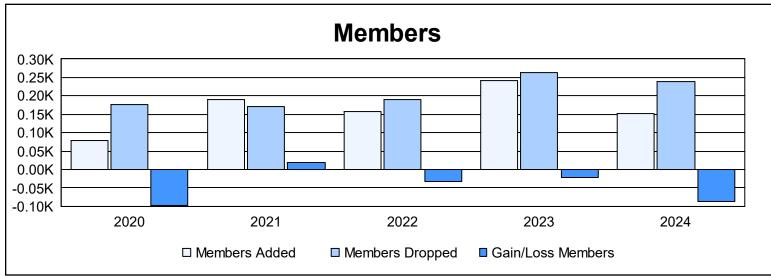
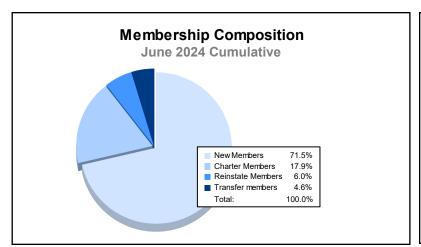
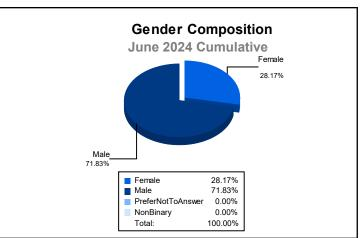
District 103SE As of June 2024 Cumulative

Year	New Clubs	Dropped Clubs	Gain/ Loss Clubs	New Members	Charter Members	Reinstate Members	Transfer Members	Total Member Added	Total Members Dropped	Gain/ Loss Members
2019-2020	0	0	0	57	0	5	18	80	177	-97
2020-2021	1	0	1	80	72	21	17	190	170	20
2021-2022	0	1	-1	133	1	6	18	158	190	-32
2022-2023	4	4	0	96	92	26	27	241	264	-23
2023-2024	1	3	-2	108	27	9	7	151	238	-87
Average	1	2	0	95	38	13	17	164	208	-44









MBR0065 Page 2 of 2 12/10/2024 8:19:30AM