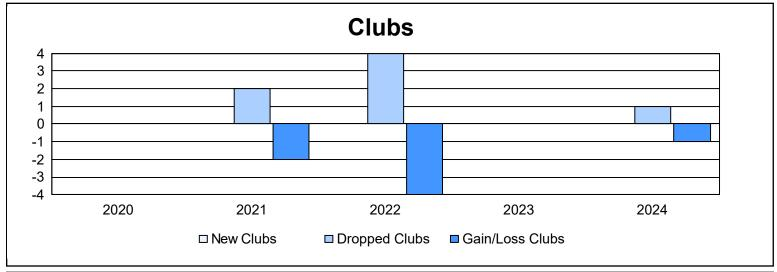
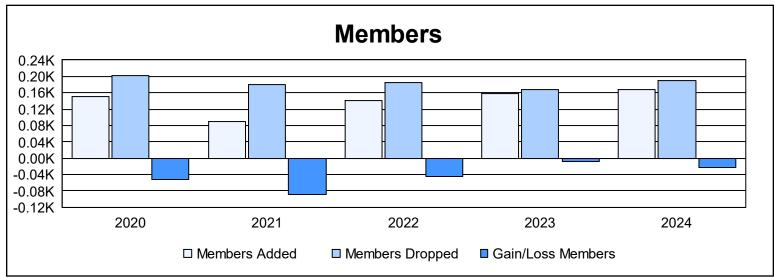
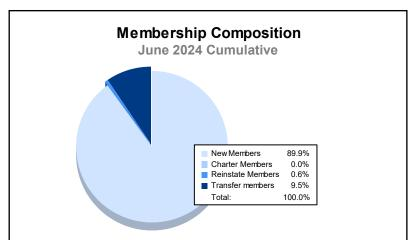
District 112 D

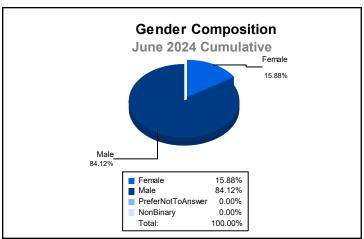
As of June 2024 Cumulative

Year	New Clubs	Dropped Clubs	Gain/ Loss Clubs	New Members	Charter Members	Reinstate Members	Transfer Members	Total Member Added	Total Members Dropped	Gain/ Loss Members
2019-2020	0	0	0	113	3	4	31	151	203	-52
2020-2021	0	2	-2	61	5	3	21	90	179	-89
2021-2022	0	4	-4	103	6	2	29	140	185	-45
2022-2023	0	0	0	122	3	2	31	158	167	-9
2023-2024	0	1	-1	152	0	1	16	169	191	-22
Average	0	1	-1	110	3	2	26	142	185	-43









MBR0065 Page 2 of 2 12/10/2024 8:19:19AM