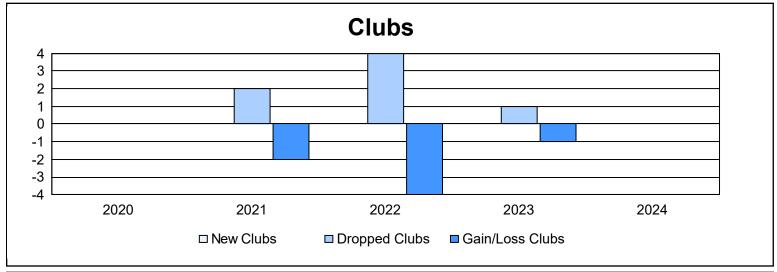
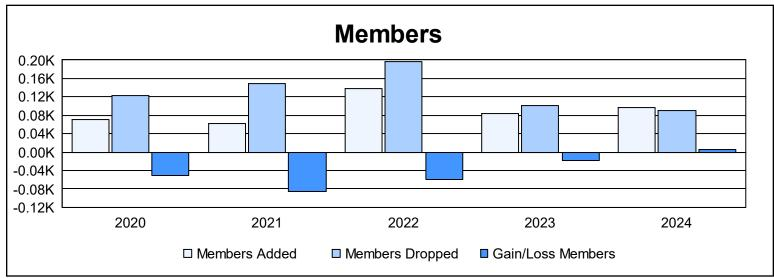
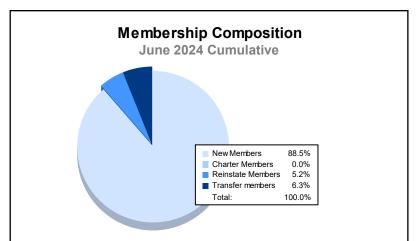
District 14 T

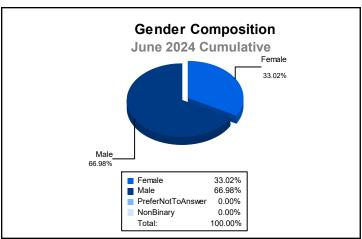
As of June 2024 Cumulative

Year	New Clubs	Dropped Clubs	Gain/ Loss Clubs	New Members	Charter Members	Reinstate Members	Transfer Members	Total Member Added	Total Members Dropped	Gain/ Loss Members
2019-2020	0	0	0	57	6	4	4	71	122	-51
2020-2021	0	2	-2	53	3	6	1	63	148	-85
2021-2022	0	4	-4	124	4	5	5	138	197	-59
2022-2023	0	1	-1	74	3	4	2	83	102	-19
2023-2024	0	0	0	85	0	5	6	96	90	6
Average	0	1	-1	79	3	5	4	90	132	-42









MBR0065 Page 2 of 2 12/10/2024 8:20:53AM