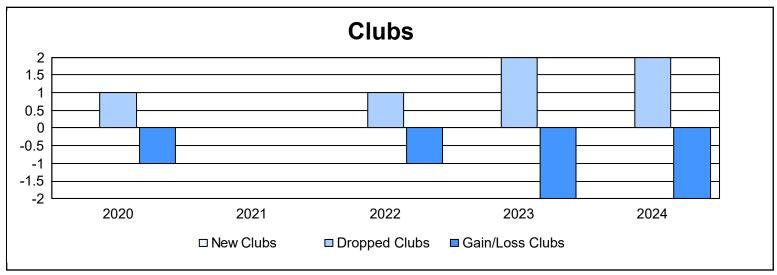
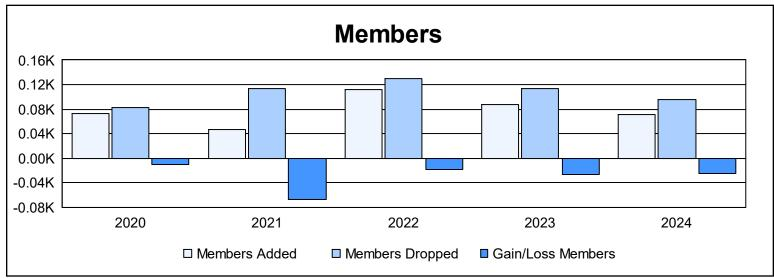
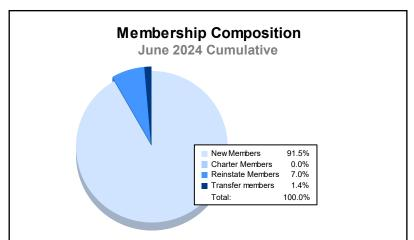
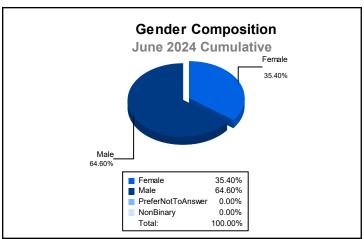
District 14 U As of June 2024 Cumulative

Year	New Clubs	Dropped Clubs	Gain/ Loss Clubs	New Members	Charter Members	Reinstate Members	Transfer Members	Total Member Added	Total Members Dropped	Gain/ Loss Members
2019-2020	0	1	-1	68	0	2	2	72	82	-10
2020-2021	0	0	0	34	0	8	4	46	113	-67
2021-2022	0	1	-1	91	0	18	3	112	130	-18
2022-2023	0	2	-2	73	2	8	5	88	114	-26
2023-2024	0	2	-2	65	0	5	1	71	96	-25
Average	0	1	-1	66	0	8	3	78	107	-29









MBR0065 Page 2 of 2 12/10/2024 8:20:51AM