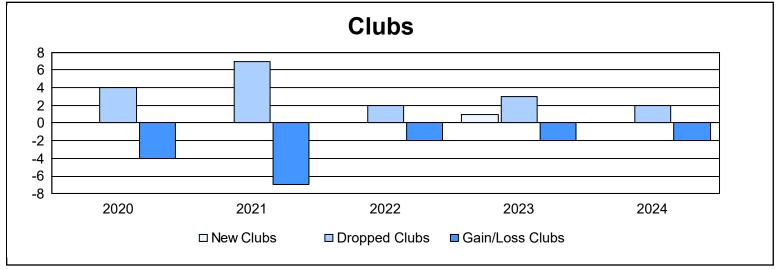
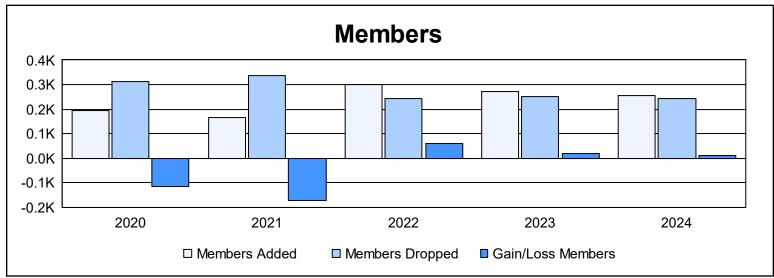
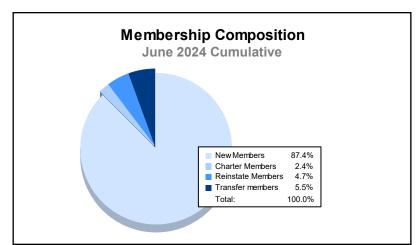
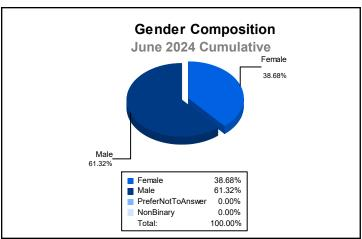
District 2 E2 As of June 2024 Cumulative

Year	New Clubs	Dropped Clubs	Gain/ Loss Clubs	New Members	Charter Members	Reinstate Members	Transfer Members	Total Member Added	Total Members Dropped	Gain/ Loss Members
2019-2020	0	4	-4	164	2	8	22	196	313	-117
2020-2021	0	7	-7	131	2	11	20	164	338	-174
2021-2022	0	2	-2	267	3	12	20	302	244	58
2022-2023	1	3	-2	211	28	11	21	271	251	20
2023-2024	0	2	-2	222	6	12	14	254	243	11
Average	0	4	-3	199	8	11	19	237	278	-40









MBR0065 Page 2 of 2 12/10/2024 8:19:39AM