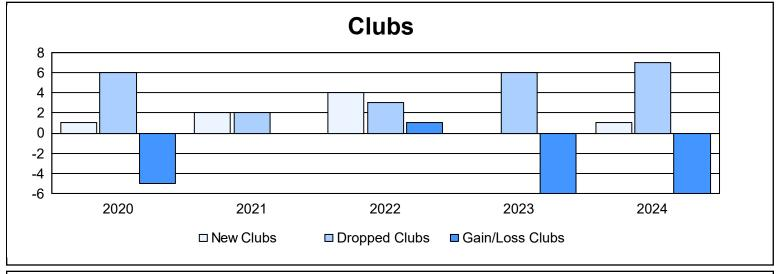
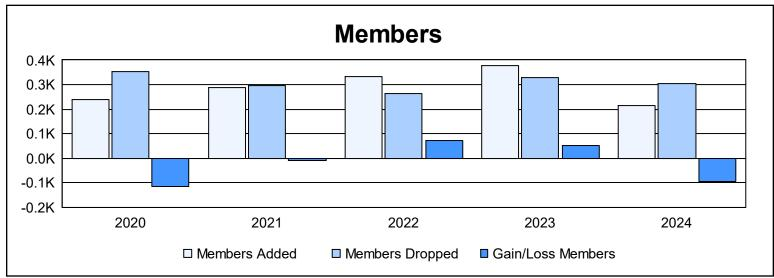
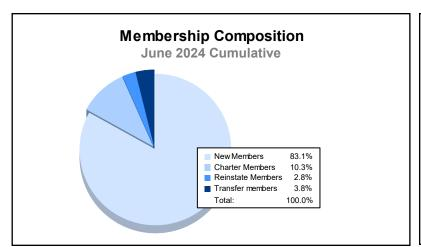
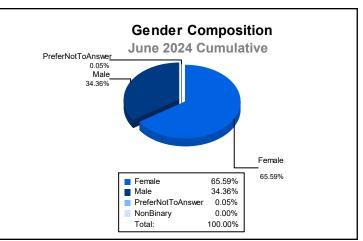
District 20 K1 As of June 2024 Cumulative

Year	New Clubs	Dropped Clubs	Gain/ Loss Clubs	New Members	Charter Members	Reinstate Members	Transfer Members	Total Member Added	Total Members Dropped	Gain/ Loss Members
2019-2020	1	6	-5	155	31	7	45	238	353	-115
2020-2021	2	2	0	195	63	23	5	286	296	-10
2021-2022	4	3	1	195	122	10	7	334	262	72
2022-2023	0	6	-6	353	8	8	10	379	329	50
2023-2024	1	7	-6	177	22	6	8	213	306	-93
Average	2	5	-3	215	49	11	15	290	309	-19









MBR0065 Page 2 of 2 12/10/2024 8:19:05AM