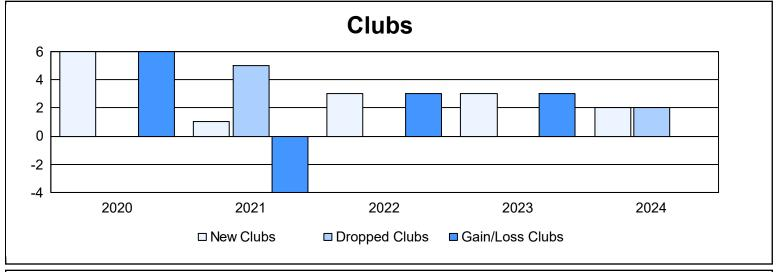
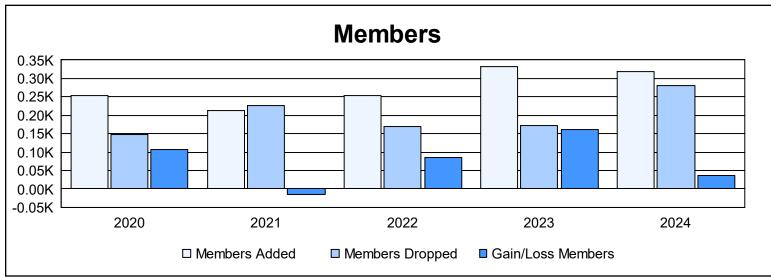
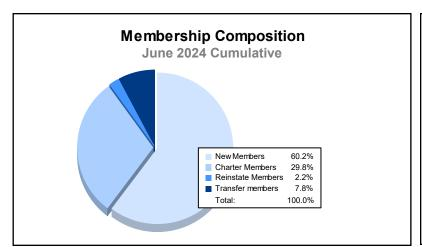
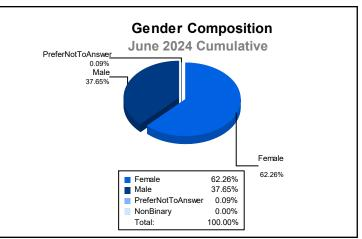
District 204 As of June 2024 Cumulative

Year	New Clubs	Dropped Clubs	Gain/ Loss Clubs	New Members	Charter Members	Reinstate Members	Transfer Members	Total Member Added	Total Members Dropped	Gain/ Loss Members
2019-2020	6	0	6	107	128	17	1	253	147	106
2020-2021	1	5	-4	164	42	5	2	213	227	-14
2021-2022	3	0	3	174	70	6	3	253	169	84
2022-2023	3	0	3	218	93	12	9	332	172	160
2023-2024	2	2	0	192	95	7	25	319	282	37
Average	3	1	2	171	86	9	8	274	199	75









MBR0065 Page 2 of 2 12/10/2024 8:19:56AM