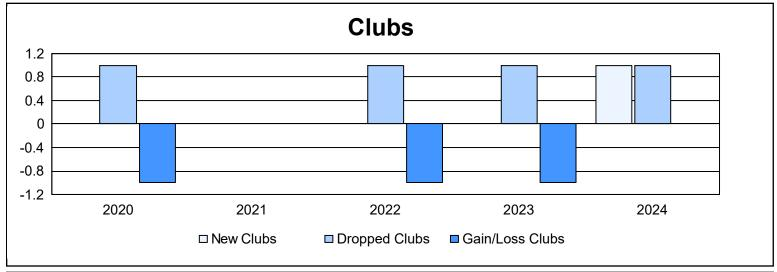
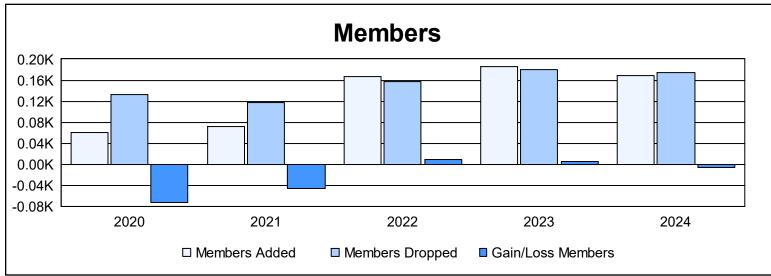
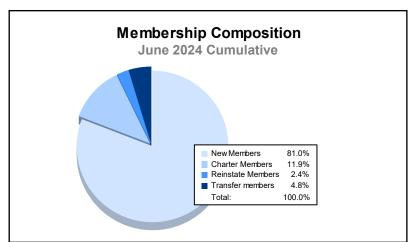
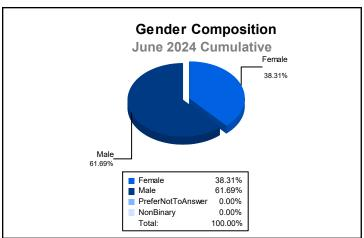
District 23 A As of June 2024 Cumulative

Year	New Clubs	Dropped Clubs	Gain/ Loss Clubs	New Members	Charter Members	Reinstate Members	Transfer Members	Total Member Added	Total Members Dropped	Gain/ Loss Members
2019-2020	0	1	-1	52	1	4	4	61	133	-72
2020-2021	0	0	0	64	2	2	3	71	118	-47
2021-2022	0	1	-1	140	0	19	8	167	158	9
2022-2023	0	1	-1	144	13	10	18	185	180	5
2023-2024	1	1	0	136	20	4	8	168	174	-6
Average	0	1	-1	107	7	8	8	130	153	-22









MBR0065 Page 2 of 2 12/10/2024 8:18:58AM