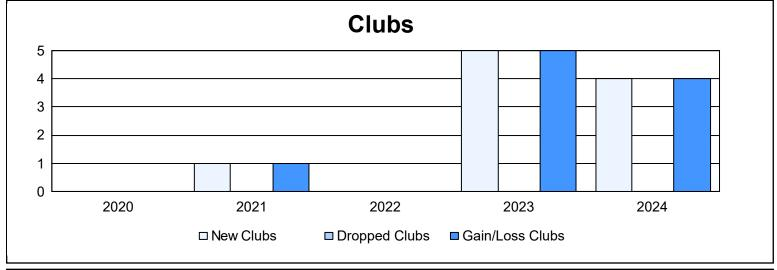
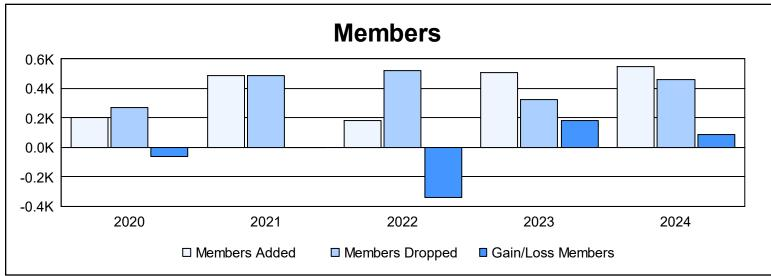
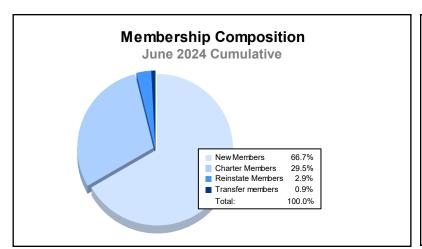
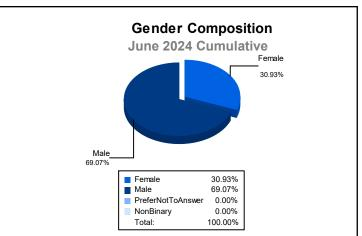
District 300C 1 As of June 2024 Cumulative

Year	New Clubs	Dropped Clubs	Gain/ Loss Clubs	New Members	Charter Members	Reinstate Members	Transfer Members	Total Member Added	Total Members Dropped	Gain/ Loss Members
2019-2020	0	0	0	176	2	21	7	206	269	-63
2020-2021	1	0	1	389	40	41	16	486	487	-1
2021-2022	0	0	0	155	2	19	8	184	522	-338
2022-2023	5	0	5	218	213	18	57	506	324	182
2023-2024	4	0	4	366	162	16	5	549	463	86
Average	2	0	2	261	84	23	19	386	413	-27









MBR0065 Page 2 of 2 12/10/2024 8:19:17AM