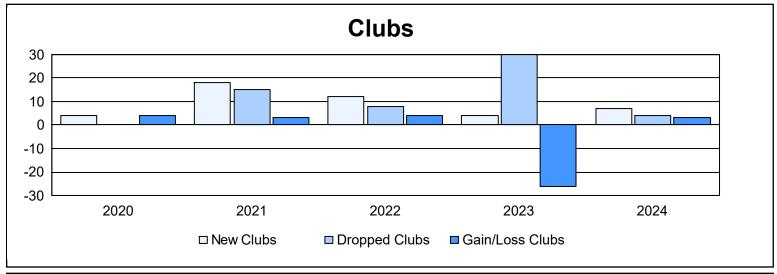
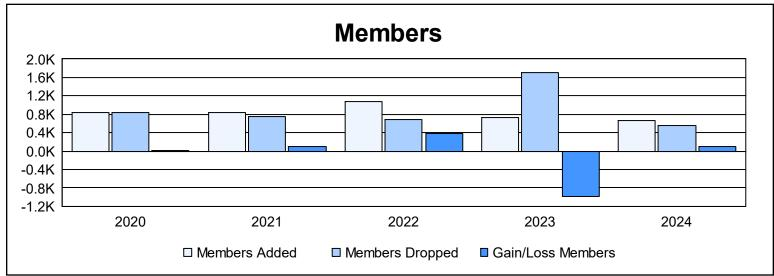
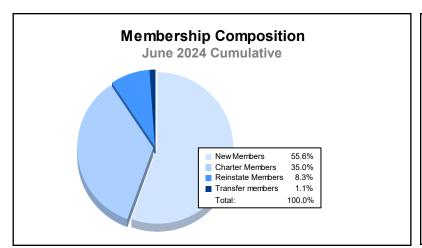
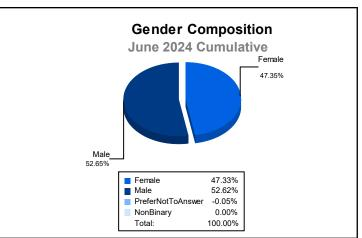
District 301 E As of June 2024 Cumulative

Year	New Clubs	Dropped Clubs	Gain/ Loss Clubs	New Members	Charter Members	Reinstate Members	Transfer Members	Total Member Added	Total Members Dropped	Gain/ Loss Members
2019-2020	4	0	4	295	295	254	1	845	832	13
2020-2021	18	15	3	422	409	10	1	842	743	99
2021-2022	12	8	4	338	606	71	61	1,076	688	388
2022-2023	4	30	-26	268	250	192	19	729	1,713	-984
2023-2024	7	4	3	367	231	55	7	660	551	109
Average	9	11	-2	338	358	116	18	830	905	-75









MBR0065 Page 2 of 2 12/10/2024 8:19:05AM