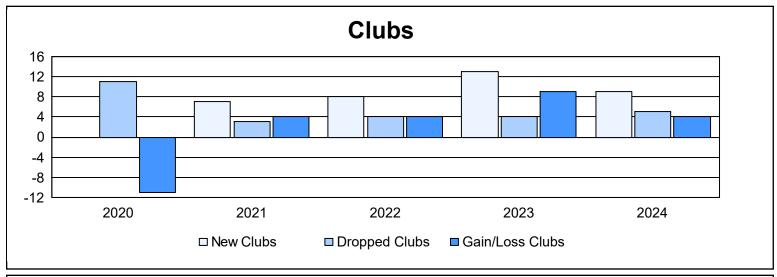
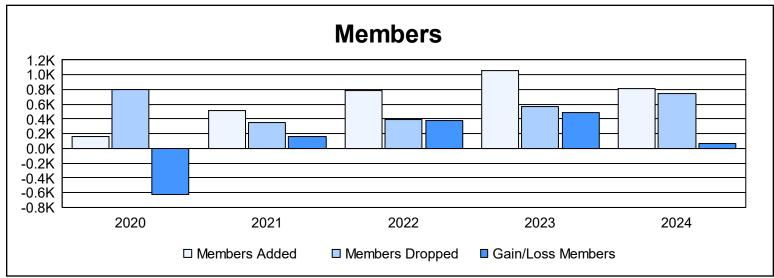
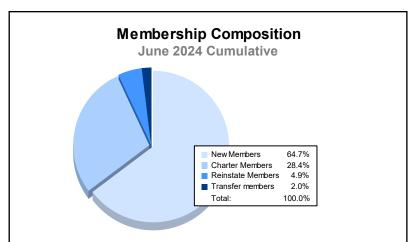
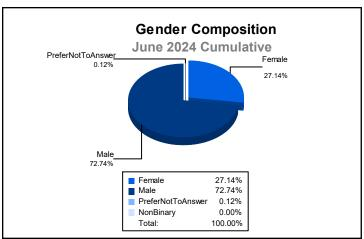
District 320 A As of June 2024 Cumulative

Year	New Clubs	Dropped Clubs	Gain/ Loss Clubs	New Members	Charter Members	Reinstate Members	Transfer Members	Total Member Added	Total Members Dropped	Gain/ Loss Members
2019-2020	0	11	-11	119	15	12	20	166	794	-628
2020-2021	7	3	4	234	253	19	5	511	356	155
2021-2022	8	4	4	487	241	46	8	782	398	384
2022-2023	13	4	9	597	394	46	16	1,053	571	482
2023-2024	9	5	4	525	231	40	16	812	744	68
Average	7	5	2	392	227	33	13	665	573	92









MBR0065 Page 2 of 2 12/10/2024 8:19:26AM