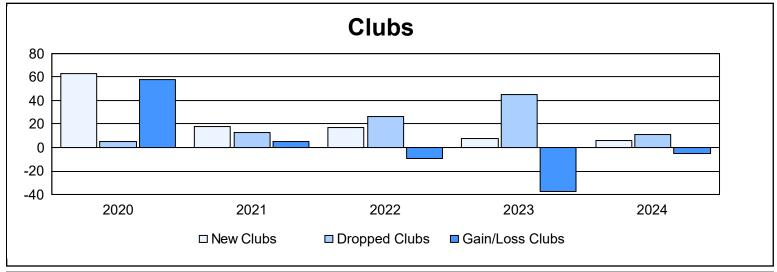
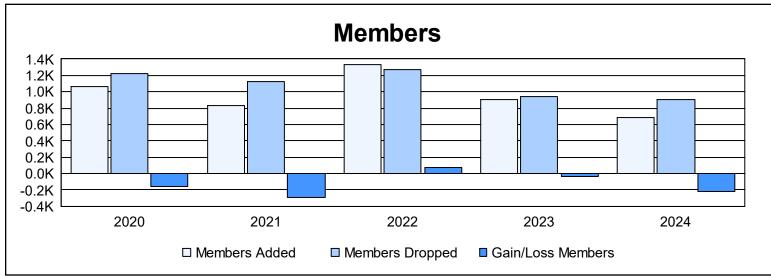
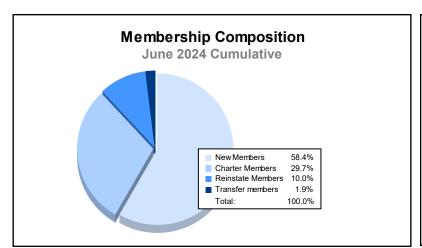
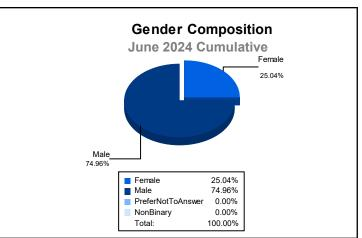
District 3233E2 As of June 2024 Cumulative

Year	New Clubs	Dropped Clubs	Gain/ Loss Clubs	New Members	Charter Members	Reinstate Members	Transfer Members	Total Member Added	Total Members Dropped	Gain/ Loss Members
2019-2020	63	5	58	322	551	179	15	1,067	1,223	-156
2020-2021	18	13	5	481	215	111	27	834	1,130	-296
2021-2022	17	26	-9	698	445	158	36	1,337	1,268	69
2022-2023	8	45	-37	512	299	47	50	908	939	-31
2023-2024	6	11	-5	402	204	69	13	688	907	-219
Average	22	20	2	483	343	113	28	967	1,093	-127









MBR0065 Page 2 of 2 12/10/2024 8:19:59AM