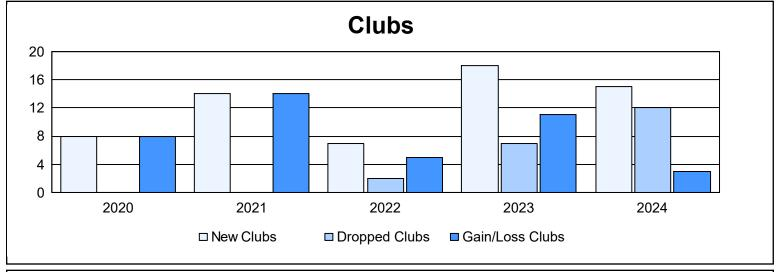
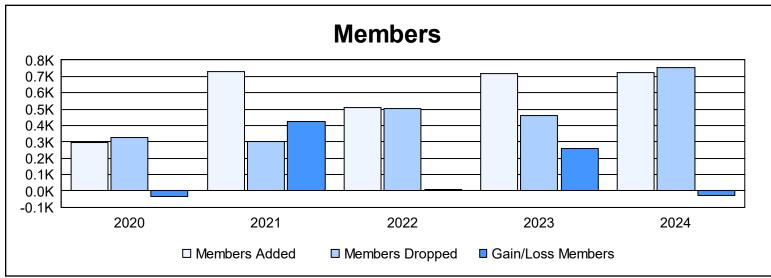
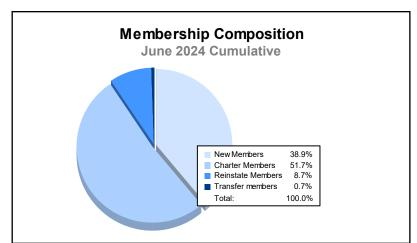
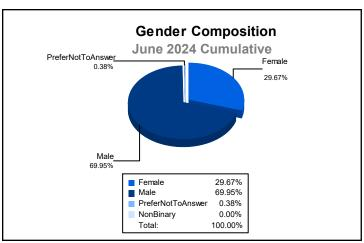
District 325 L As of June 2024 Cumulative

Year	New Clubs	Dropped Clubs	Gain/ Loss Clubs	New Members	Charter Members	Reinstate Members	Transfer Members	Total Member Added	Total Members Dropped	Gain/ Loss Members
2019-2020	8	0	8	79	197	14	3	293	328	-35
2020-2021	14	0	14	355	366	5	1	727	302	425
2021-2022	7	2	5	287	202	19	3	511	503	8
2022-2023	18	7	11	243	430	35	10	718	459	259
2023-2024	15	12	3	282	375	63	5	725	751	-26
Average	12	4	8	249	314	27	4	595	469	126









MBR0065 Page 2 of 2 12/10/2024 8:20:21AM