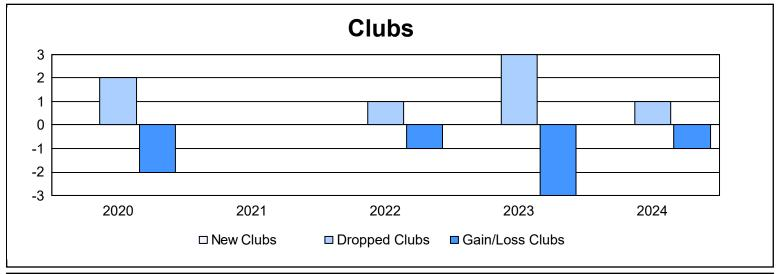
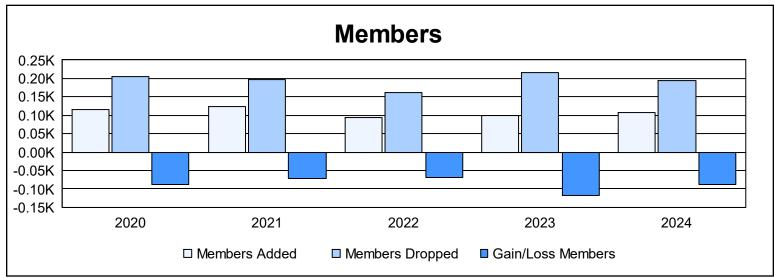
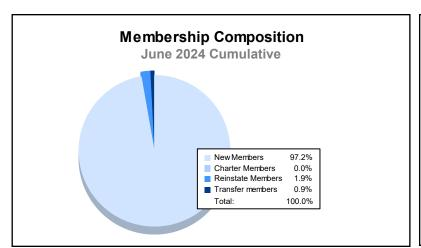
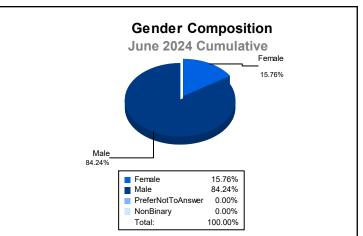
District 335 D As of June 2024 Cumulative

Year	New Clubs	Dropped Clubs	Gain/ Loss Clubs	New Members	Charter Members	Reinstate Members	Transfer Members	Total Member Added	Total Members Dropped	Gain/ Loss Members
2019-2020	0	2	-2	101	1	6	8	116	205	-89
2020-2021	0	0	0	120	0	3	0	123	196	-73
2021-2022	0	1	-1	90	0	3	1	94	163	-69
2022-2023	0	3	-3	98	0	1	0	99	216	-117
2023-2024	0	1	-1	105	0	2	1	108	195	-87
Average	0	1	-1	103	0	3	2	108	195	-87









MBR0065 Page 2 of 2 12/10/2024 8:19:43AM