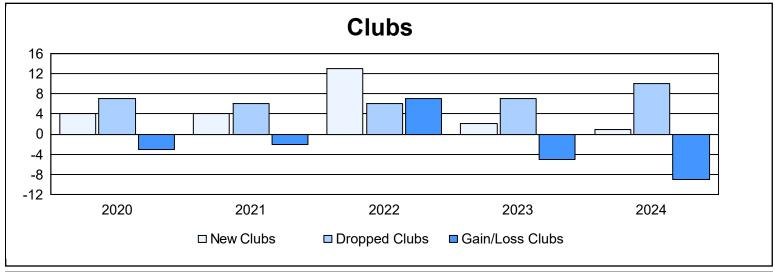
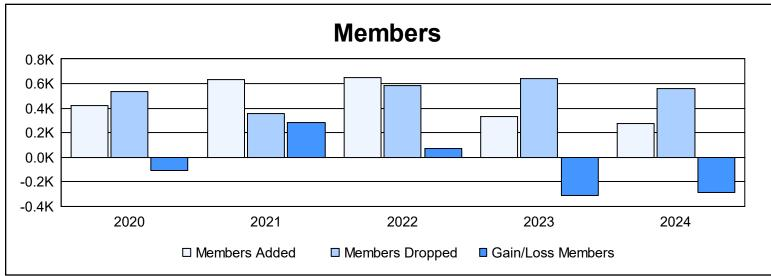
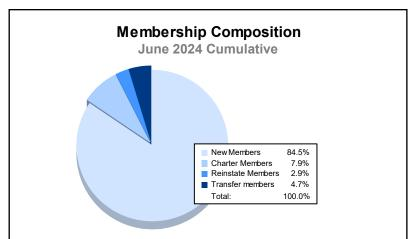
District 354 C

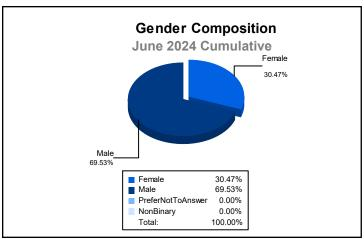
As of June 2024 Cumulative

Year	New Clubs	Dropped Clubs	Gain/ Loss Clubs	New Members	Charter Members	Reinstate Members	Transfer Members	Total Member Added	Total Members Dropped	Gain/ Loss Members
2019-2020	4	7	-3	214	173	22	14	423	534	-111
2020-2021	4	6	-2	479	119	30	5	633	352	281
2021-2022	13	6	7	181	445	3	22	651	583	68
2022-2023	2	7	-5	263	59	2	4	328	638	-310
2023-2024	1	10	-9	235	22	8	13	278	562	-284
Average	5	7	-2	274	164	13	12	463	534	-71









MBR0065 Page 2 of 2 12/10/2024 8:19:49AM