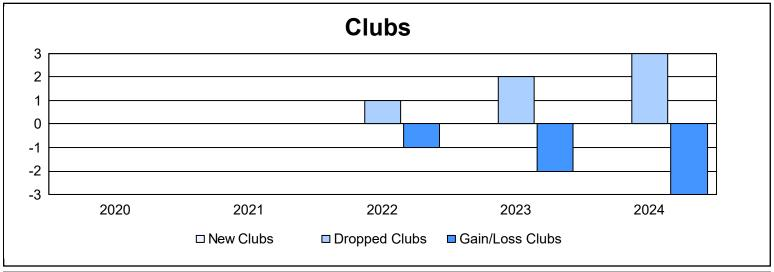
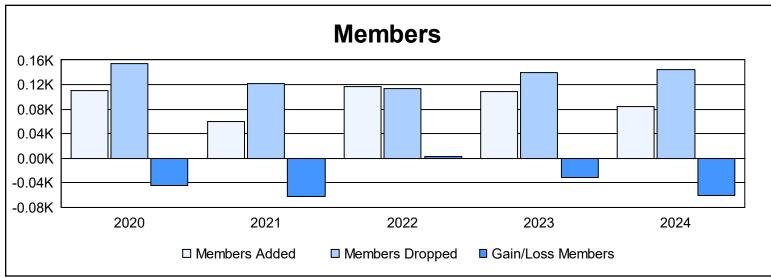
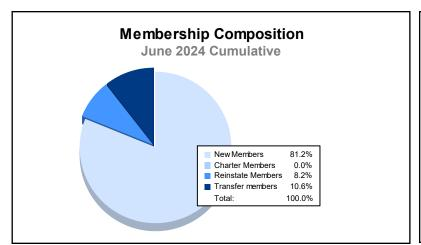
District 36 G

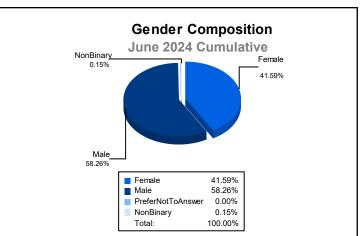
As of June 2024 Cumulative

Year	New Clubs	Dropped Clubs	Gain/ Loss Clubs	New Members	Charter Members	Reinstate Members	Transfer Members	Total Member Added	Total Members Dropped	Gain/ Loss Members
2019-2020	0	0	0	83	0	28	0	111	155	-44
2020-2021	0	0	0	41	0	18	0	59	121	-62
2021-2022	0	1	-1	103	0	10	3	116	113	3
2022-2023	0	2	-2	89	1	18	0	108	139	-31
2023-2024	0	3	-3	69	0	7	9	85	145	-60
Average	0	1	-1	77	0	16	2	96	135	-39









MBR0065 Page 2 of 2 12/10/2024 8:21:16AM