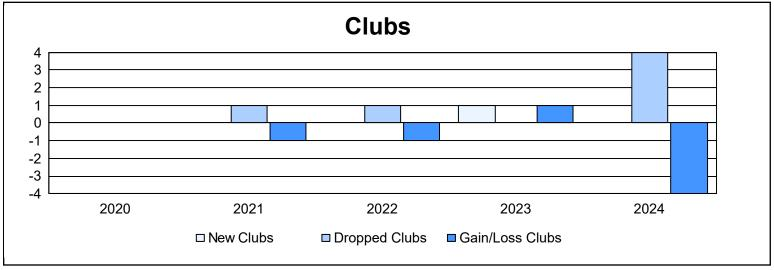
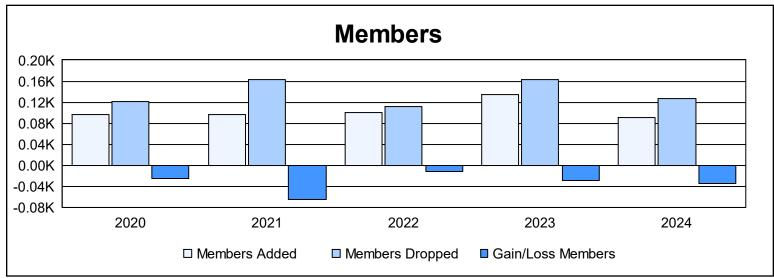
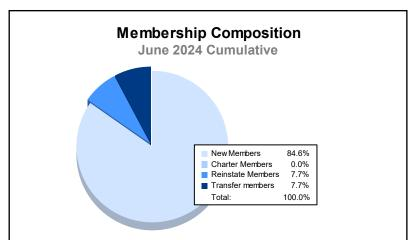
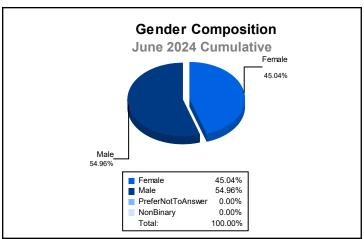
District 36 O As of June 2024 Cumulative

Year	New Clubs	Dropped Clubs	Gain/ Loss Clubs	New Members	Charter Members	Reinstate Members	Transfer Members	Total Member Added	Total Members Dropped	Gain/ Loss Members
2019-2020	0	0	0	84	0	7	5	96	121	-25
2020-2021	0	1	-1	61	0	12	24	97	162	-65
2021-2022	0	1	-1	86	0	9	6	101	112	-11
2022-2023	1	0	1	91	29	9	5	134	163	-29
2023-2024	0	4	-4	77	0	7	7	91	126	-35
Average	0	1	-1	80	6	9	9	104	137	-33









MBR0065 Page 2 of 2 12/10/2024 8:21:08AM