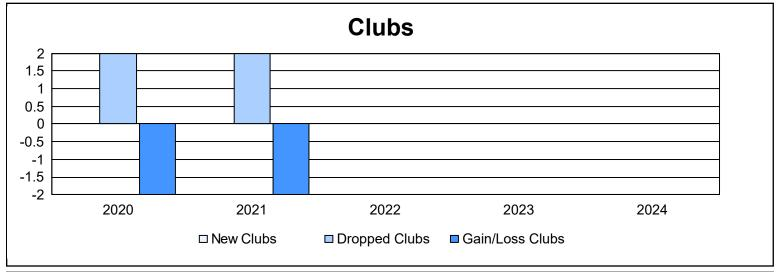
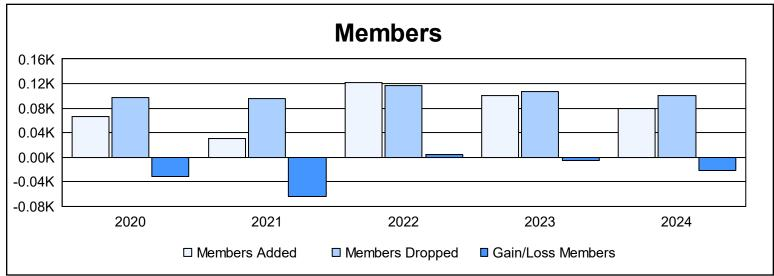
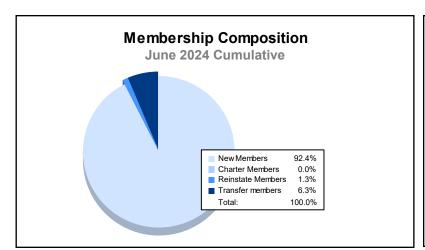
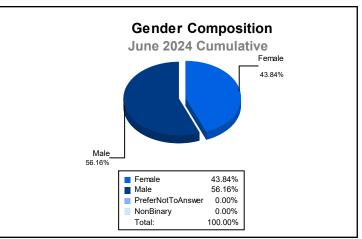
District 36 R As of June 2024 Cumulative

Year	New Clubs	Dropped Clubs	Gain/ Loss Clubs	New Members	Charter Members	Reinstate Members	Transfer Members	Total Member Added	Total Members Dropped	Gain/ Loss Members
2019-2020	0	2	-2	49	1	4	13	67	98	-31
2020-2021	0	2	-2	29	1	1	0	31	95	-64
2021-2022	0	0	0	102	0	7	12	121	116	5
2022-2023	0	0	0	90	0	9	2	101	107	-6
2023-2024	0	0	0	73	0	1	5	79	101	-22
Average	0	1	-1	69	0	4	6	80	103	-24









MBR0065 Page 2 of 2 12/10/2024 8:21:06AM