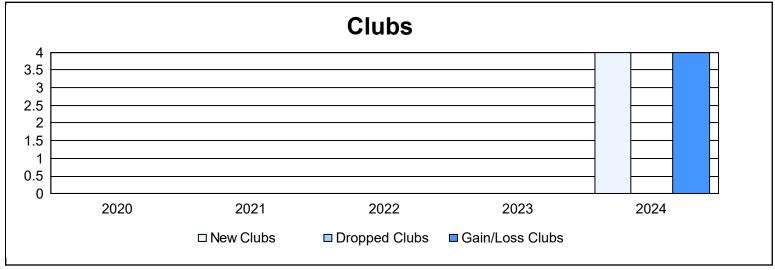
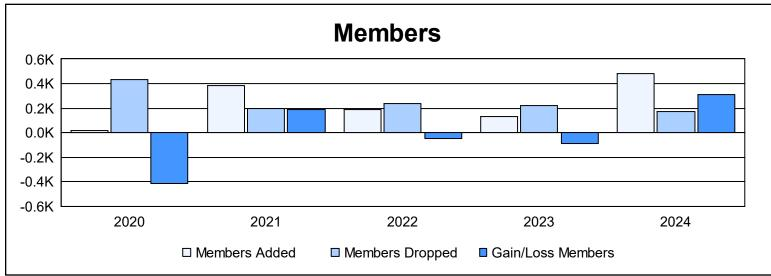
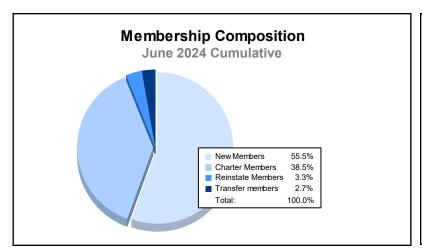
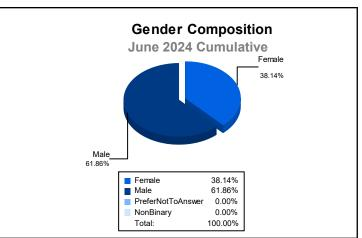
District 383 As of June 2024 Cumulative

Year	New Clubs	Dropped Clubs	Gain/ Loss Clubs	New Members	Charter Members	Reinstate Members	Transfer Members	Total Member Added	Total Members Dropped	Gain/ Loss Members
2019-2020	0	0	0	0	14	0	3	17	433	-416
2020-2021	0	0	0	306	37	18	25	386	194	192
2021-2022	0	0	0	155	15	5	11	186	235	-49
2022-2023	0	0	0	97	17	3	12	129	221	-92
2023-2024	4	0	4	268	186	16	13	483	170	313
Average	1	0	1	165	54	8	13	240	251	-10









MBR0065 Page 2 of 2 12/10/2024 8:19:21AM