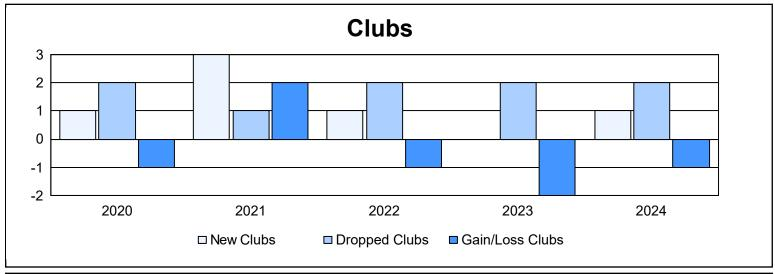
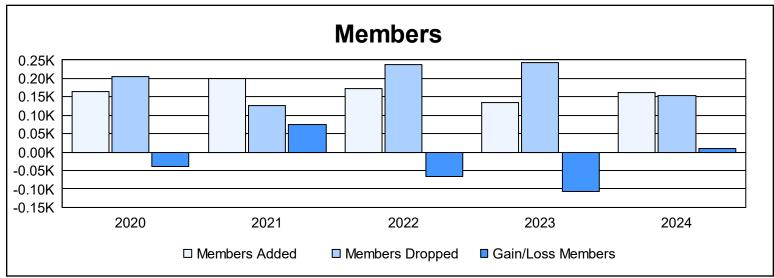
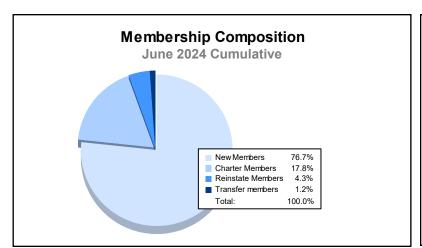
District 4 C3

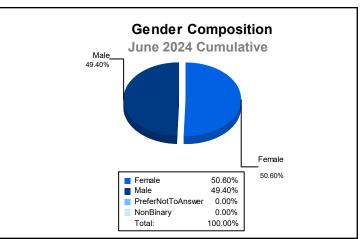
As of June 2024 Cumulative

Year	New Clubs	Dropped Clubs	Gain/ Loss Clubs	New Members	Charter Members	Reinstate Members	Transfer Members	Total Member Added	Total Members Dropped	Gain/ Loss Members
2019-2020	1	2	-1	87	41	13	24	165	205	-40
2020-2021	3	1	2	104	86	6	5	201	126	75
2021-2022	1	2	-1	110	41	9	13	173	239	-66
2022-2023	0	2	-2	108	2	10	14	134	242	-108
2023-2024	1	2	-1	125	29	7	2	163	153	10
Average	1	2	-1	107	40	9	12	167	193	-26









MBR0065 Page 2 of 2 12/10/2024 8:19:47AM