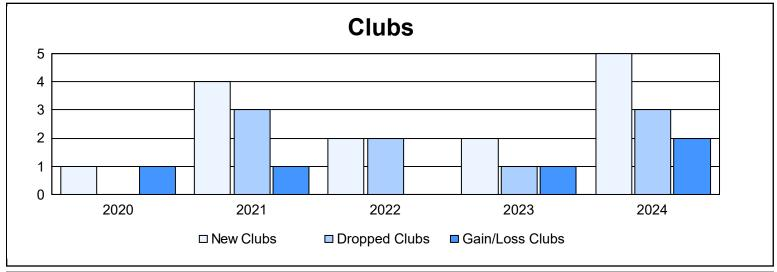
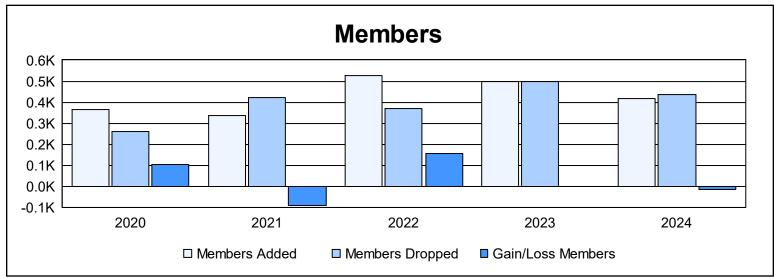
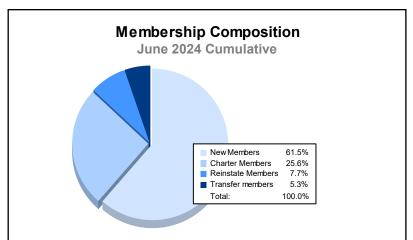
District 4 L2

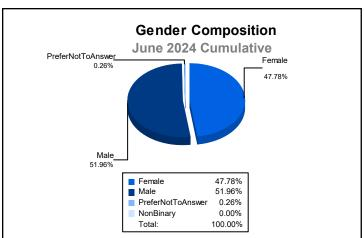
As of June 2024 Cumulative

Year	New Clubs	Dropped Clubs	Gain/ Loss Clubs	New Members	Charter Members	Reinstate Members	Transfer Members	Total Member Added	Total Members Dropped	Gain/ Loss Members
2019-2020	1	0	1	211	105	35	12	363	260	103
2020-2021	4	3	1	124	168	31	11	334	423	-89
2021-2022	2	2	0	419	59	37	11	526	371	155
2022-2023	2	1	1	283	99	102	15	499	499	0
2023-2024	5	3	2	257	107	32	22	418	434	-16
Average	3	2	1	259	108	47	14	428	397	31









MBR0065 Page 2 of 2 12/10/2024 8:19:24AM