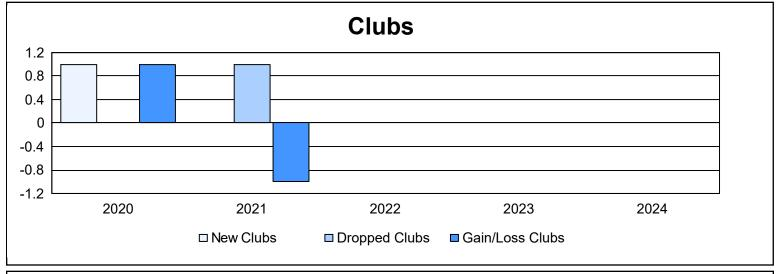
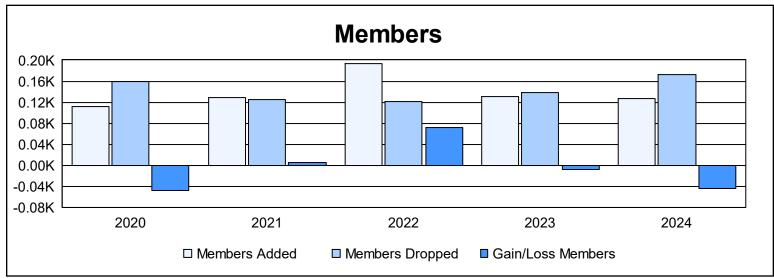
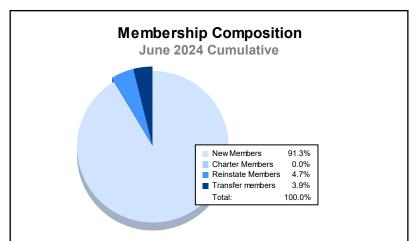
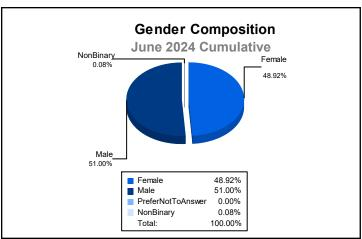
District 44 H As of June 2024 Cumulative

Year	New Clubs	Dropped Clubs	Gain/ Loss Clubs	New Members	Charter Members	Reinstate Members	Transfer Members	Total Member Added	Total Members Dropped	Gain/ Loss Members
2019-2020	1	0	1	72	24	12	3	111	159	-48
2020-2021	0	1	-1	113	4	5	7	129	124	5
2021-2022	0	0	0	190	1	2	1	194	122	72
2022-2023	0	0	0	117	2	6	5	130	139	-9
2023-2024	0	0	0	116	0	6	5	127	172	-45
Average	0	0	0	122	6	6	4	138	143	-5









MBR0065 Page 2 of 2 12/10/2024 8:18:53AM