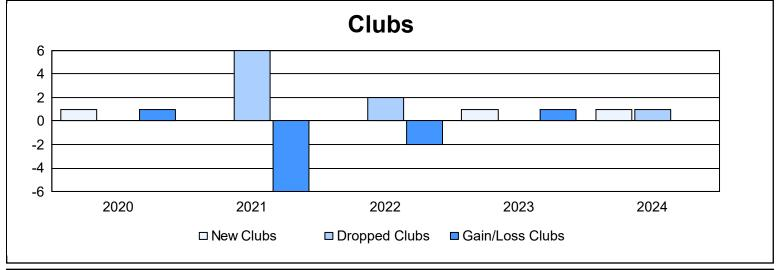
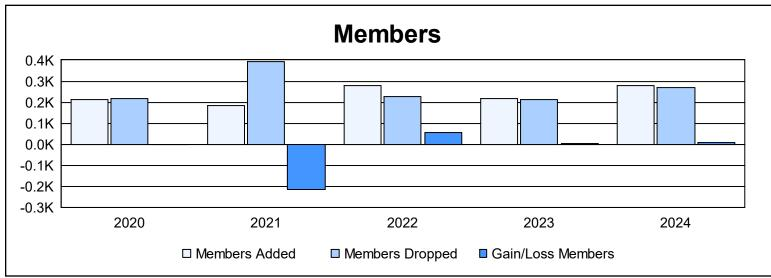
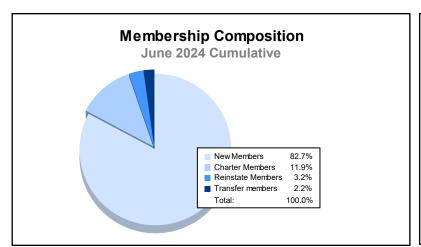
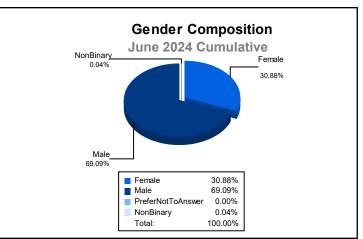
District 5M 8 As of June 2024 Cumulative

Year	New Clubs	Dropped Clubs	Gain/ Loss Clubs	New Members	Charter Members	Reinstate Members	Transfer Members	Total Member Added	Total Members Dropped	Gain/ Loss Members
2019-2020	1	0	1	184	21	3	6	214	217	-3
2020-2021	0	6	-6	164	3	8	7	182	395	-213
2021-2022	0	2	-2	260	4	10	6	280	226	54
2022-2023	1	0	1	173	30	6	8	217	214	3
2023-2024	1	1	0	229	33	9	6	277	269	8
Average	1	2	-1	202	18	7	7	234	264	-30









MBR0065 Page 2 of 2 12/10/2024 8:19:22AM