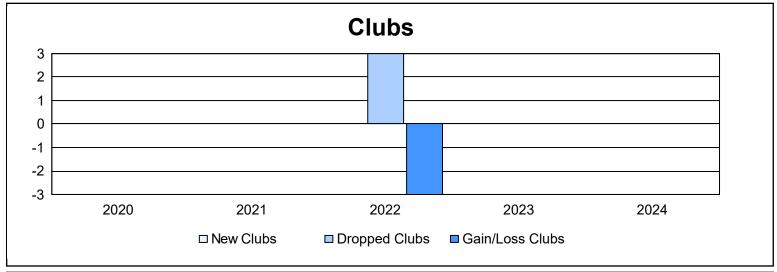
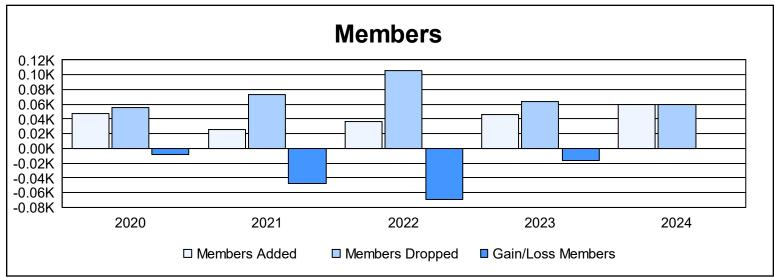
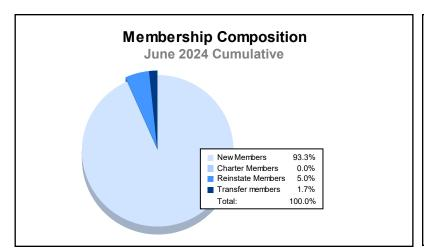
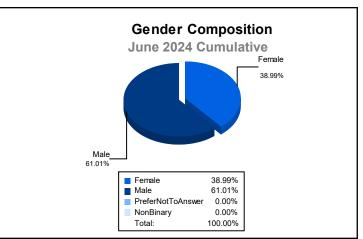
District 6 SE As of June 2024 Cumulative

Year	New Clubs	Dropped Clubs	Gain/ Loss Clubs	New Members	Charter Members	Reinstate Members	Transfer Members	Total Member Added	Total Members Dropped	Gain/ Loss Members
2019-2020	0	0	0	37	0	9	1	47	55	-8
2020-2021	0	0	0	17	0	4	4	25	73	-48
2021-2022	0	3	-3	35	0	0	2	37	106	-69
2022-2023	0	0	0	41	0	2	3	46	63	-17
2023-2024	0	0	0	56	0	3	1	60	60	0
Average	0	1	-1	37	0	4	2	43	71	-28









MBR0065 Page 2 of 2 12/10/2024 8:19:18AM