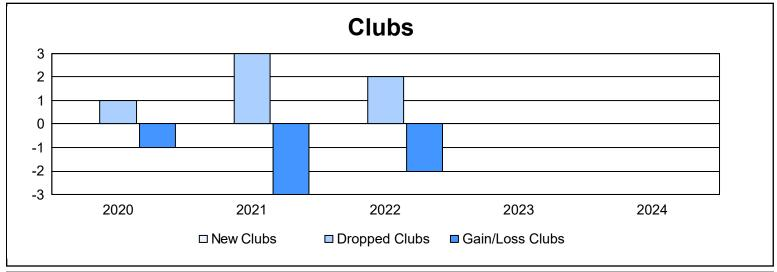
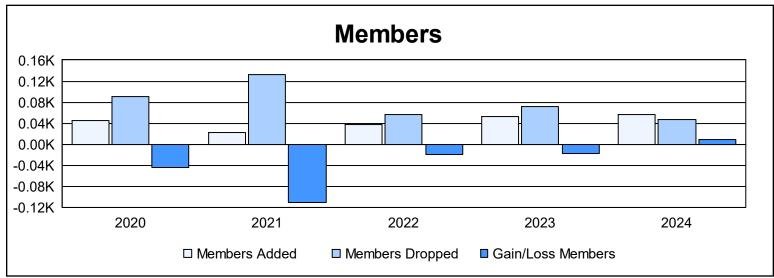
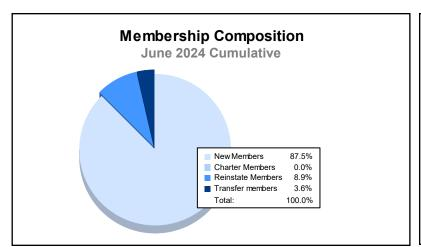
District 8 I

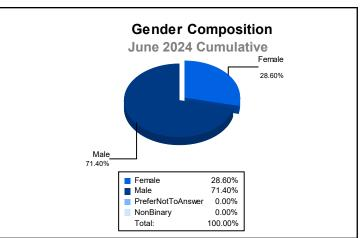
As of June 2024 Cumulative

Year	New Clubs	Dropped Clubs	Gain/ Loss Clubs	New Members	Charter Members	Reinstate Members	Transfer Members	Total Member Added	Total Members Dropped	Gain/ Loss Members
2019-2020	0	1	-1	28	4	10	3	45	90	-45
2020-2021	0	3	-3	22	0	0	0	22	132	-110
2021-2022	0	2	-2	25	2	10	0	37	56	-19
2022-2023	0	0	0	47	0	5	1	53	71	-18
2023-2024	0	0	0	49	0	5	2	56	47	9
Average	0	1	-1	34	1	6	1	43	79	-37









MBR0065 Page 2 of 2 12/10/2024 8:19:12AM