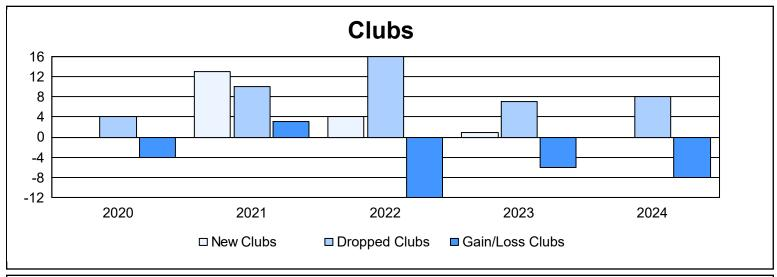
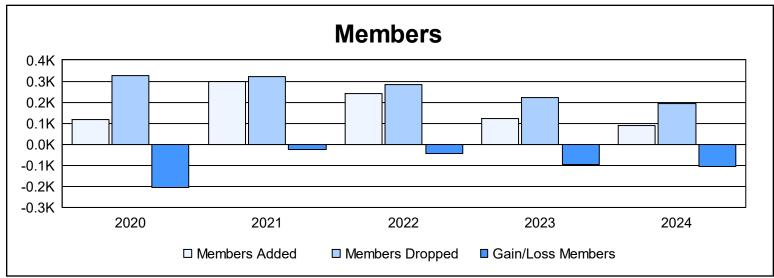
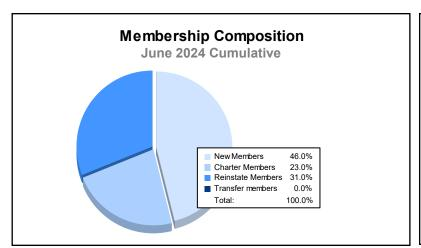
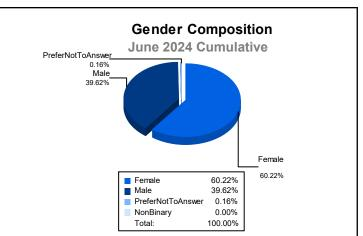
District B 8 As of June 2024 Cumulative

Year	New Clubs	Dropped Clubs	Gain/ Loss Clubs	New Members	Charter Members	Reinstate Members	Transfer Members	Total Member Added	Total Members Dropped	Gain/ Loss Members
2019-2020	0	4	-4	65	20	28	6	119	327	-208
2020-2021	13	10	3	122	148	25	3	298	323	-25
2021-2022	4	16	-12	109	114	17	0	240	284	-44
2022-2023	1	7	-6	51	44	28	0	123	220	-97
2023-2024	0	8	-8	40	20	27	0	87	194	-107
Average	4	9	-5	77	69	25	2	173	270	-96









MBR0065 Page 2 of 2 12/10/2024 8:21:21AM