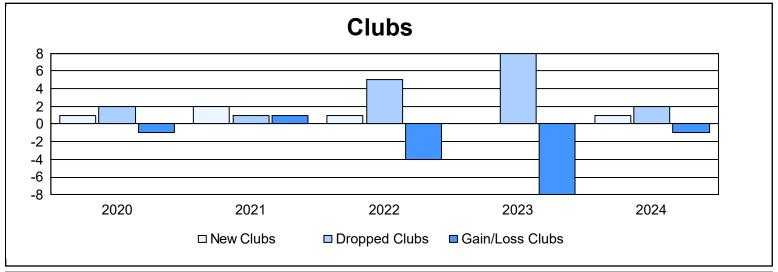
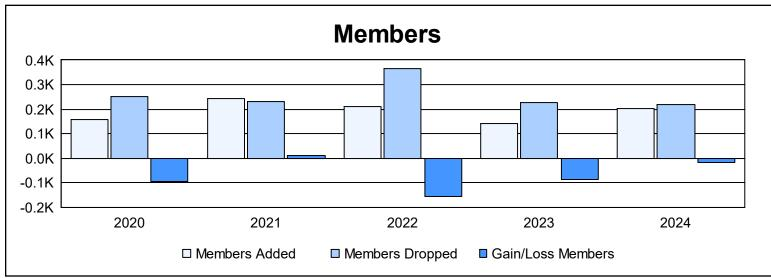
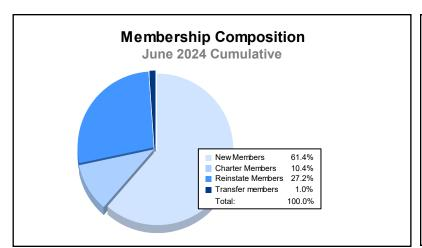
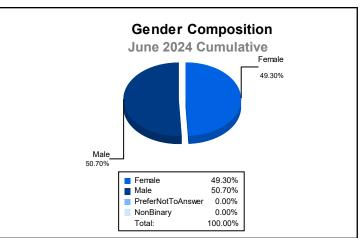
District LC 12 As of June 2024 Cumulative

Year	New Clubs	Dropped Clubs	Gain/ Loss Clubs	New Members	Charter Members	Reinstate Members	Transfer Members	Total Member Added	Total Members Dropped	Gain/ Loss Members
2019-2020	1	2	-1	86	35	35	1	157	251	-94
2020-2021	2	1	1	165	50	22	6	243	231	12
2021-2022	1	5	-4	121	24	58	6	209	366	-157
2022-2023	0	8	-8	101	8	20	11	140	228	-88
2023-2024	1	2	-1	124	21	55	2	202	220	-18
Average	1	4	-3	119	28	38	5	190	259	-69









MBR0065 Page 2 of 2 12/10/2024 8:20:50AM