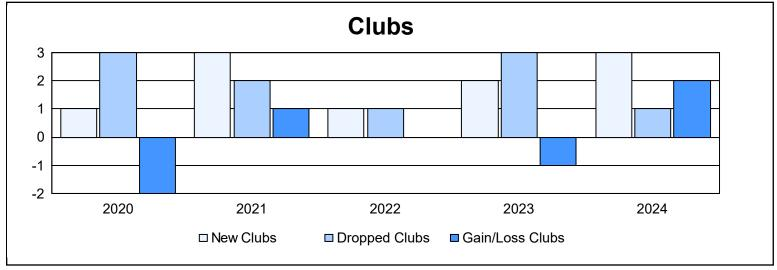
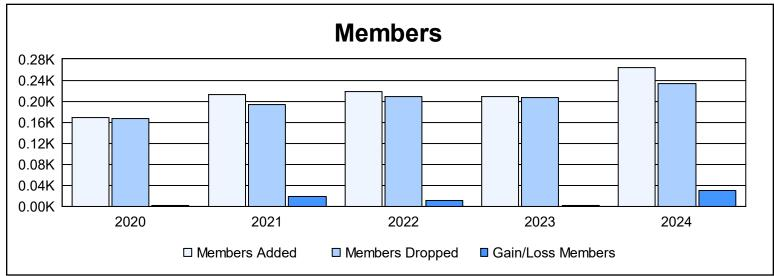
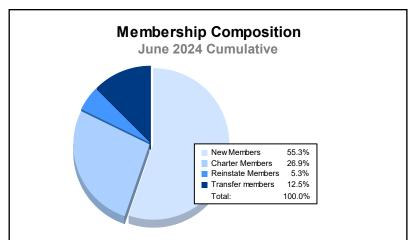
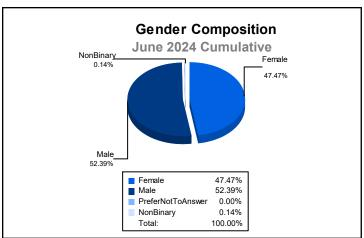
District LC 3 As of June 2024 Cumulative

Year	New Clubs	Dropped Clubs	Gain/ Loss Clubs	New Members	Charter Members	Reinstate Members	Transfer Members	Total Member Added	Total Members Dropped	Gain/ Loss Members
2019-2020	1	3	-2	136	24	4	4	168	166	2
2020-2021	3	2	1	113	93	3	3	212	193	19
2021-2022	1	1	0	185	26	4	4	219	208	11
2022-2023	2	3	-1	119	67	16	6	208	206	2
2023-2024	3	1	2	146	71	14	33	264	234	30
Average	2	2	0	140	56	8	10	214	201	13









MBR0065 Page 2 of 2 12/10/2024 8:19:22AM