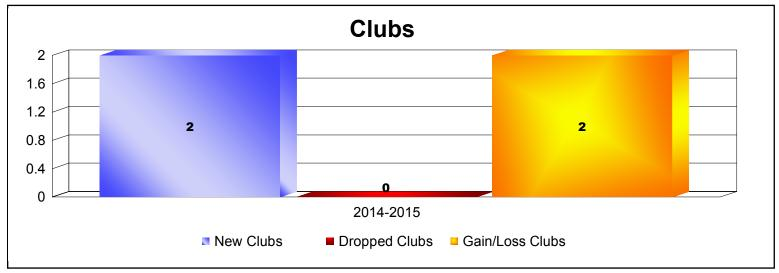
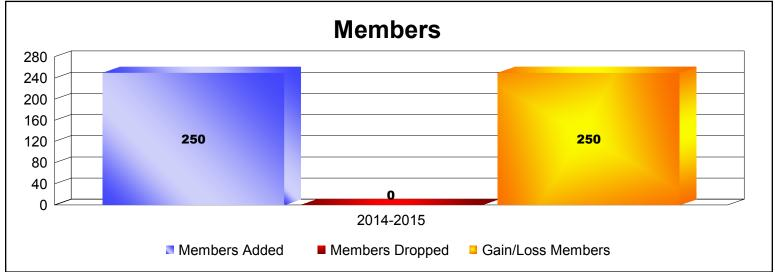
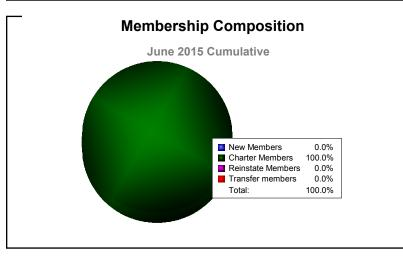
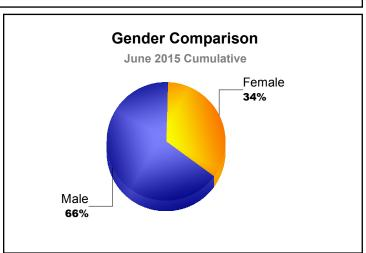
CHINA As of June 2015 Cumulative

Year	New Clubs	Dropped Clubs	Gain/ Loss Clubs	New Members	Charter Members	Reinstate Members	Transfer Members	Total Member Added	Total Members Dropped	Gain/ Loss Members
2014-2015	2	0	2	0	250	0	0	250	0	250
Average	2	0	2	0	250	0	0	250	0	250





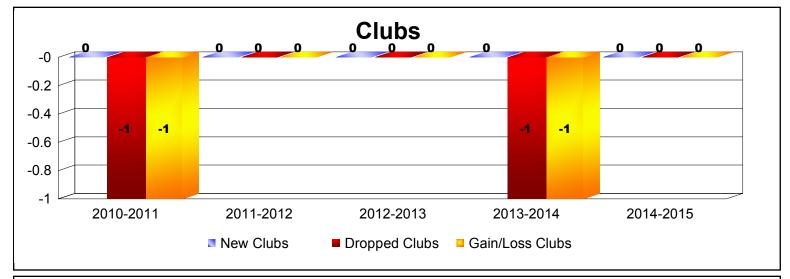


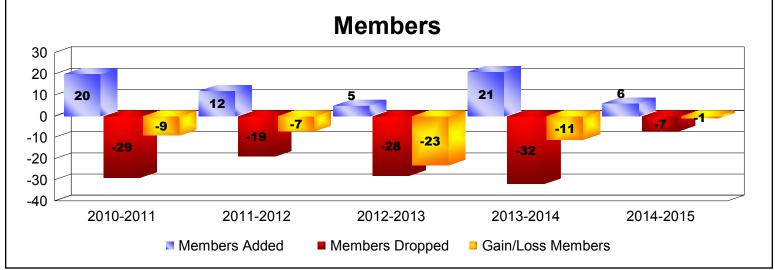


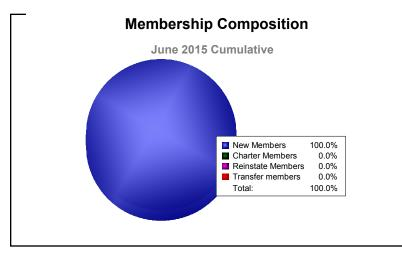
MBR0065 Page 1 of 37 7/22/2015 12:32:23PM

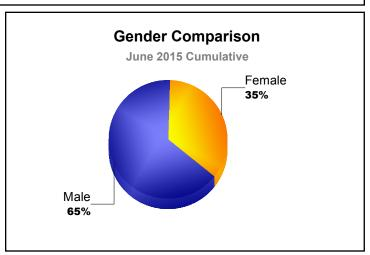
MALTA As of June 2015 Cumulative

Year	New Clubs	Dropped Clubs	Gain/ Loss Clubs	New Members	Charter Members	Reinstate Members	Transfer Members	Total Member Added	Total Members Dropped	Gain/ Loss Members
2010-2011	0	-1	-1	20	0	0	0	20	-29	-9
2011-2012	0	0	0	11	0	0	1	12	-19	-7
2012-2013	0	0	0	4	0	0	1	5	-28	-23
2013-2014	0	-1	-1	8	0	0	13	21	-32	-11
2014-2015	0	0	0	6	0	0	0	6	-7	-1
Average	0	0	0	10	0	0	3	13	-23	-10



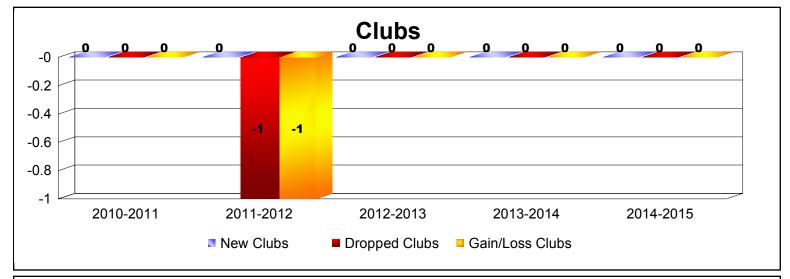


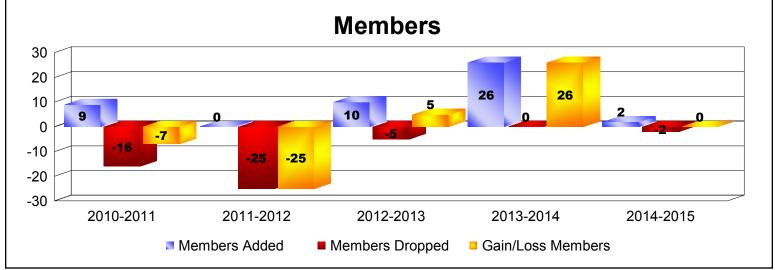


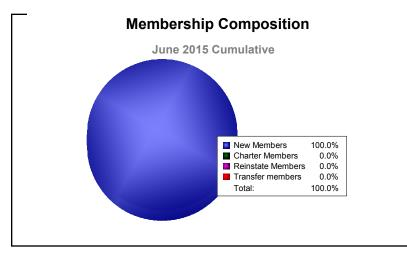


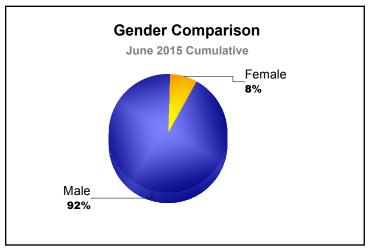
BAHRAIN As of June 2015 Cumulative

Year	New Clubs	Dropped Clubs	Gain/ Loss Clubs	New Members	Charter Members	Reinstate Members	Transfer Members	Total Member Added	Total Members Dropped	Gain/ Loss Members
2010-2011	0	0	0	8	0	1	0	9	-16	-7
2011-2012	0	-1	-1	0	0	0	0	0	-25	-25
2012-2013	0	0	0	10	0	0	0	10	-5	5
2013-2014	0	0	0	26	0	0	0	26	0	26
2014-2015	0	0	0	2	0	0	0	2	-2	0
Average	0	0	0	9	0	0	0	9	-10	0

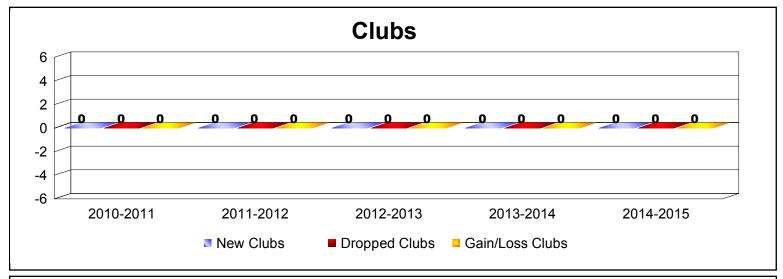


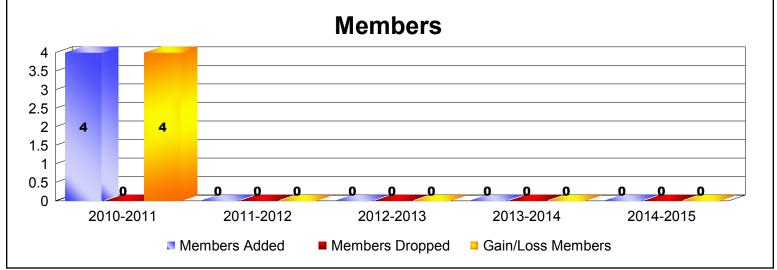


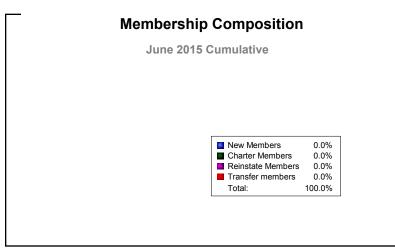


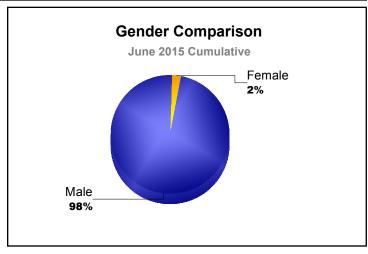


Year	New Clubs	Dropped Clubs	Gain/ Loss Clubs	New Members	Charter Members	Reinstate Members	Transfer Members	Total Member Added	Total Members Dropped	Gain/ Loss Members
2010-2011	0	0	0	4	0	0	0	4	0	4
2011-2012	0	0	0	0	0	0	0	0	0	0
2012-2013	0	0	0	0	0	0	0	0	0	0
2013-2014	0	0	0	0	0	0	0	0	0	0
2014-2015	0	0	0	0	0	0	0	0	0	0
Average	0	0	0	1	0	0	0	1	0	1



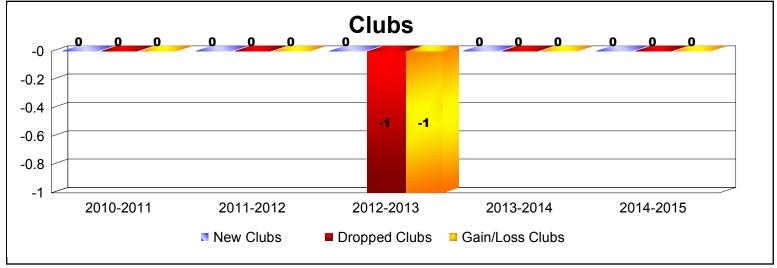


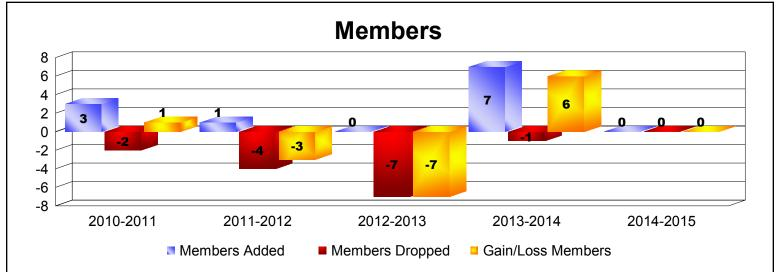


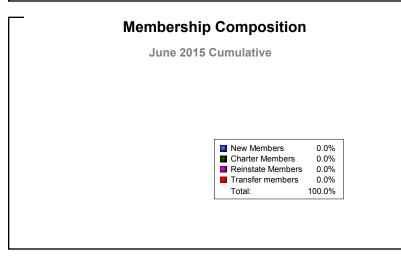


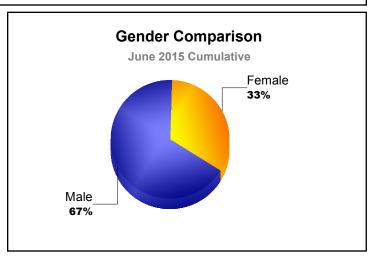
VANUATU As of June 2015 Cumulative

Year	New Clubs	Dropped Clubs	Gain/ Loss Clubs	New Members	Charter Members	Reinstate Members	Transfer Members	Total Member Added	Total Members Dropped	Gain/ Loss Members
2010-2011	0	0	0	2	0	0	1	3	-2	1
2011-2012	0	0	0	1	0	0	0	1	-4	-3
2012-2013	0	-1	-1	0	0	0	0	0	-7	-7
2013-2014	0	0	0	0	0	7	0	7	-1	6
2014-2015	0	0	0	0	0	0	0	0	0	0
Average	0	0	0	1	0	1	0	2	-3	-1



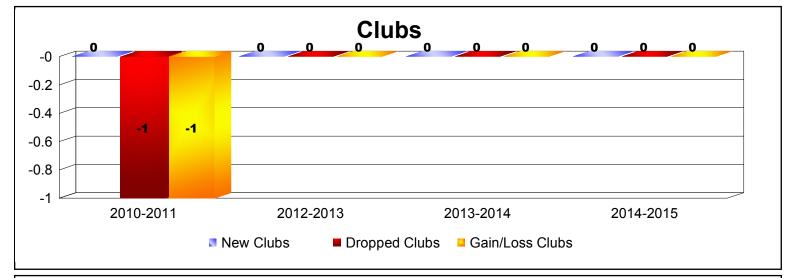


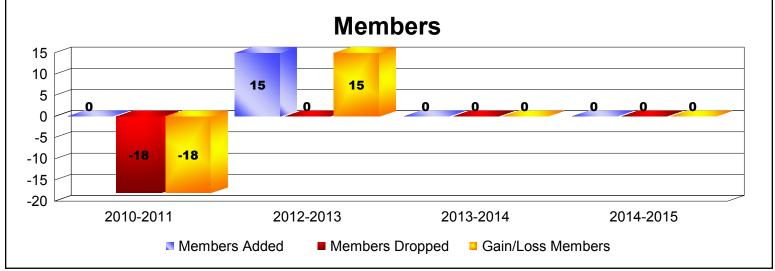


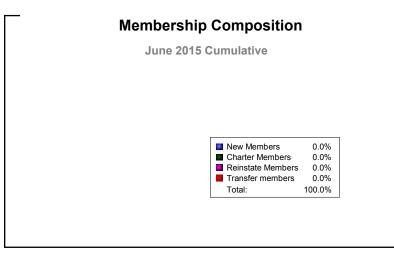


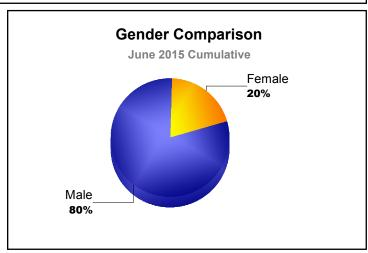
TIMOR LESTE As of June 2015 Cumulative

Year	New Clubs	Dropped Clubs	Gain/ Loss Clubs	New Members	Charter Members	Reinstate Members	Transfer Members	Total Member Added	Total Members Dropped	Gain/ Loss Members
2010-2011	0	-1	-1	0	0	0	0	0	-18	-18
2012-2013	0	0	0	15	0	0	0	15	0	15
2013-2014	0	0	0	0	0	0	0	0	0	0
2014-2015	0	0	0	0	0	0	0	0	0	0
Average	0	0	0	4	0	0	0	4	-5	-1

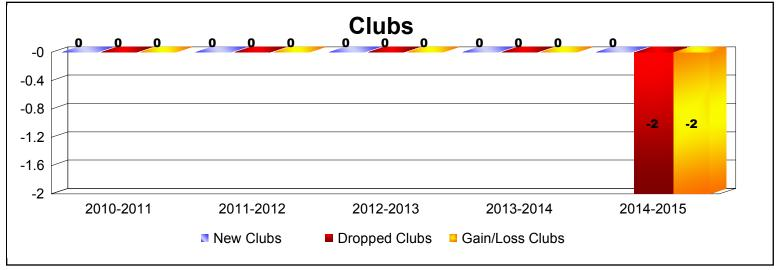


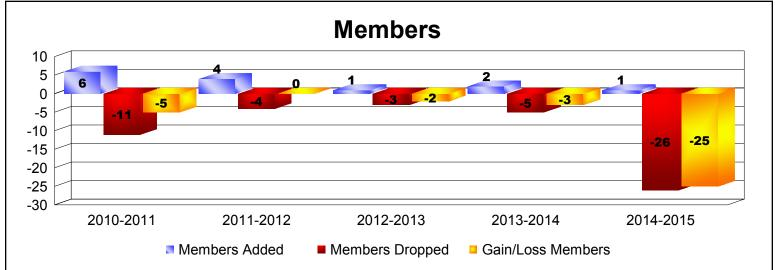


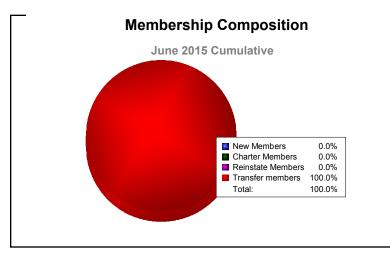


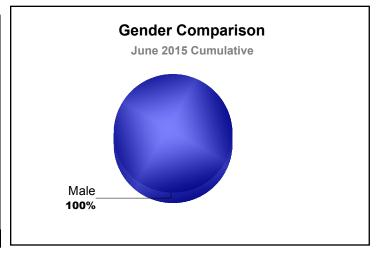


Year	New Clubs	Dropped Clubs	Gain/ Loss Clubs	New Members	Charter Members	Reinstate Members	Transfer Members	Total Member Added	Total Members Dropped	Gain/ Loss Members
2010-2011	0	0	0	6	0	0	0	6	-11	-5
2011-2012	0	0	0	4	0	0	0	4	-4	0
2012-2013	0	0	0	1	0	0	0	1	-3	-2
2013-2014	0	0	0	2	0	0	0	2	-5	-3
2014-2015	0	-2	-2	0	0	0	1	1	-26	-25
Average	0	0	0	3	0	0	0	3	-10	-7

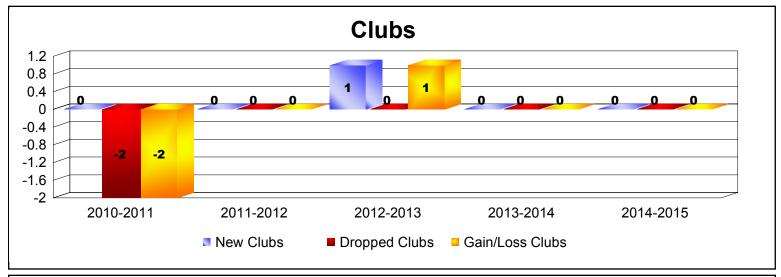


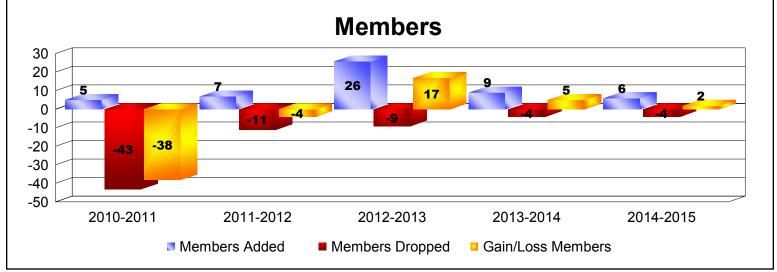


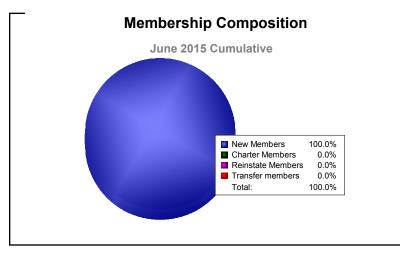


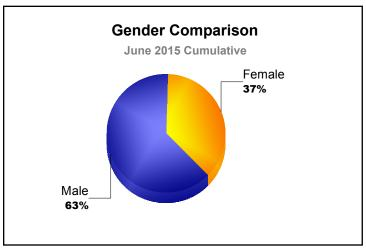


Year	New Clubs	Dropped Clubs	Gain/ Loss Clubs	New Members	Charter Members	Reinstate Members	Transfer Members	Total Member Added	Total Members Dropped	Gain/ Loss Members
2010-2011	0	-2	-2	5	0	0	0	5	-43	-38
2011-2012	0	0	0	7	0	0	0	7	-11	-4
2012-2013	1	0	1	4	22	0	0	26	-9	17
2013-2014	0	0	0	9	0	0	0	9	-4	5
2014-2015	0	0	0	6	0	0	0	6	-4	2
Average	0	0	0	6	4	0	0	11	-14	-4







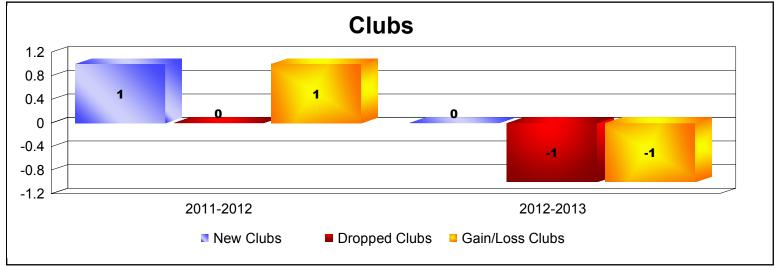


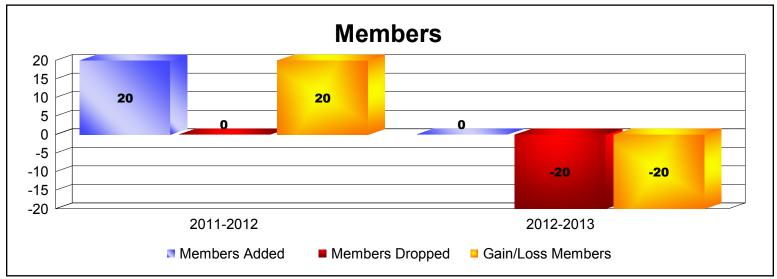
MBR0065 Page 8 of 37 7/22/2015 12:32:23PM

REP OF TAJIKISTAN

As of June 2015 Cumulative

Year	New Clubs	Dropped Clubs	Gain/ Loss Clubs	New Members	Charter Members	Reinstate Members	Transfer Members	Total Member Added	Total Members Dropped	Gain/ Loss Members
2011-2012	1	0	1	0	20	0	0	20	0	20
2012-2013	0	-1	-1	0	0	0	0	0	-20	-20
Average	1	-1	0	0	10	0	0	10	-10	0





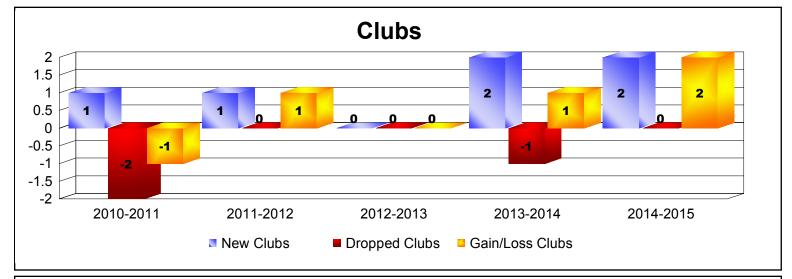


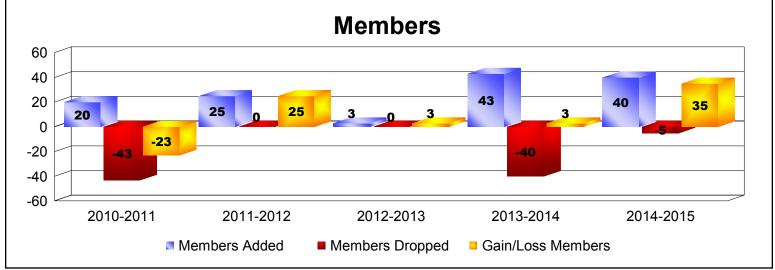


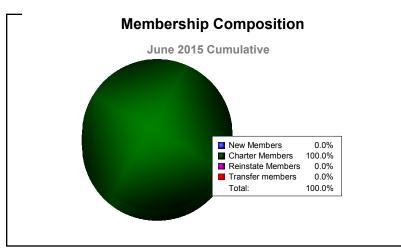
MBR0065 Page 9 of 37 7/22/2015 12:32:23PM

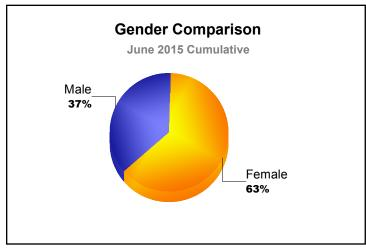
REP OF GEORGIA As of June 2015 Cumulative

Year	New Clubs	Dropped Clubs	Gain/ Loss Clubs	New Members	Charter Members	Reinstate Members	Transfer Members	Total Member Added	Total Members Dropped	Gain/ Loss Members
2010-2011	1	-2	-1	0	20	0	0	20	-43	-23
2011-2012	1	0	1	2	23	0	0	25	0	25
2012-2013	0	0	0	3	0	0	0	3	0	3
2013-2014	2	-1	1	1	42	0	0	43	-40	3
2014-2015	2	0	2	0	40	0	0	40	-5	35
Average	1	-1	1	1	25	0	0	26	-18	9



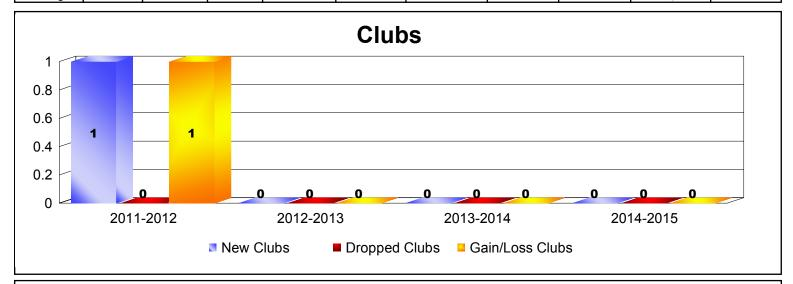


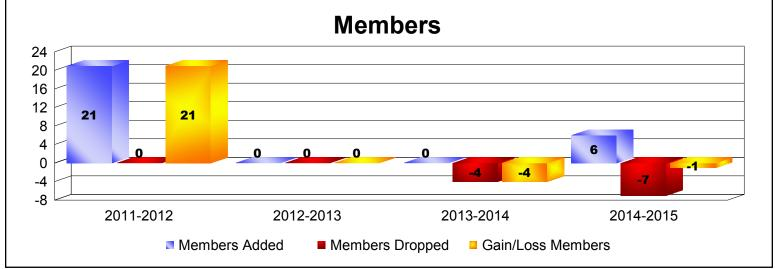


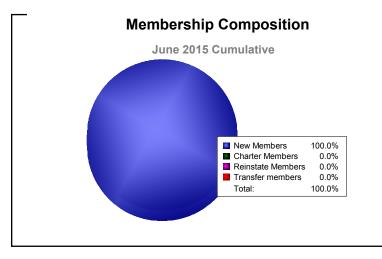


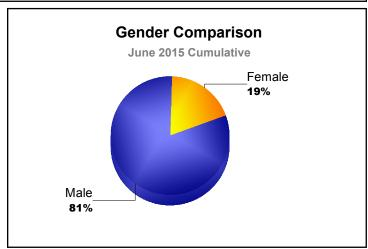
MBR0065 Page 10 of 37 7/22/2015 12:32:23PM

Year	New Clubs	Dropped Clubs	Gain/ Loss Clubs	New Members	Charter Members	Reinstate Members	Transfer Members	Total Member Added	Total Members Dropped	Gain/ Loss Members
2011-2012	1	0	1	0	21	0	0	21	0	21
2012-2013	0	0	0	0	0	0	0	0	0	0
2013-2014	0	0	0	0	0	0	0	0	-4	-4
2014-2015	0	0	0	6	0	0	0	6	-7	-1
Average	0	0	0	2	5	0	0	7	-3	4





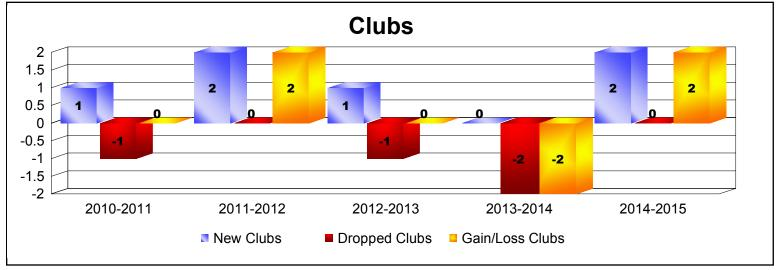


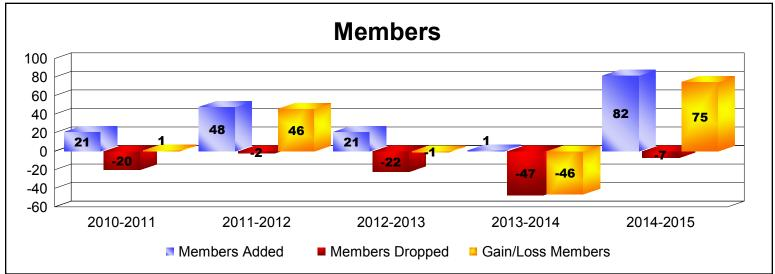


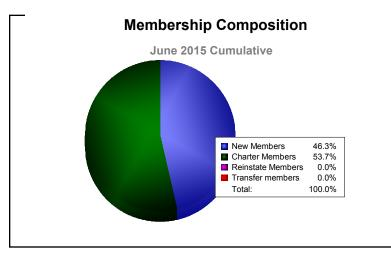
MBR0065 Page 11 of 37 7/22/2015 12:32:23PM

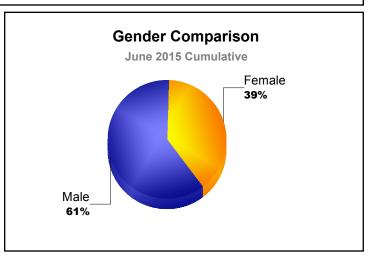
ALBANIA As of June 2015 Cumulative

Year	New Clubs	Dropped Clubs	Gain/ Loss Clubs	New Members	Charter Members	Reinstate Members	Transfer Members	Total Member Added	Total Members Dropped	Gain/ Loss Members
2010-2011	1	-1	0	0	21	0	0	21	-20	1
2011-2012	2	0	2	0	48	0	0	48	-2	46
2012-2013	1	-1	0	0	21	0	0	21	-22	-1
2013-2014	0	-2	-2	1	0	0	0	1	-47	-46
2014-2015	2	0	2	38	44	0	0	82	-7	75
Average	1	-1	0	8	27	0	0	35	-20	15



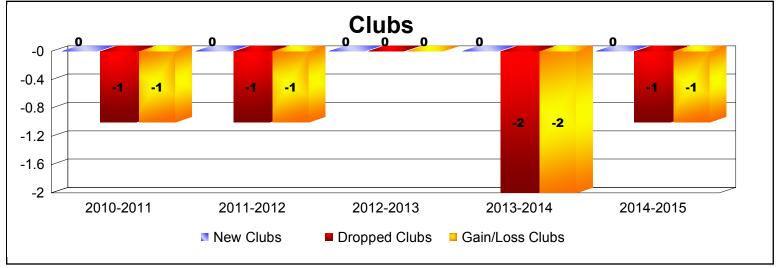


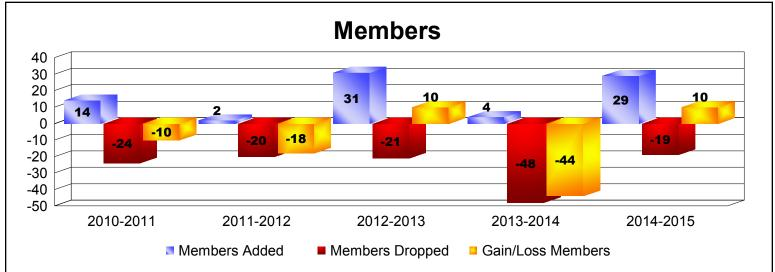


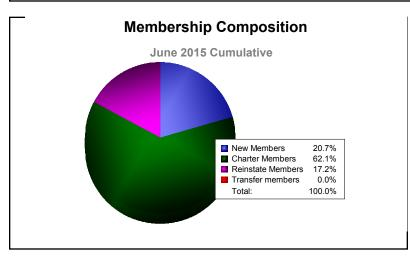


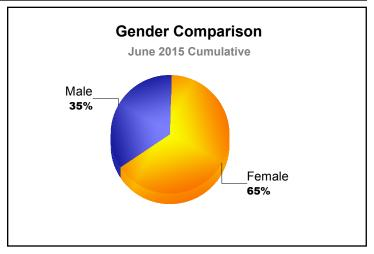
BELARUS REP. As of June 2015 Cumulative

Year	New Clubs	Dropped Clubs	Gain/ Loss Clubs	New Members	Charter Members	Reinstate Members	Transfer Members	Total Member Added	Total Members Dropped	Gain/ Loss Members
2010-2011	0	-1	-1	8	0	0	6	14	-24	-10
2011-2012	0	-1	-1	0	0	2	0	2	-20	-18
2012-2013	0	0	0	10	0	21	0	31	-21	10
2013-2014	0	-2	-2	4	0	0	0	4	-48	-44
2014-2015	0	-1	-1	6	18	5	0	29	-19	10
Average	0	-1	-1	6	4	6	1	16	-26	-10



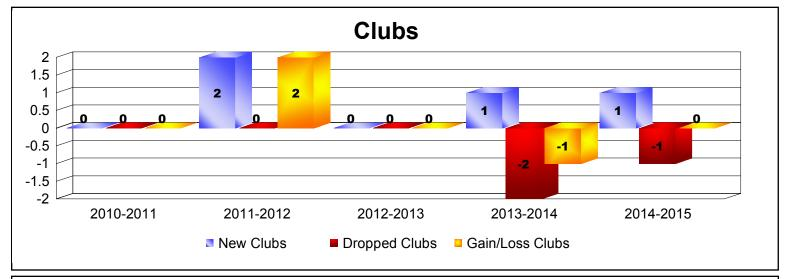


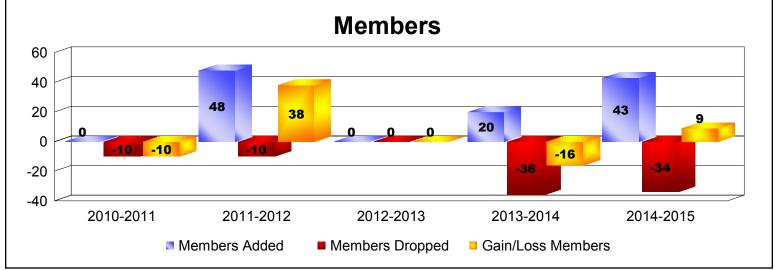


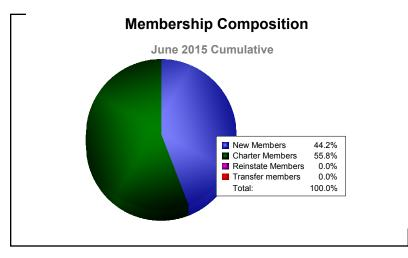


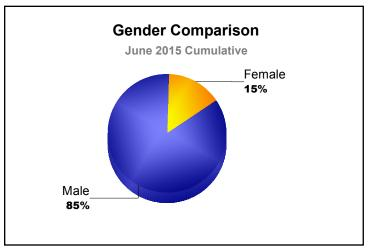
MBR0065 Page 13 of 37 7/22/2015 12:32:23PM

Year	New Clubs	Dropped Clubs	Gain/ Loss Clubs	New Members	Charter Members	Reinstate Members	Transfer Members	Total Member Added	Total Members Dropped	Gain/ Loss Members
2010-2011	0	0	0	0	0	0	0	0	-10	-10
2011-2012	2	0	2	3	39	0	6	48	-10	38
2012-2013	0	0	0	0	0	0	0	0	0	0
2013-2014	1	-2	-1	0	20	0	0	20	-36	-16
2014-2015	1	-1	0	19	24	0	0	43	-34	9
Average	1	-1	0	4	17	0	1	22	-18	4





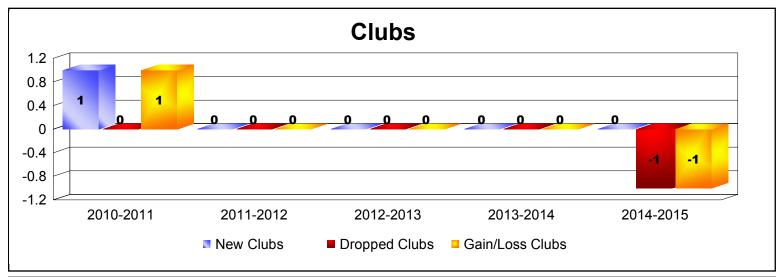


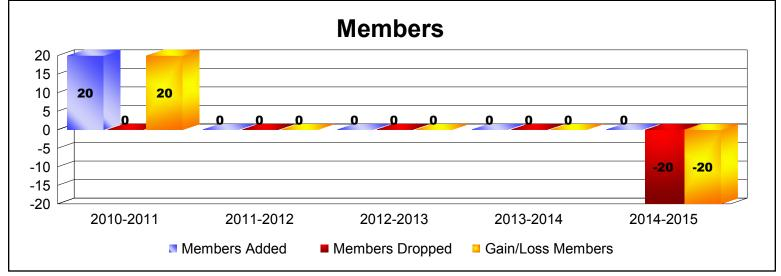


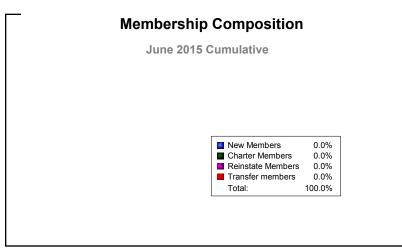
MBR0065 Page 14 of 37 7/22/2015 12:32:23PM



Year	New Clubs	Dropped Clubs	Gain/ Loss Clubs	New Members	Charter Members	Reinstate Members	Transfer Members	Total Member Added	Total Members Dropped	Gain/ Loss Members
2010-2011	1	0	1	0	20	0	0	20	0	20
2011-2012	0	0	0	0	0	0	0	0	0	0
2012-2013	0	0	0	0	0	0	0	0	0	0
2013-2014	0	0	0	0	0	0	0	0	0	0
2014-2015	0	-1	-1	0	0	0	0	0	-20	-20
Average	0	0	0	0	4	0	0	4	-4	0



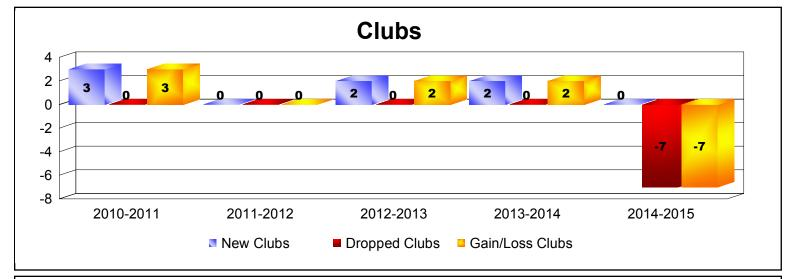


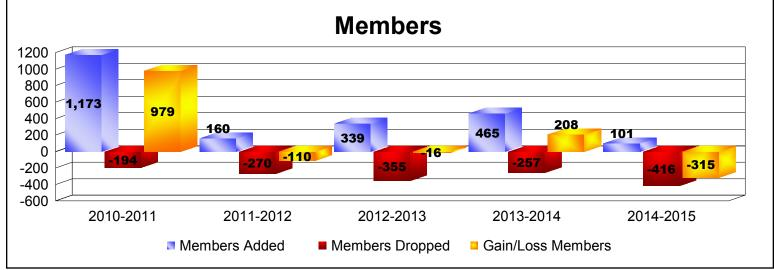


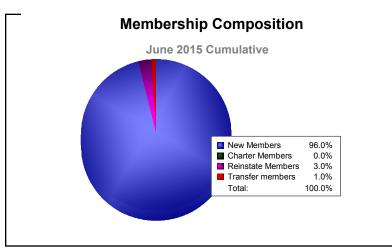


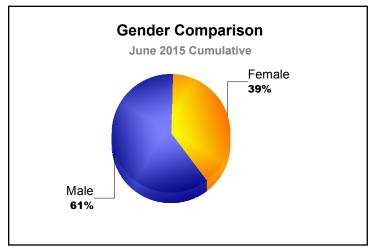
PHILIPPINES As of June 2015 Cumulative

Year	New Clubs	Dropped Clubs	Gain/ Loss Clubs	New Members	Charter Members	Reinstate Members	Transfer Members	Total Member Added	Total Members Dropped	Gain/ Loss Members
2010-2011	3	0	3	1089	60	14	10	1173	-194	979
2011-2012	0	0	0	66	0	91	3	160	-270	-110
2012-2013	2	0	2	248	44	43	4	339	-355	-16
2013-2014	2	0	2	186	77	197	5	465	-257	208
2014-2015	0	-7	-7	97	0	3	1	101	-416	-315
Average	1	-1	0	337	36	70	5	448	-298	149







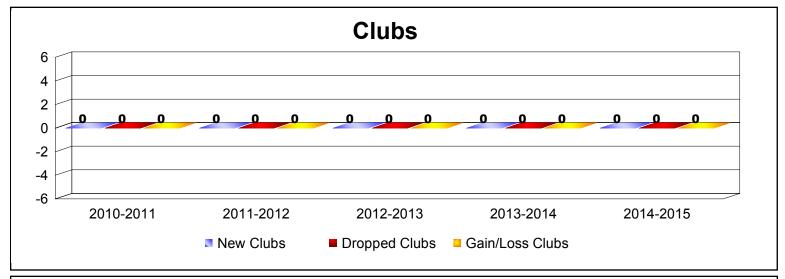


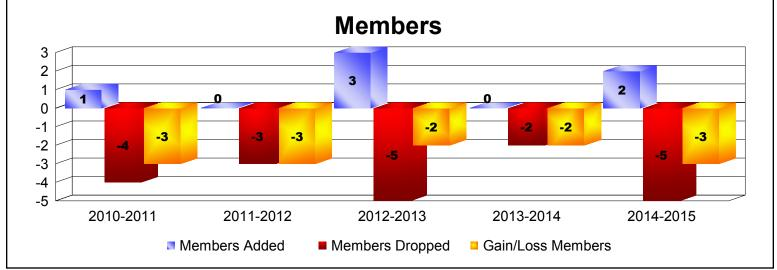
MBR0065 Page 16 of 37 7/22/2015 12:32:23PM

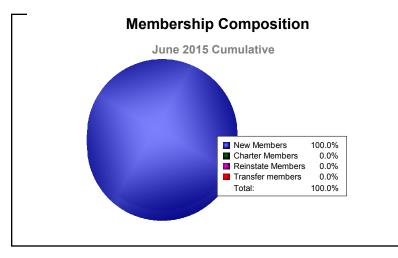
REP OF SAN MARINO

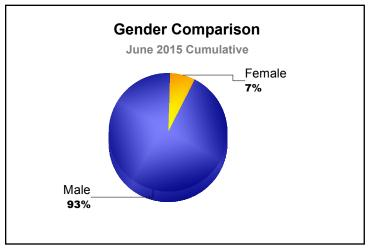
As of June 2015 Cumulative

Year	New Clubs	Dropped Clubs	Gain/ Loss Clubs	New Members	Charter Members	Reinstate Members	Transfer Members	Total Member Added	Total Members Dropped	Gain/ Loss Members
2010-2011	0	0	0	1	0	0	0	1	-4	-3
2011-2012	0	0	0	0	0	0	0	0	-3	-3
2012-2013	0	0	0	2	0	0	1	3	-5	-2
2013-2014	0	0	0	0	0	0	0	0	-2	-2
2014-2015	0	0	0	2	0	0	0	2	-5	-3
Average	0	0	0	1	0	0	0	1	-4	-3





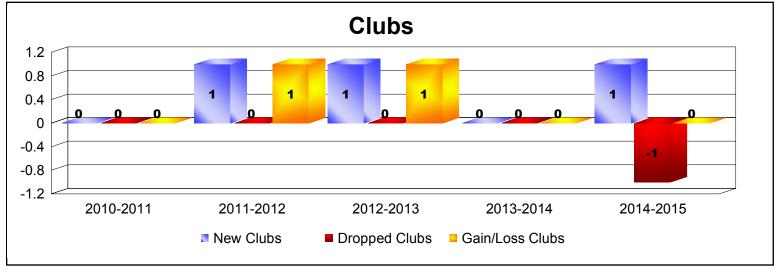


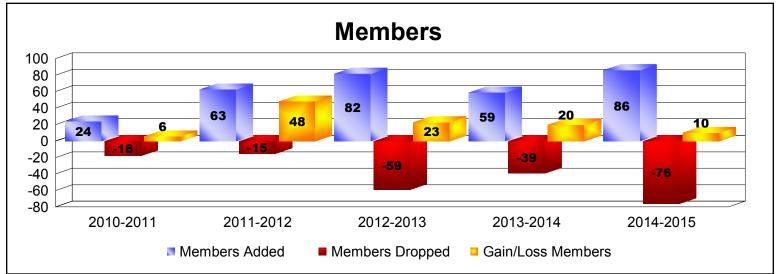


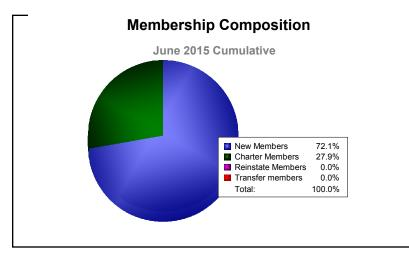
MBR0065 Page 17 of 37 7/22/2015 12:32:23PM

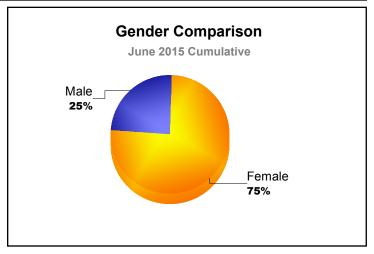
CYPRUS As of June 2015 Cumulative

Year	New Clubs	Dropped Clubs	Gain/ Loss Clubs	New Members	Charter Members	Reinstate Members	Transfer Members	Total Member Added	Total Members Dropped	Gain/ Loss Members
2010-2011	0	0	0	24	0	0	0	24	-18	6
2011-2012	1	0	1	28	32	1	2	63	-15	48
2012-2013	1	0	1	25	35	20	2	82	-59	23
2013-2014	0	0	0	54	0	5	0	59	-39	20
2014-2015	1	-1	0	62	24	0	0	86	-76	10
Average	1	0	0	39	18	5	1	63	-41	21







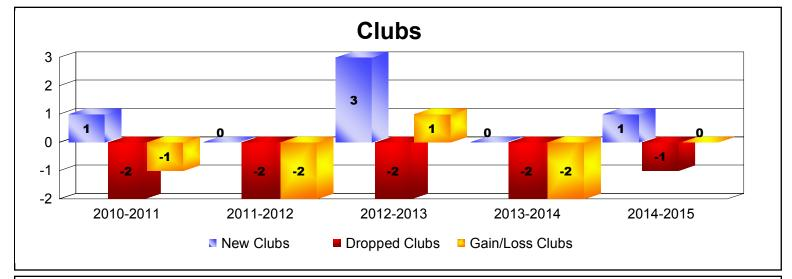


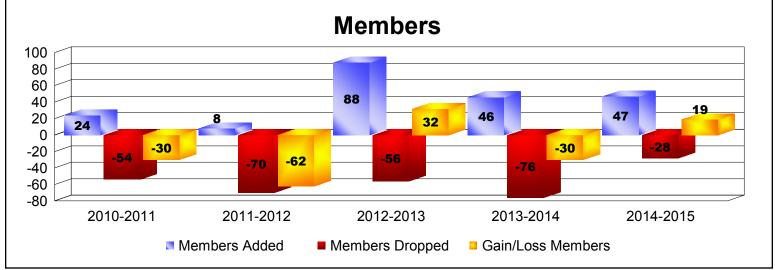
MBR0065 Page 18 of 37 7/22/2015 12:32:23PM

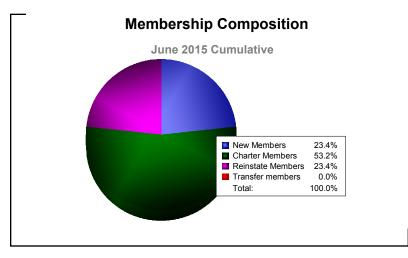
REP OF MOLDOVA

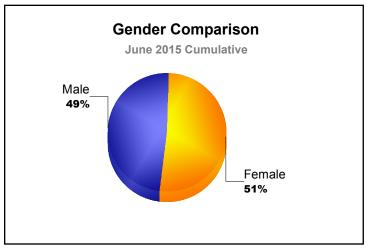
As of June 2015 Cumulative

Year	New Clubs	Dropped Clubs	Gain/ Loss Clubs	New Members	Charter Members	Reinstate Members	Transfer Members	Total Member Added	Total Members Dropped	Gain/ Loss Members
2010-2011	1	-2	-1	4	20	0	0	24	-54	-30
2011-2012	0	-2	-2	8	0	0	0	8	-70	-62
2012-2013	3	-2	1	13	65	9	1	88	-56	32
2013-2014	0	-2	-2	18	6	22	0	46	-76	-30
2014-2015	1	-1	0	11	25	11	0	47	-28	19
Average	1	-2	-1	11	23	8	0	43	-57	-14







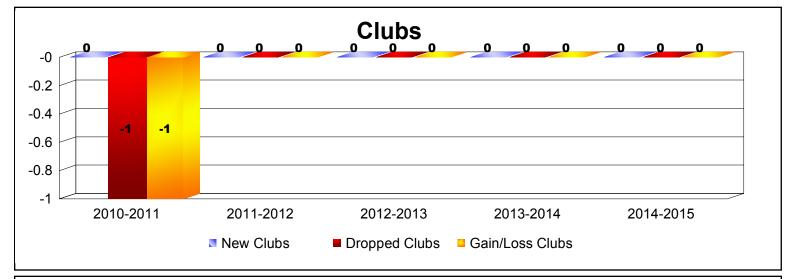


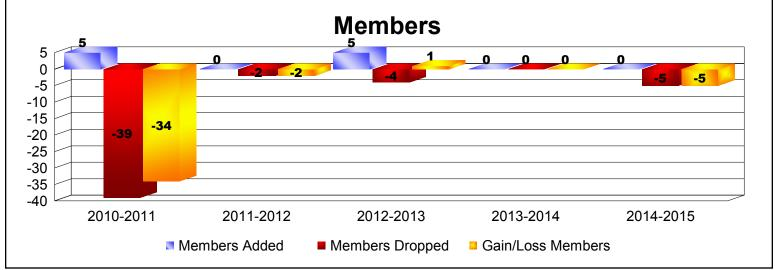
MBR0065 Page 19 of 37 7/22/2015 12:32:23PM

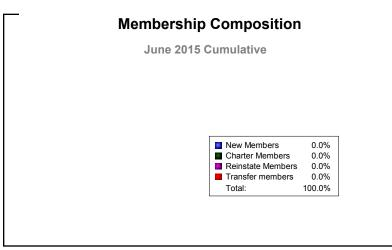
PRIN OF MONACO

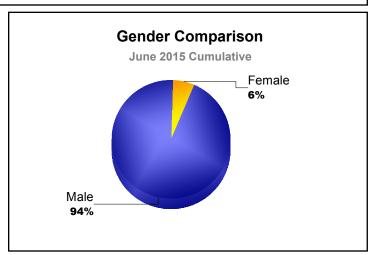
As of June 2015 Cumulative

Year	New Clubs	Dropped Clubs	Gain/ Loss Clubs	New Members	Charter Members	Reinstate Members	Transfer Members	Total Member Added	Total Members Dropped	Gain/ Loss Members
2010-2011	0	-1	-1	5	0	0	0	5	-39	-34
2011-2012	0	0	0	0	0	0	0	0	-2	-2
2012-2013	0	0	0	5	0	0	0	5	-4	1
2013-2014	0	0	0	0	0	0	0	0	0	0
2014-2015	0	0	0	0	0	0	0	0	-5	-5
Average	0	0	0	2	0	0	0	2	-10	-8



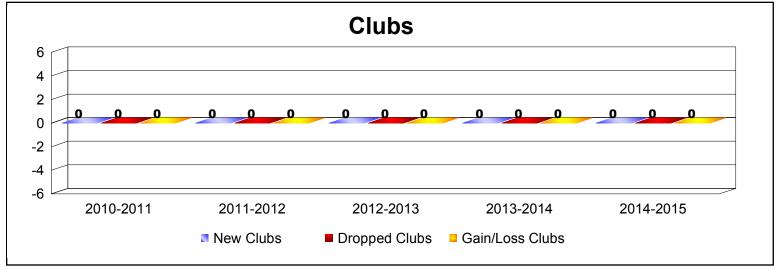


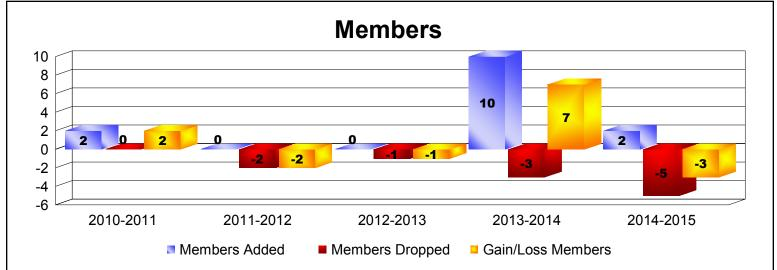


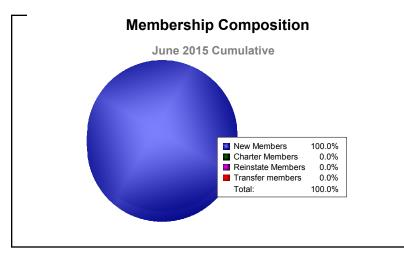


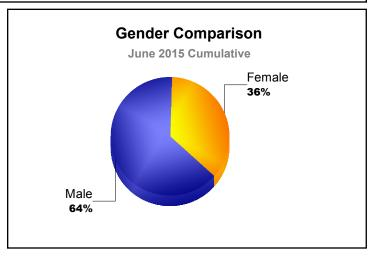
GIBRALTAR As of June 2015 Cumulative

Year	New Clubs	Dropped Clubs	Gain/ Loss Clubs	New Members	Charter Members	Reinstate Members	Transfer Members	Total Member Added	Total Members Dropped	Gain/ Loss Members
2010-2011	0	0	0	2	0	0	0	2	0	2
2011-2012	0	0	0	0	0	0	0	0	-2	-2
2012-2013	0	0	0	0	0	0	0	0	-1	-1
2013-2014	0	0	0	10	0	0	0	10	-3	7
2014-2015	0	0	0	2	0	0	0	2	-5	-3
Average	0	0	0	3	0	0	0	3	-2	1



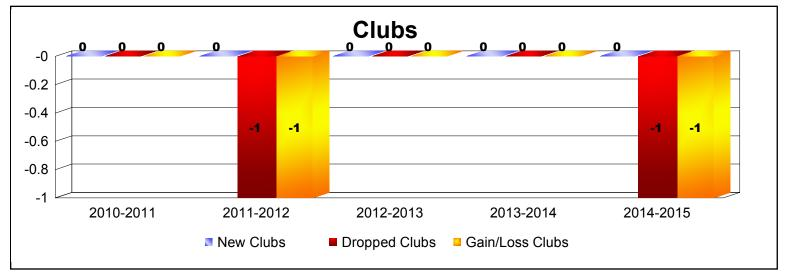


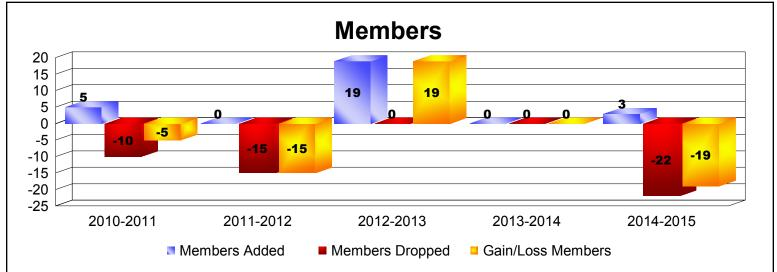


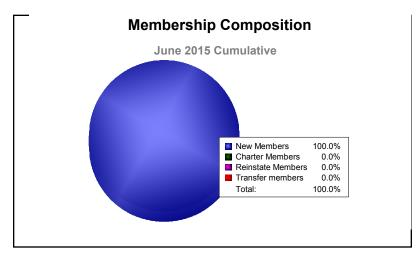


CITY OF BETHLEHEM As of June 2015 Cumulative

Year	New Clubs	Dropped Clubs	Gain/ Loss Clubs	New Members	Charter Members	Reinstate Members	Transfer Members	Total Member Added	Total Members Dropped	Gain/ Loss Members
2010-2011	0	0	0	5	0	0	0	5	-10	-5
2011-2012	0	-1	-1	0	0	0	0	0	-15	-15
2012-2013	0	0	0	18	1	0	0	19	0	19
2013-2014	0	0	0	0	0	0	0	0	0	0
2014-2015	0	-1	-1	3	0	0	0	3	-22	-19
Average	0	0	0	5	0	0	0	5	-9	-4





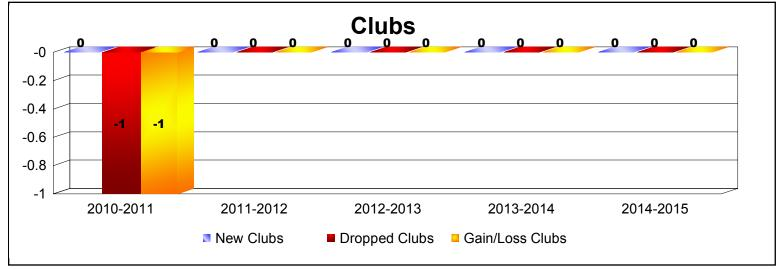


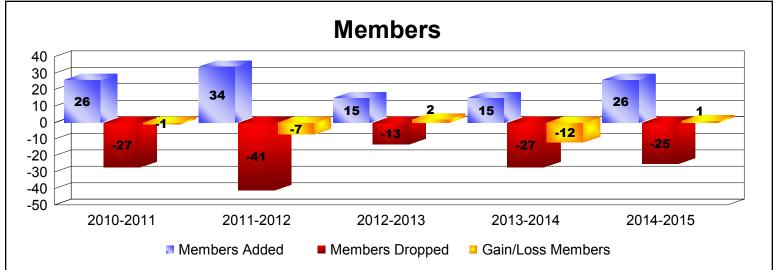


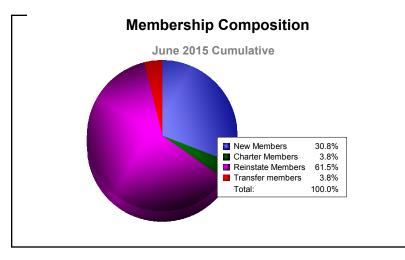
MBR0065 Page 22 of 37 7/22/2015 12:32:23PM

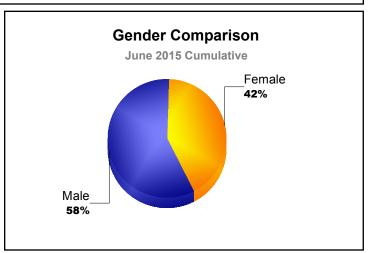
BELIZE C.A. As of June 2015 Cumulative

Year	New Clubs	Dropped Clubs	Gain/ Loss Clubs	New Members	Charter Members	Reinstate Members	Transfer Members	Total Member Added	Total Members Dropped	Gain/ Loss Members
2010-2011	0	-1	-1	25	0	1	0	26	-27	-1
2011-2012	0	0	0	12	0	22	0	34	-41	-7
2012-2013	0	0	0	12	0	3	0	15	-13	2
2013-2014	0	0	0	11	0	2	2	15	-27	-12
2014-2015	0	0	0	8	1	16	1	26	-25	1
Average	0	0	0	14	0	9	1	23	-27	-3





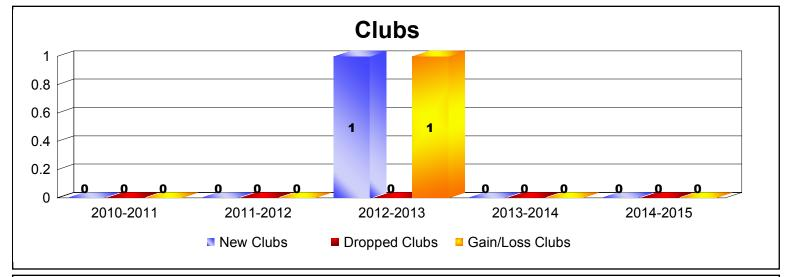


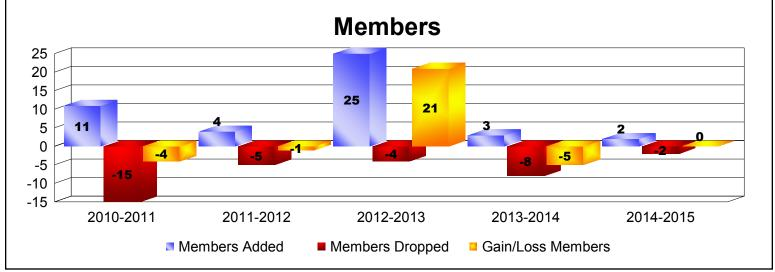


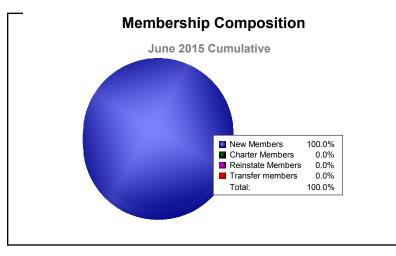
REP OF LATVIA

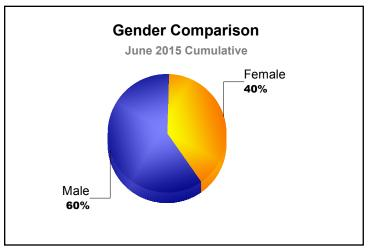
As of June 2015 Cumulative

Year	New Clubs	Dropped Clubs	Gain/ Loss Clubs	New Members	Charter Members	Reinstate Members	Transfer Members	Total Member Added	Total Members Dropped	Gain/ Loss Members
2010-2011	0	0	0	9	0	2	0	11	-15	-4
2011-2012	0	0	0	4	0	0	0	4	-5	-1
2012-2013	1	0	1	4	21	0	0	25	-4	21
2013-2014	0	0	0	3	0	0	0	3	-8	-5
2014-2015	0	0	0	2	0	0	0	2	-2	0
Average	0	0	0	4	4	0	0	9	-7	2







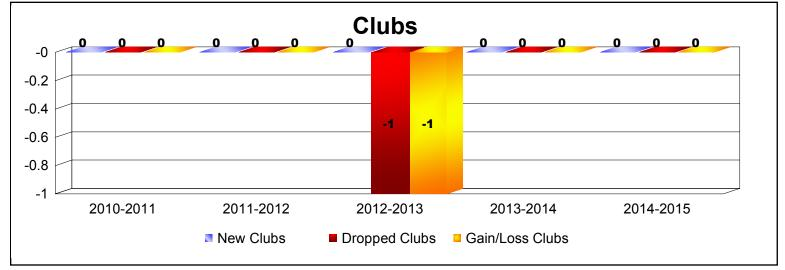


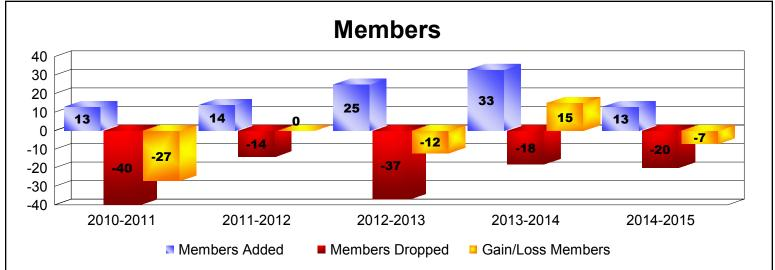
MBR0065 Page 24 of 37 7/22/2015 12:32:23PM

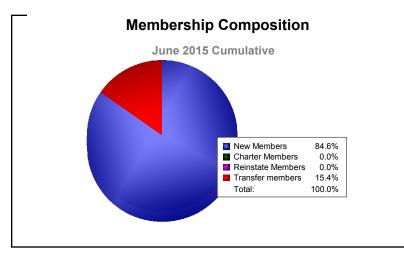
NEW CALEDONIA

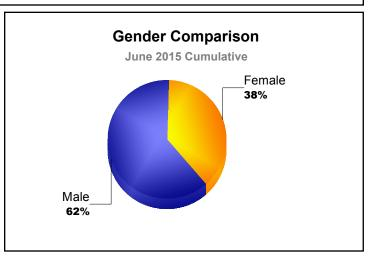
As of June 2015 Cumulative

Year	New Clubs	Dropped Clubs	Gain/ Loss Clubs	New Members	Charter Members	Reinstate Members	Transfer Members	Total Member Added	Total Members Dropped	Gain/ Loss Members
2010-2011	0	0	0	13	0	0	0	13	-40	-27
2011-2012	0	0	0	10	0	3	1	14	-14	0
2012-2013	0	-1	-1	24	1	0	0	25	-37	-12
2013-2014	0	0	0	22	0	9	2	33	-18	15
2014-2015	0	0	0	11	0	0	2	13	-20	-7
Average	0	0	0	16	0	2	1	20	-26	-6





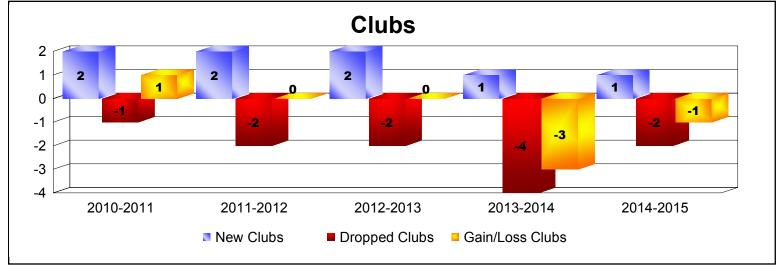


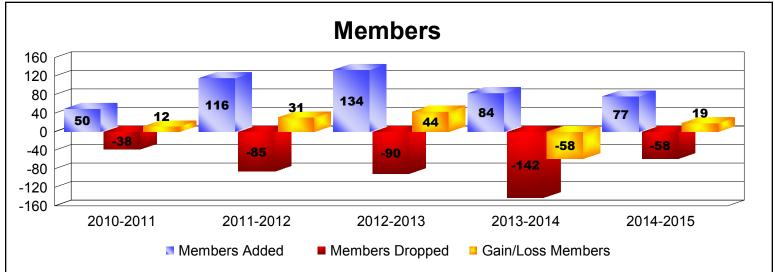


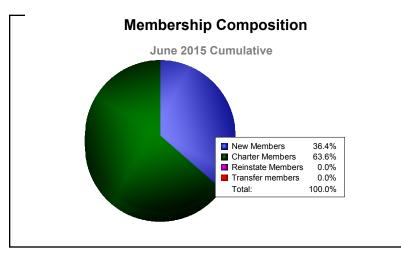
MBR0065 Page 25 of 37 7/22/2015 12:32:23PM

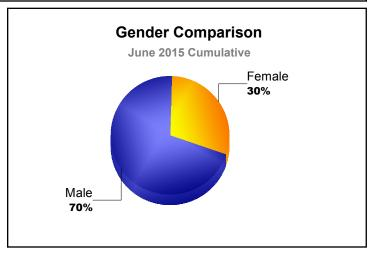
HAITI As of June 2015 Cumulative

Year	New Clubs	Dropped Clubs	Gain/ Loss Clubs	New Members	Charter Members	Reinstate Members	Transfer Members	Total Member Added	Total Members Dropped	Gain/ Loss Members
2010-2011	2	-1	1	4	46	0	0	50	-38	12
2011-2012	2	-2	0	23	48	45	0	116	-85	31
2012-2013	2	-2	0	26	69	39	0	134	-90	44
2013-2014	1	-4	-3	6	42	33	3	84	-142	-58
2014-2015	1	-2	-1	28	49	0	0	77	-58	19
Average	2	-2	-1	17	51	23	1	92	-83	10



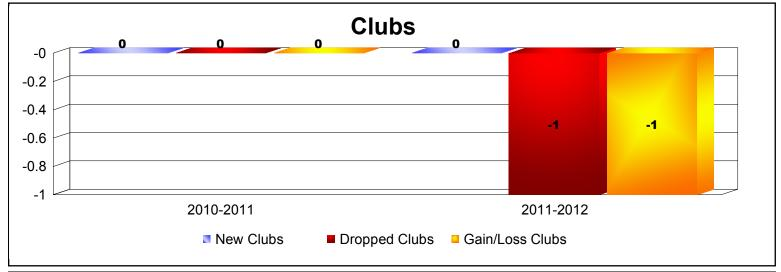


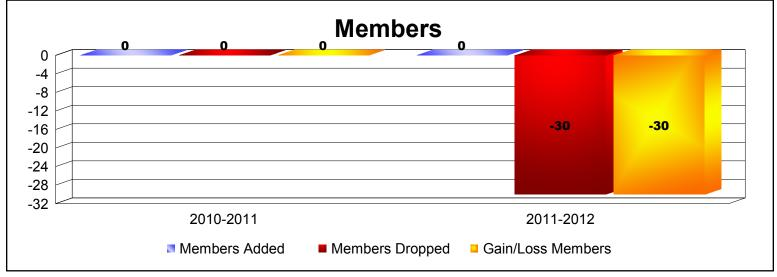




CITY OF PRISHTINA As of June 2015 Cumulative

Year	New Clubs	Dropped Clubs	Gain/ Loss Clubs	New Members	Charter Members	Reinstate Members	Transfer Members	Total Member Added	Total Members Dropped	Gain/ Loss Members
2010-2011	0	0	0	0	0	0	0	0	0	0
2011-2012	0	-1	-1	0	0	0	0	0	-30	-30
Average	0	-1	-1	0	0	0	0	0	-15	-15





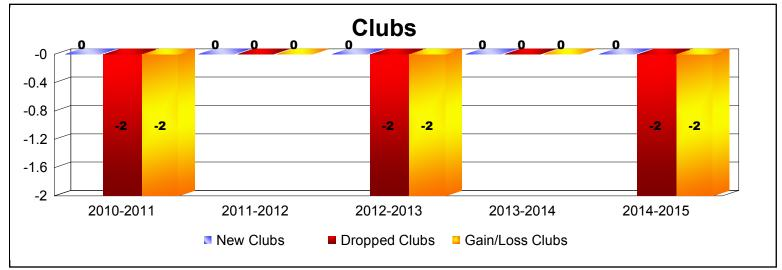


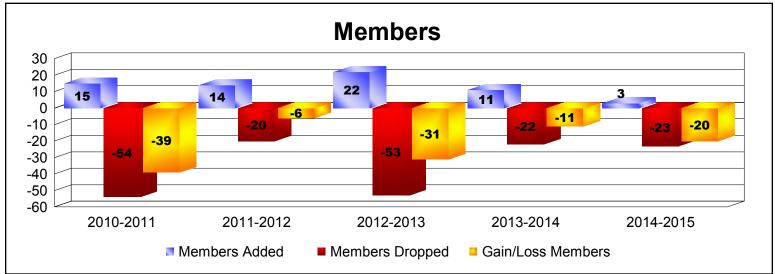


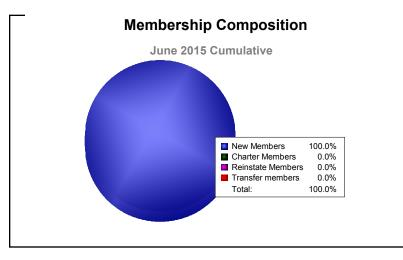
MBR0065 Page 27 of 37 7/22/2015 12:32:23PM

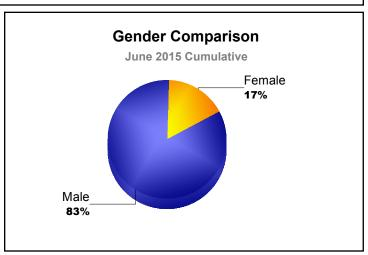
ARMENIA As of June 2015 Cumulative

Year	New Clubs	Dropped Clubs	Gain/ Loss Clubs	New Members	Charter Members	Reinstate Members	Transfer Members	Total Member Added	Total Members Dropped	Gain/ Loss Members
2010-2011	0	-2	-2	1	0	14	0	15	-54	-39
2011-2012	0	0	0	14	0	0	0	14	-20	-6
2012-2013	0	-2	-2	6	0	16	0	22	-53	-31
2013-2014	0	0	0	1	9	1	0	11	-22	-11
2014-2015	0	-2	-2	3	0	0	0	3	-23	-20
Average	0	-1	-1	5	2	6	0	13	-34	-21





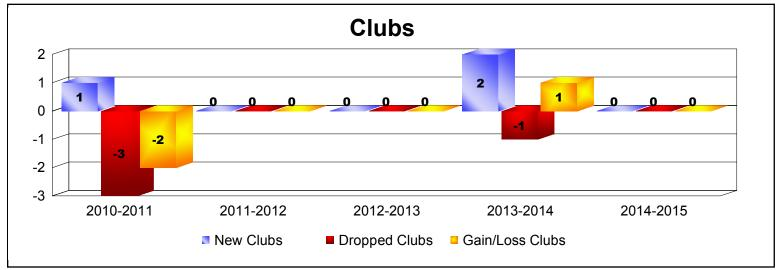


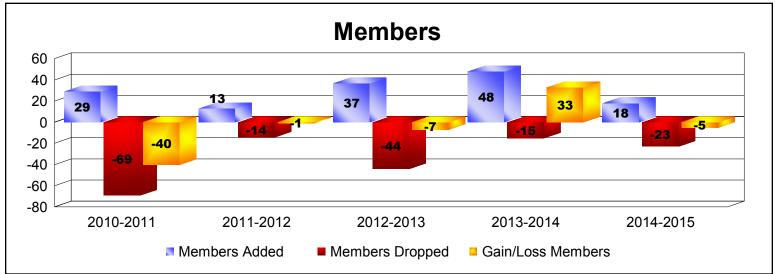


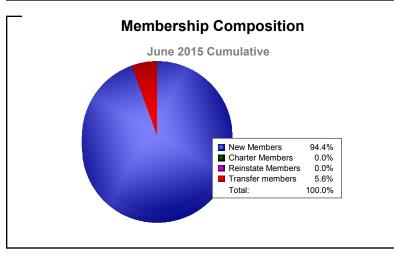
MBR0065 Page 28 of 37 7/22/2015 12:32:23PM

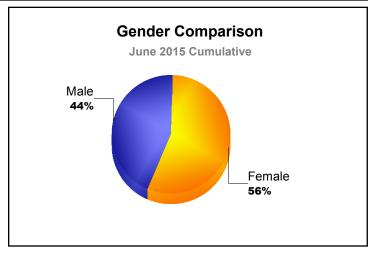
MONGOLIA As of June 2015 Cumulative

Year	New Clubs	Dropped Clubs	Gain/ Loss Clubs	New Members	Charter Members	Reinstate Members	Transfer Members	Total Member Added	Total Members Dropped	Gain/ Loss Members
2010-2011	1	-3	-2	9	20	0	0	29	-69	-40
2011-2012	0	0	0	12	1	0	0	13	-14	-1
2012-2013	0	0	0	12	0	25	0	37	-44	-7
2013-2014	2	-1	1	7	40	0	1	48	-15	33
2014-2015	0	0	0	17	0	0	1	18	-23	-5
Average	1	-1	0	11	12	5	0	29	-33	-4



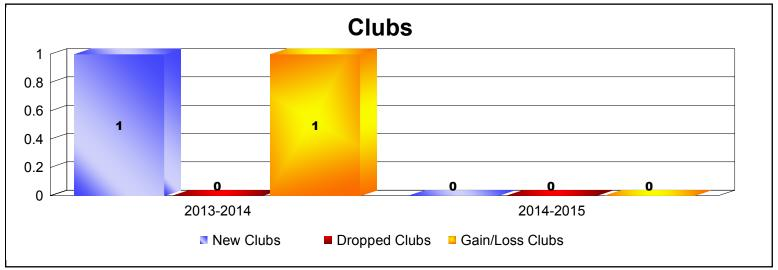


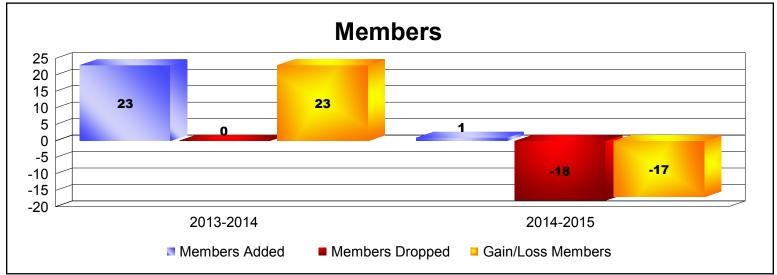


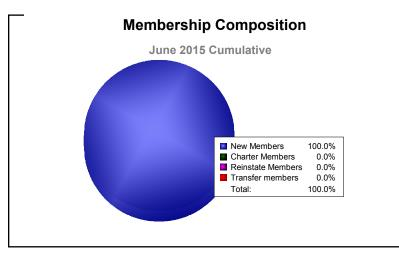


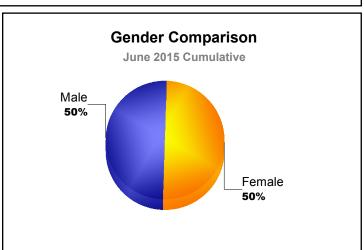
MBR0065 Page 29 of 37 7/22/2015 12:32:23PM

Year	New Clubs	Dropped Clubs	Gain/ Loss Clubs	New Members	Charter Members	Reinstate Members	Transfer Members	Total Member Added	Total Members Dropped	Gain/ Loss Members
2013-2014	1	0	1	0	23	0	0	23	0	23
2014-2015	0	0	0	1	0	0	0	1	-18	-17
Average	1	0	1	1	12	0	0	12	-9	3





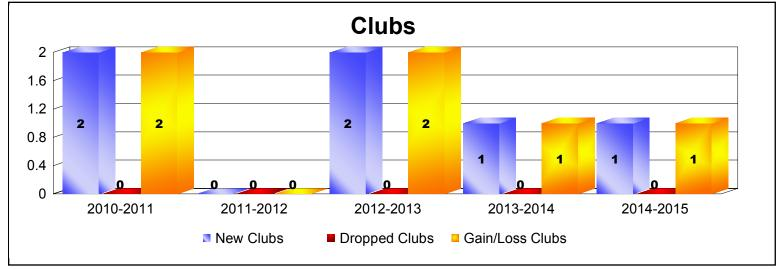


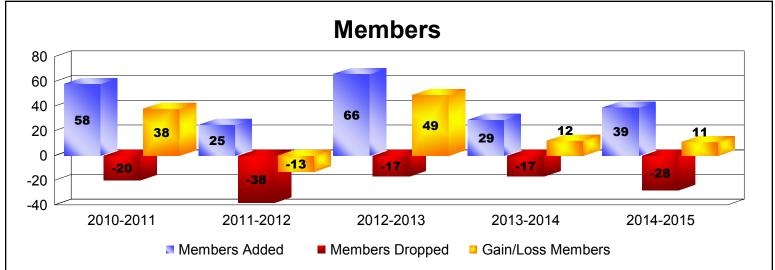


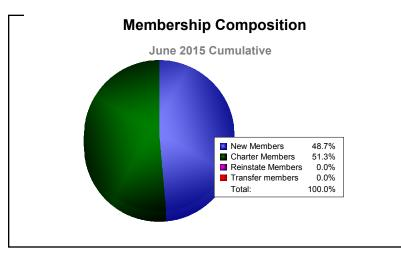
MBR0065 Page 30 of 37 7/22/2015 12:32:23PM

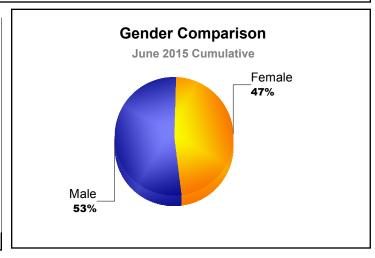
UKRAINE As of June 2015 Cumulative

Year	New Clubs	Dropped Clubs	Gain/ Loss Clubs	New Members	Charter Members	Reinstate Members	Transfer Members	Total Member Added	Total Members Dropped	Gain/ Loss Members
2010-2011	2	0	2	9	47	0	2	58	-20	38
2011-2012	0	0	0	19	0	6	0	25	-38	-13
2012-2013	2	0	2	25	41	0	0	66	-17	49
2013-2014	1	0	1	9	20	0	0	29	-17	12
2014-2015	1	0	1	19	20	0	0	39	-28	11
Average	1	0	1	16	26	1	0	43	-24	19





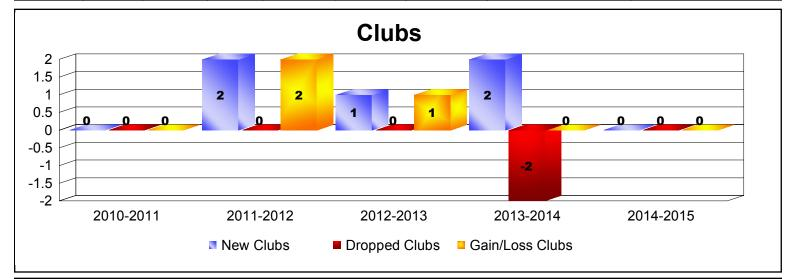


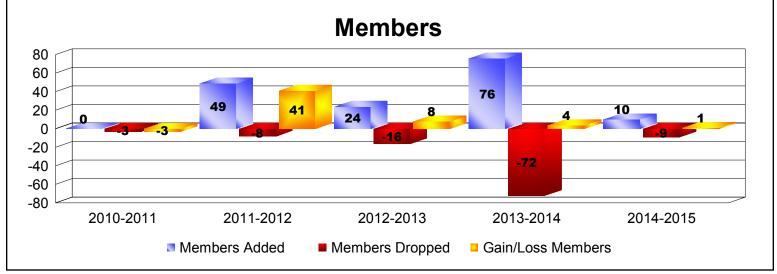


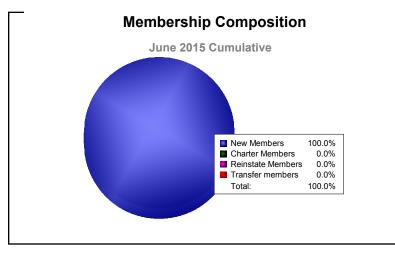
MBR0065 Page 31 of 37 7/22/2015 12:32:23PM

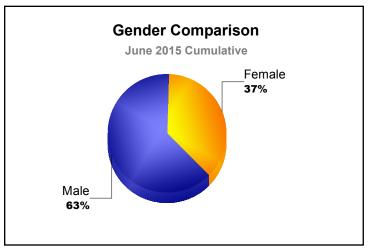
## **SERBIA**

Year	New Clubs	Dropped Clubs	Gain/ Loss Clubs	New Members	Charter Members	Reinstate Members	Transfer Members	Total Member Added	Total Members Dropped	Gain/ Loss Members
2010-2011	0	0	0	0	0	0	0	0	-3	-3
2011-2012	2	0	2	8	41	0	0	49	-8	41
2012-2013	1	0	1	3	21	0	0	24	-16	8
2013-2014	2	-2	0	30	45	0	1	76	-72	4
2014-2015	0	0	0	10	0	0	0	10	-9	1
Average	1	0	1	10	21	0	0	32	-22	10





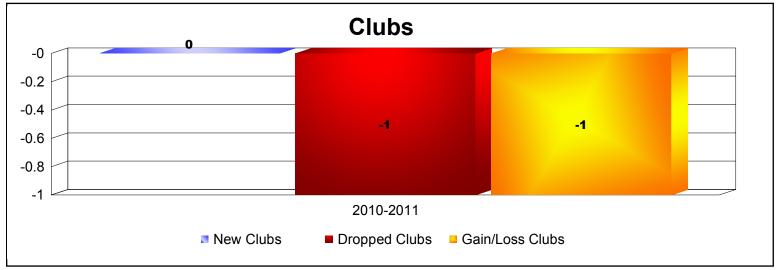


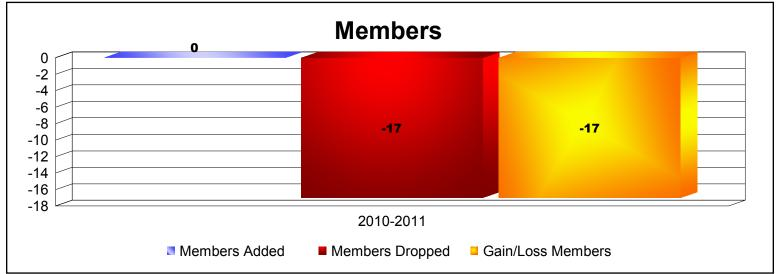


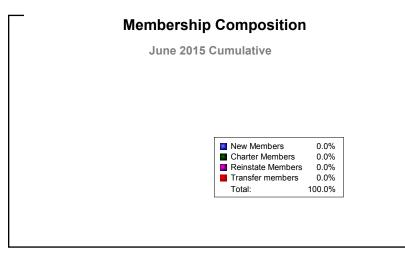
REP OF THE SUDAN

As of June 2015 Cumulative

Year	New Clubs	Dropped Clubs	Gain/ Loss Clubs	New Members	Charter Members	Reinstate Members	Transfer Members	Total Member Added	Total Members Dropped	Gain/ Loss Members
2010-2011	0	-1	-1	0	0	0	0	0	-17	-17
Average	0	-1	-1	0	0	0	0	0	-17	-17







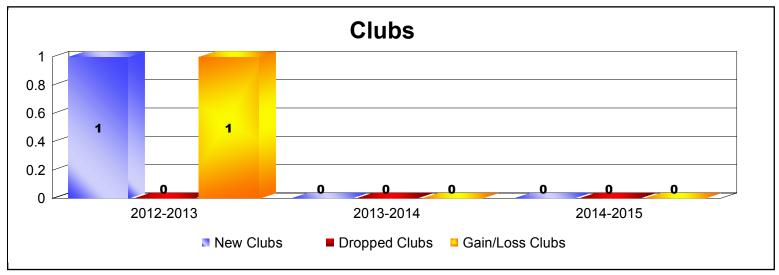


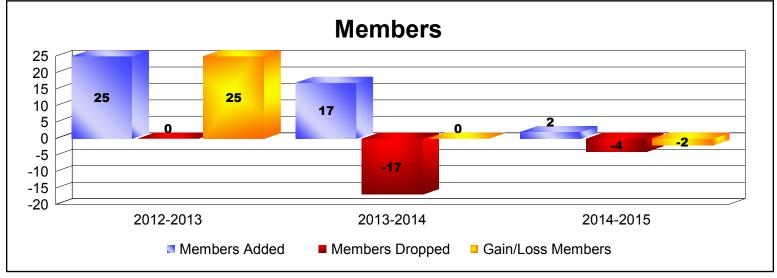
MBR0065 Page 33 of 37 7/22/2015 12:32:23PM

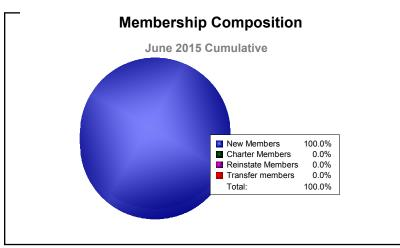
Rep of South Sudan

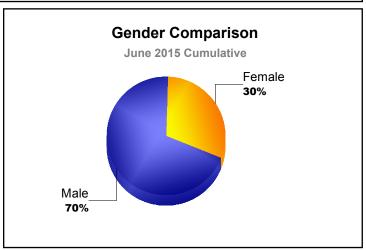
As of June 2015 Cumulative

Year	New Clubs	Dropped Clubs	Gain/ Loss Clubs	New Members	Charter Members	Reinstate Members	Transfer Members	Total Member Added	Total Members Dropped	Gain/ Loss Members
2012-2013	1	0	1	0	25	0	0	25	0	25
2013-2014	0	0	0	1	16	0	0	17	-17	0
2014-2015	0	0	0	2	0	0	0	2	-4	-2
Average	0	0	0	1	14	0	0	15	-7	8



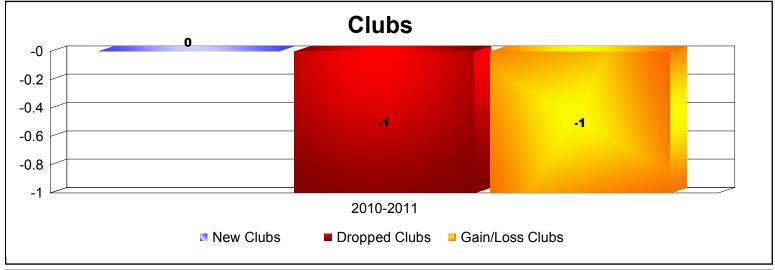


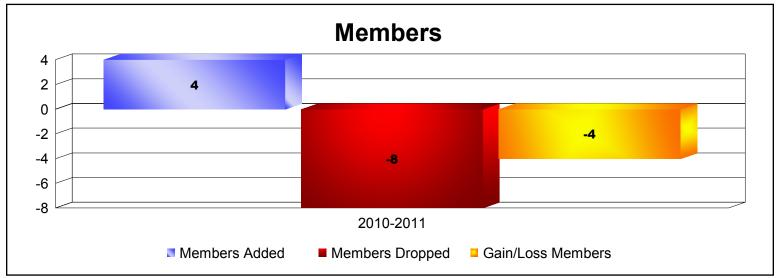


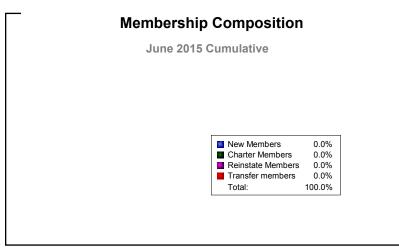


MBR0065 Page 34 of 37 7/22/2015 12:32:23PM

Year	New Clubs	Dropped Clubs	Gain/ Loss Clubs	New Members	Charter Members	Reinstate Members	Transfer Members	Total Member Added	Total Members Dropped	Gain/ Loss Members
2010-2011	0	-1	-1	0	0	4	0	4	-8	-4
Average	0	-1	-1	0	0	4	0	4	-8	-4





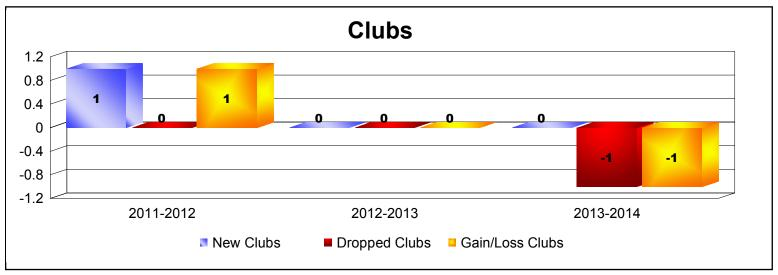


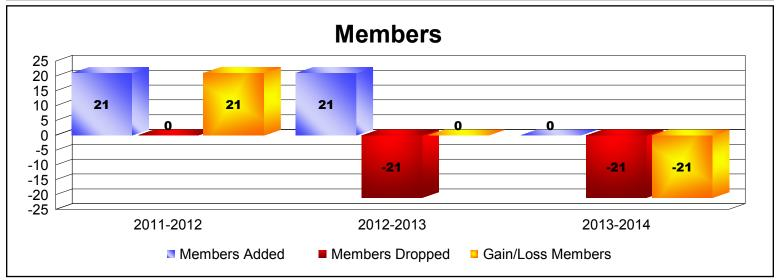


MBR0065 Page 35 of 37 7/22/2015 12:32:23PM

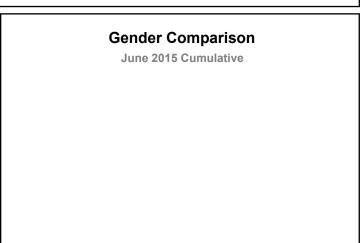
SOMALIA As of June 2015 Cumulative

Year	New Clubs	Dropped Clubs	Gain/ Loss Clubs	New Members	Charter Members	Reinstate Members	Transfer Members	Total Member Added	Total Members Dropped	Gain/ Loss Members
2011-2012	1	0	1	0	21	0	0	21	0	21
2012-2013	0	0	0	0	0	21	0	21	-21	0
2013-2014	0	-1	-1	0	0	0	0	0	-21	-21
Average	0	0	0	0	7	7	0	14	-14	0





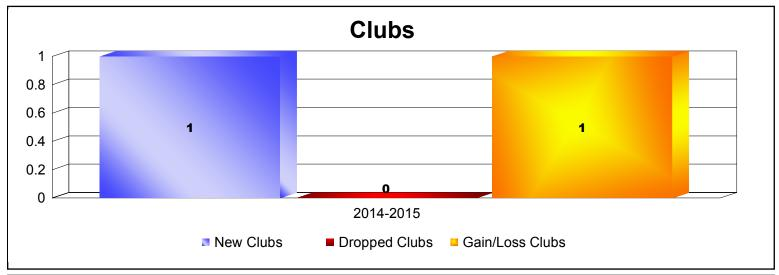


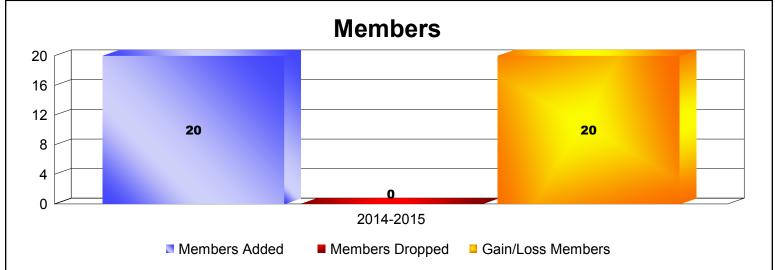


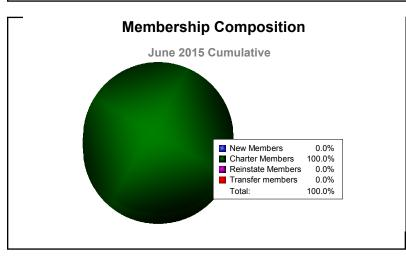
MBR0065 Page 36 of 37 7/22/2015 12:32:23PM

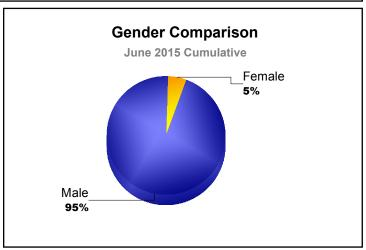
KAZAKHSTAN As of June 2015 Cumulative

Year	New Clubs	Dropped Clubs	Gain/ Loss Clubs	New Members	Charter Members	Reinstate Members	Transfer Members	Total Member Added	Total Members Dropped	Gain/ Loss Members
2014-2015	1	0	1	0	20	0	0	20	0	20
Average	1	0	1	0	20	0	0	20	0	20









MBR0065 Page 37 of 37 7/22/2015 12:32:23PM