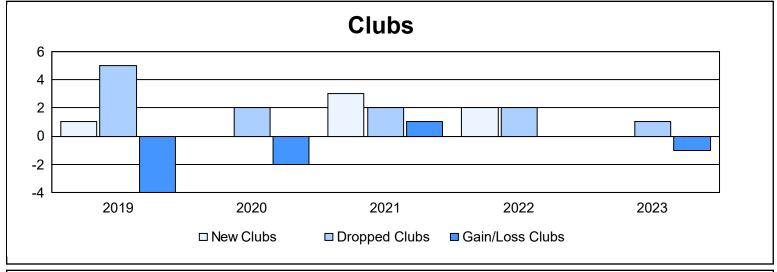
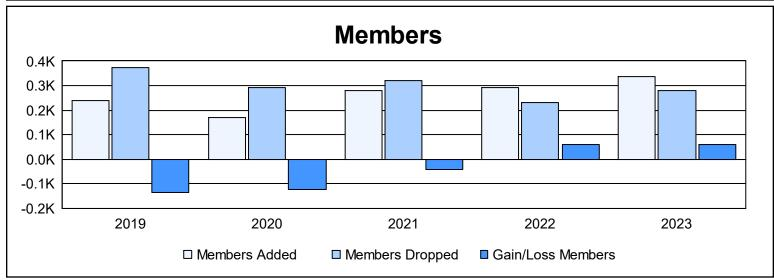
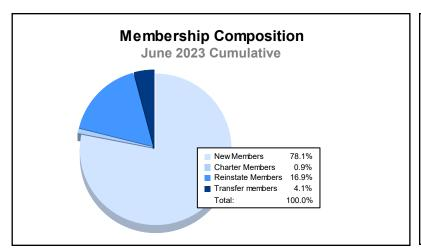
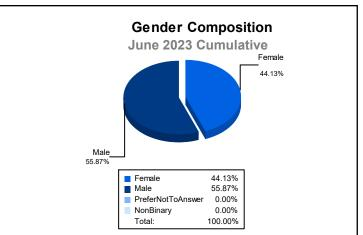
District 1 A As of June 2023 Cumulative

Year	New Clubs	Dropped Clubs	Gain/ Loss Clubs	New Members	Charter Members	Reinstate Members	Transfer Members	Total Member Added	Total Members Dropped	Gain/ Loss Members
2018-2019	1	5	-4	166	33	32	7	238	372	-134
2019-2020	0	2	-2	159	3	7	0	169	292	-123
2020-2021	3	2	1	146	108	20	7	281	321	-40
2021-2022	2	2	0	222	38	29	1	290	229	61
2022-2023	0	1	-1	264	3	57	14	338	279	59
Average	1	2	-1	191	37	29	6	263	299	-35









MBR0065 Page 2 of 2 6/14/2024 0:45:13AM