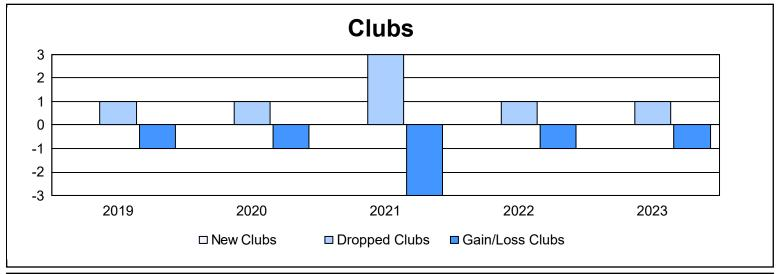
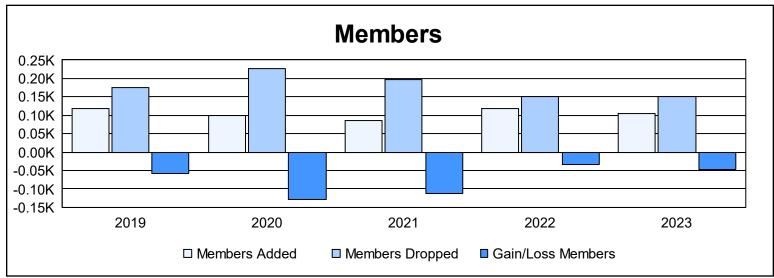
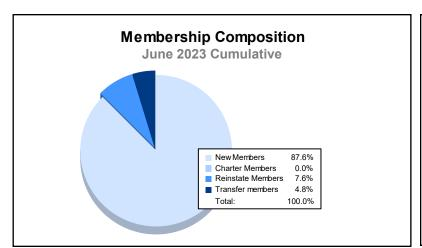
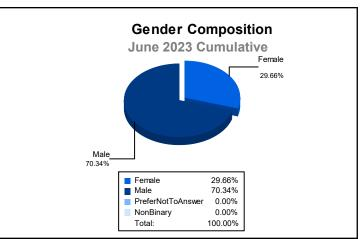
District 1 D As of June 2023 Cumulative

Year	New Clubs	Dropped Clubs	Gain/ Loss Clubs	New Members	Charter Members	Reinstate Members	Transfer Members	Total Member Added	Total Members Dropped	Gain/ Loss Members
2018-2019	0	1	-1	99	2	6	12	119	176	-57
2019-2020	0	1	-1	80	5	8	6	99	228	-129
2020-2021	0	3	-3	64	0	6	15	85	198	-113
2021-2022	0	1	-1	110	2	2	3	117	152	-35
2022-2023	0	1	-1	92	0	8	5	105	152	-47
Average	0	1	-1	89	2	6	8	105	181	-76









MBR0065 Page 2 of 2 6/14/2024 0:45:12AM