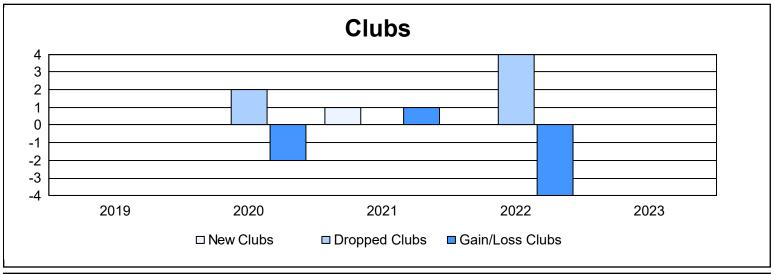
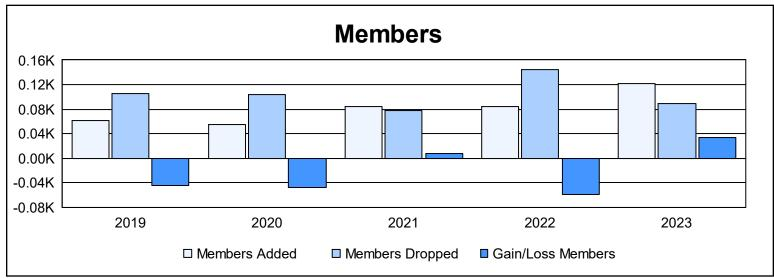
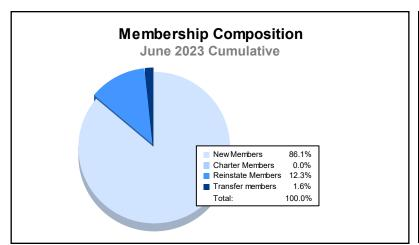
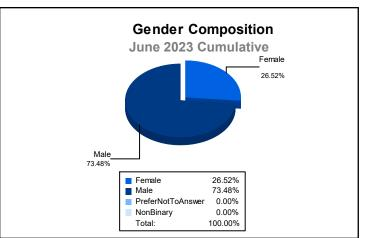
District 1 H As of June 2023 Cumulative

Year	New Clubs	Dropped Clubs	Gain/ Loss Clubs	New Members	Charter Members	Reinstate Members	Transfer Members	Total Member Added	Total Members Dropped	Gain/ Loss Members
2018-2019	0	0	0	49	0	9	3	61	106	-45
2019-2020	0	2	-2	42	0	8	5	55	103	-48
2020-2021	1	0	1	44	30	7	3	84	77	7
2021-2022	0	4	-4	65	0	17	3	85	144	-59
2022-2023	0	0	0	105	0	15	2	122	89	33
Average	0	1	-1	61	6	11	3	81	104	-22









MBR0065 Page 2 of 2 6/14/2024 0:45:19AM