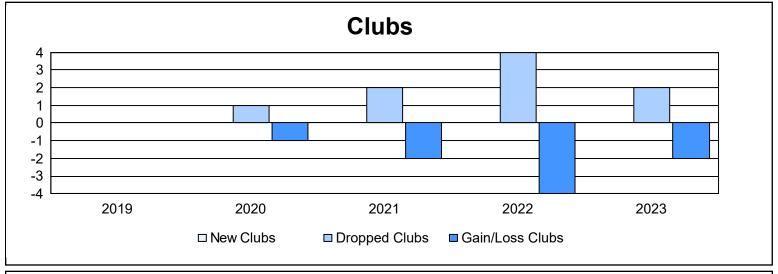
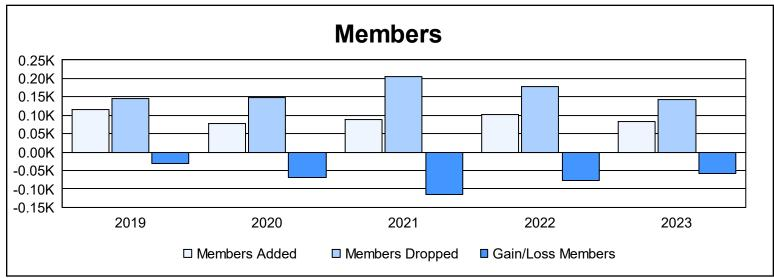
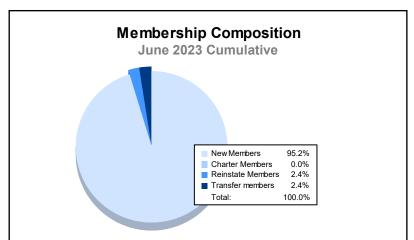
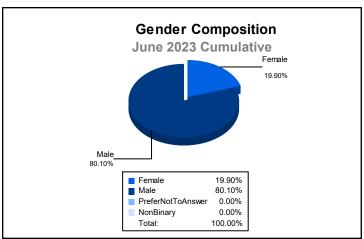
District 1 M As of June 2023 Cumulative

Year	New Clubs	Dropped Clubs	Gain/ Loss Clubs	New Members	Charter Members	Reinstate Members	Transfer Members	Total Member Added	Total Members Dropped	Gain/ Loss Members
2018-2019	0	0	0	113	0	1	1	115	146	-31
2019-2020	0	1	-1	69	1	2	5	77	147	-70
2020-2021	0	2	-2	83	1	3	2	89	204	-115
2021-2022	0	4	-4	88	0	2	13	103	179	-76
2022-2023	0	2	-2	79	0	2	2	83	142	-59
Average	0	2	-2	86	0	2	5	93	164	-70









MBR0065 Page 2 of 2 6/14/2024 0:46:07AM