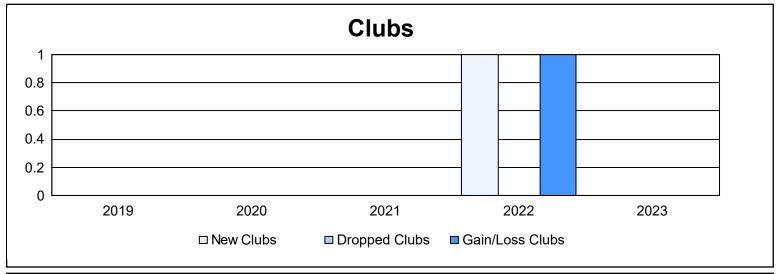
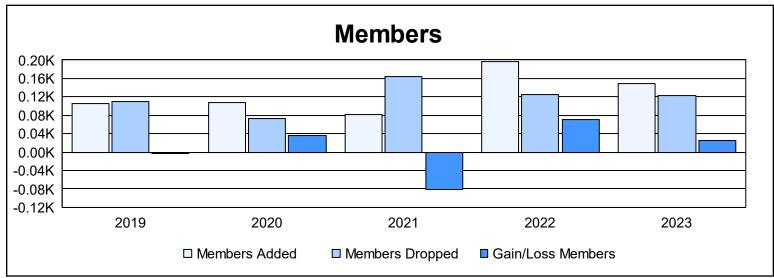
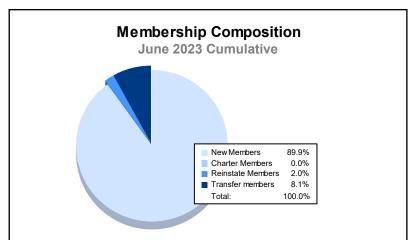
District 102 C

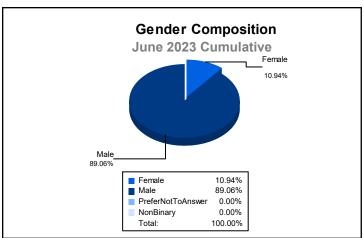
As of June 2023 Cumulative

Year	New Clubs	Dropped Clubs	Gain/ Loss Clubs	New Members	Charter Members	Reinstate Members	Transfer Members	Total Member Added	Total Members Dropped	Gain/ Loss Members
2018-2019	0	0	0	97	0	3	6	106	109	-3
2019-2020	0	0	0	98	0	1	8	107	72	35
2020-2021	0	0	0	73	2	2	5	82	163	-81
2021-2022	1	0	1	130	54	3	9	196	126	70
2022-2023	0	0	0	134	0	3	12	149	123	26
Average	0	0	0	106	11	2	8	128	119	9









MBR0065 Page 2 of 2 6/14/2024 0:45:03AM