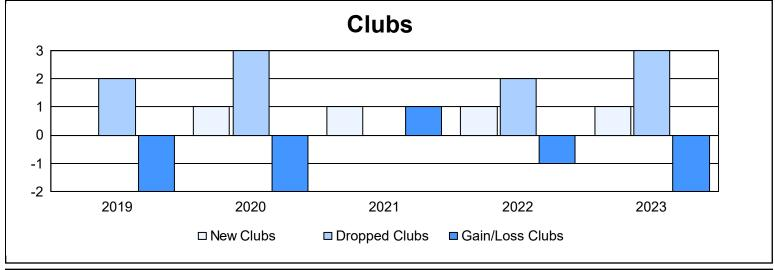
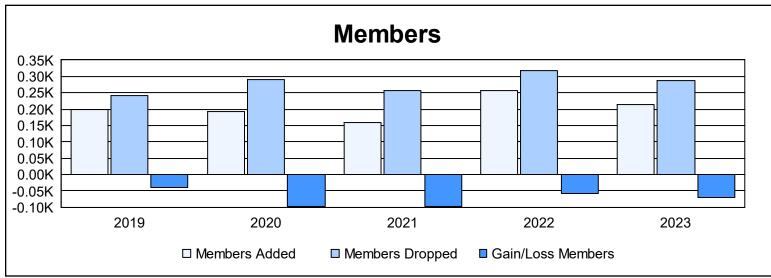
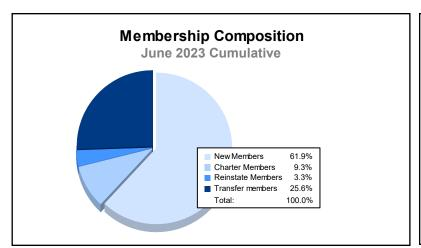
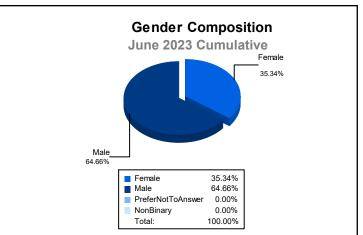
District 103 S As of June 2023 Cumulative

Year	New Clubs	Dropped Clubs	Gain/ Loss Clubs	New Members	Charter Members	Reinstate Members	Transfer Members	Total Member Added	Total Members Dropped	Gain/ Loss Members
2018-2019	0	2	-2	170	1	11	18	200	240	-40
2019-2020	1	3	-2	130	21	8	35	194	290	-96
2020-2021	1	0	1	105	29	10	15	159	258	-99
2021-2022	1	2	-1	193	22	6	37	258	317	-59
2022-2023	1	3	-2	133	20	7	55	215	286	-71
Average	1	2	-1	146	19	8	32	205	278	-73









MBR0065 Page 2 of 2 6/14/2024 0:44:35AM