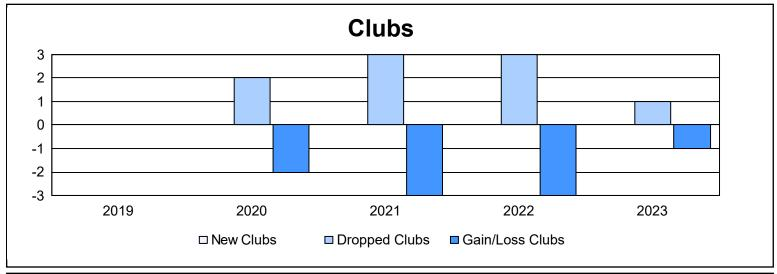
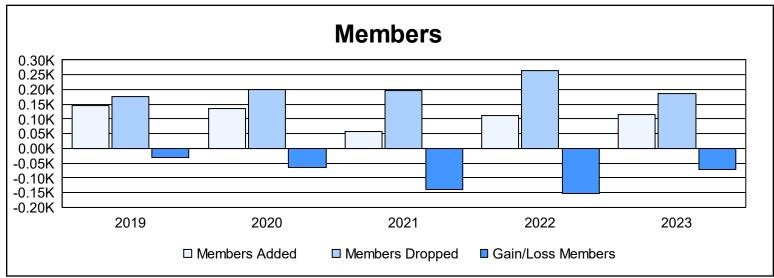
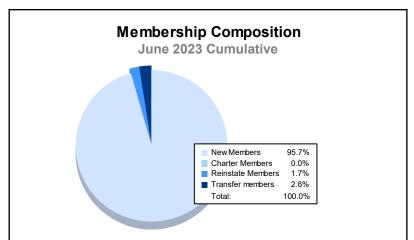
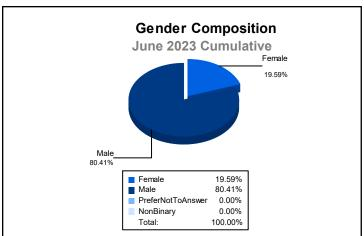
District 104 E As of June 2023 Cumulative

Year	New Clubs	Dropped Clubs	Gain/ Loss Clubs	New Members	Charter Members	Reinstate Members	Transfer Members	Total Member Added	Total Members Dropped	Gain/ Loss Members
2018-2019	0	0	0	119	3	4	20	146	177	-31
2019-2020	0	2	-2	83	5	6	41	135	200	-65
2020-2021	0	3	-3	40	2	1	13	56	195	-139
2021-2022	0	3	-3	79	12	2	18	111	265	-154
2022-2023	0	1	-1	110	0	2	3	115	187	-72
Average	0	2	-2	86	4	3	19	113	205	-92









MBR0065 Page 2 of 2 6/14/2024 0:47:12AM