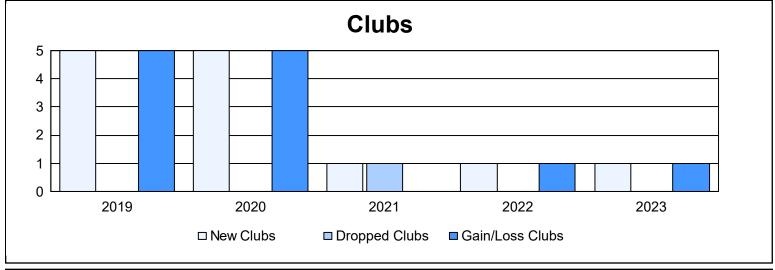
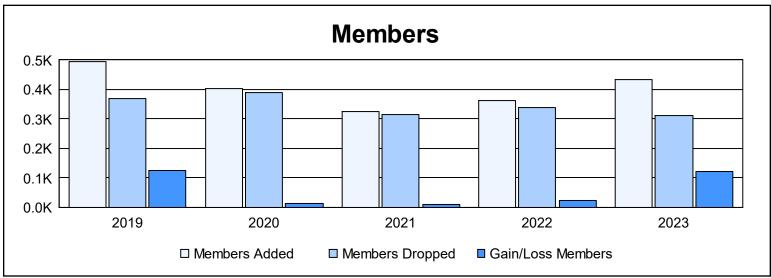
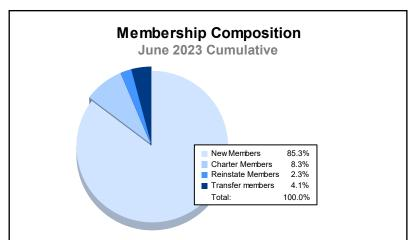
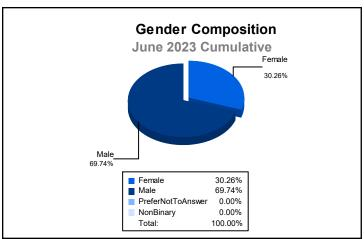
District 108 YB As of June 2023 Cumulative

Year	New Clubs	Dropped Clubs	Gain/ Loss Clubs	New Members	Charter Members	Reinstate Members	Transfer Members	Total Member Added	Total Members Dropped	Gain/ Loss Members
2018-2019	5	0	5	323	134	11	26	494	370	124
2019-2020	5	0	5	252	128	5	18	403	391	12
2020-2021	1	1	0	260	44	10	11	325	315	10
2021-2022	1	0	1	292	37	20	12	361	338	23
2022-2023	1	0	1	371	36	10	18	435	312	123
Average	3	0	2	300	76	11	17	404	345	58









MBR0065 Page 2 of 2 6/14/2024 0:45:04AM