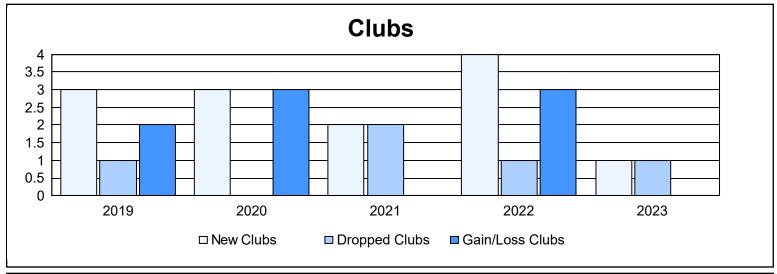
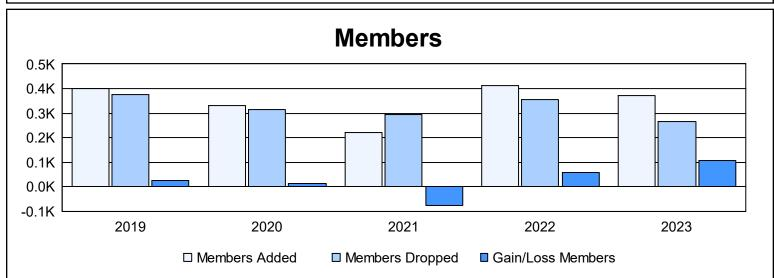
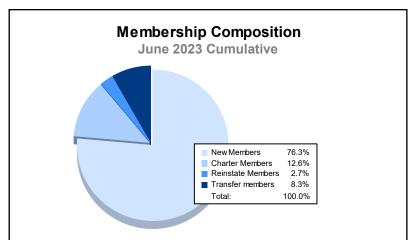
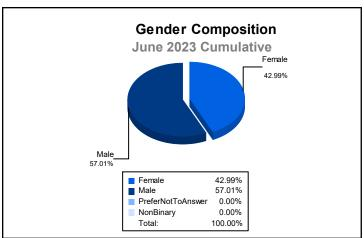
District 108AB As of June 2023 Cumulative

Year	New Clubs	Dropped Clubs	Gain/ Loss Clubs	New Members	Charter Members	Reinstate Members	Transfer Members	Total Member Added	Total Members Dropped	Gain/ Loss Members
2018-2019	3	1	2	283	79	12	26	400	374	26
2019-2020	3	0	3	207	92	10	20	329	314	15
2020-2021	2	2	0	128	58	20	13	219	294	-75
2021-2022	4	1	3	251	128	13	21	413	356	57
2022-2023	1	1	0	284	47	10	31	372	265	107
Average	3	1	2	231	81	13	22	347	321	26









MBR0065 Page 2 of 2 6/14/2024 0:45:17AM