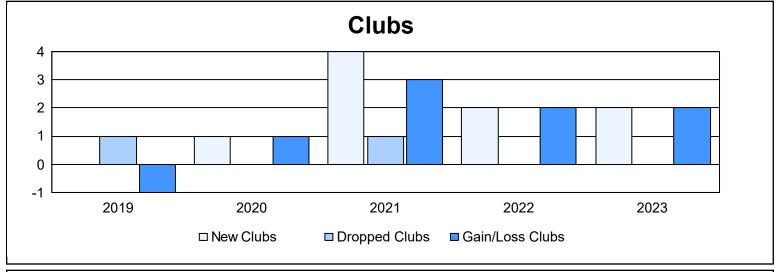
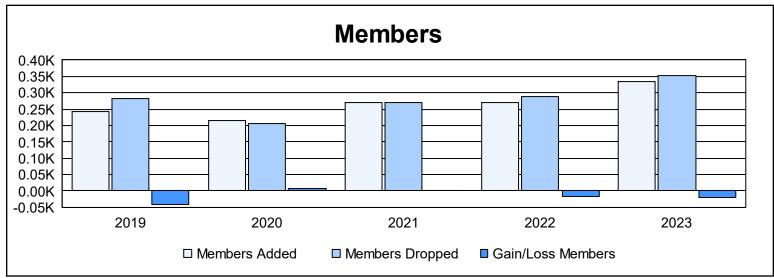
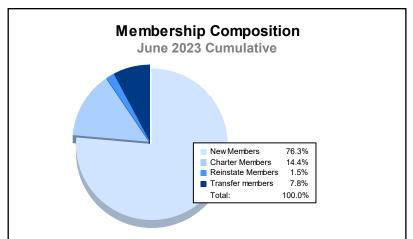
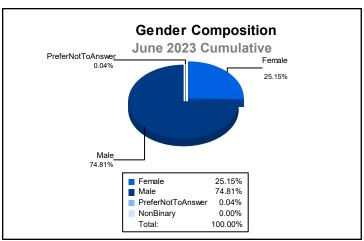
District 108IB1 As of June 2023 Cumulative

Year	New Clubs	Dropped Clubs	Gain/ Loss Clubs	New Members	Charter Members	Reinstate Members	Transfer Members	Total Member Added	Total Members Dropped	Gain/ Loss Members
2018-2019	0	1	-1	204	6	5	27	242	283	-41
2019-2020	1	0	1	151	32	9	22	214	205	9
2020-2021	4	1	3	131	112	10	17	270	269	1
2021-2022	2	0	2	191	56	7	17	271	287	-16
2022-2023	2	0	2	254	48	5	26	333	352	-19
Average	2	0	1	186	51	7	22	266	279	-13









MBR0065 Page 2 of 2 6/14/2024 0:44:57AM