
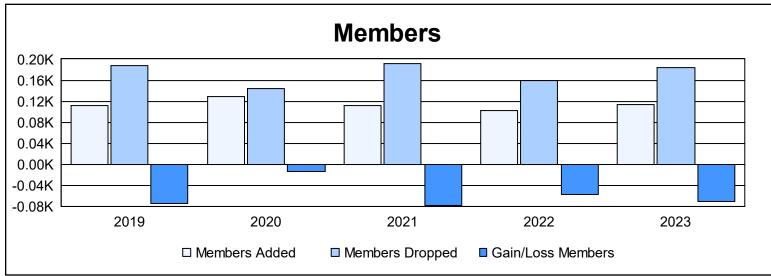
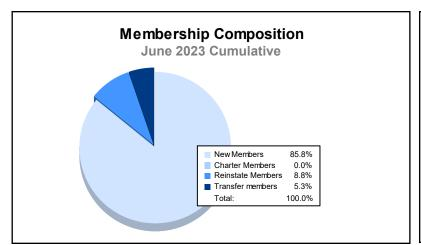
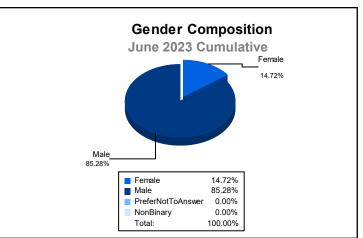
District 110CO As of June 2023 Cumulative

Year	New Clubs	Dropped Clubs	Gain/ Loss Clubs	New Members	Charter Members	Reinstate Members	Transfer Members	Total Member Added	Total Members Dropped	Gain/ Loss Members
2018-2019	0	0	0	98	0	12	2	112	187	-75
2019-2020	0	0	0	109	0	0	20	129	143	-14
2020-2021	0	0	0	62	0	20	30	112	191	-79
2021-2022	0	0	0	75	0	5	23	103	160	-57
2022-2023	0	1	-1	97	0	10	6	113	183	-70
Average	0	0	0	88	0	9	16	114	173	-59









MBR0065 Page 2 of 2 6/14/2024 0:44:24AM