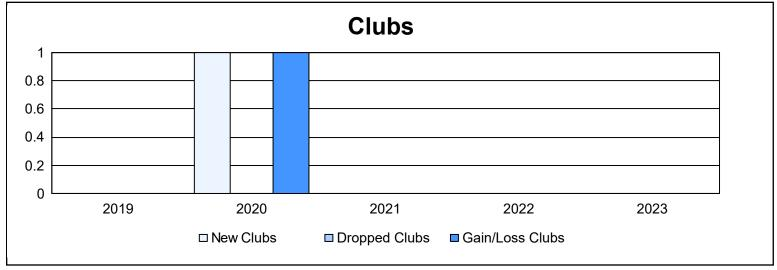
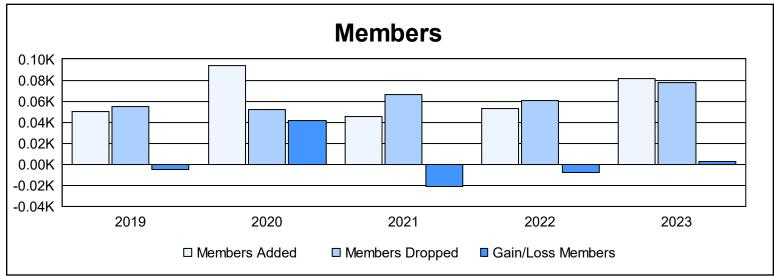
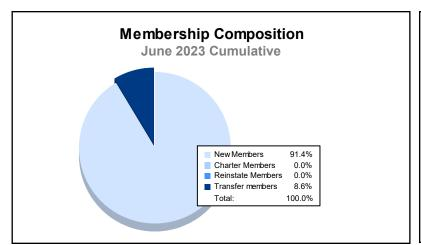
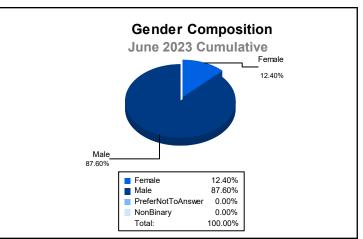
District 111SW As of June 2023 Cumulative

Year	New Clubs	Dropped Clubs	Gain/ Loss Clubs	New Members	Charter Members	Reinstate Members	Transfer Members	Total Member Added	Total Members Dropped	Gain/ Loss Members
2018-2019	0	0	0	43	0	0	7	50	55	-5
2019-2020	1	0	1	65	23	1	5	94	52	42
2020-2021	0	0	0	42	0	0	3	45	66	-21
2021-2022	0	0	0	47	0	0	6	53	61	-8
2022-2023	0	0	0	74	0	0	7	81	78	3
Average	0	0	0	54	5	0	6	65	62	2









MBR0065 Page 2 of 2 6/14/2024 0:44:55AM