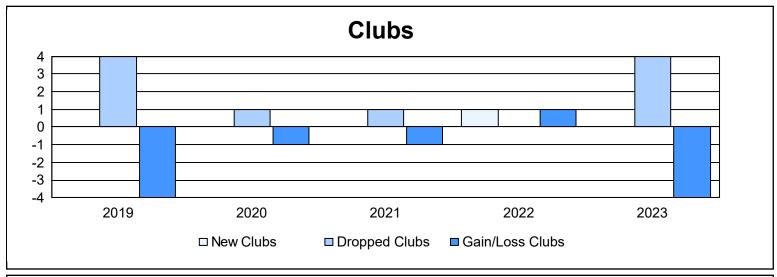
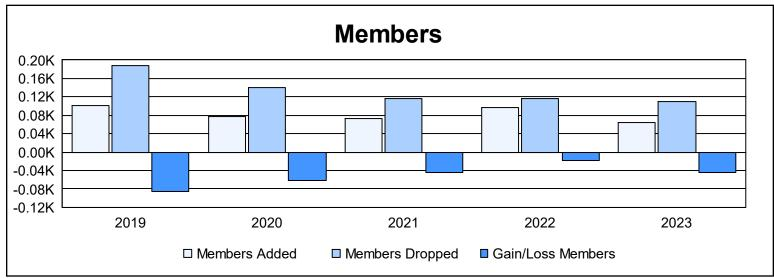
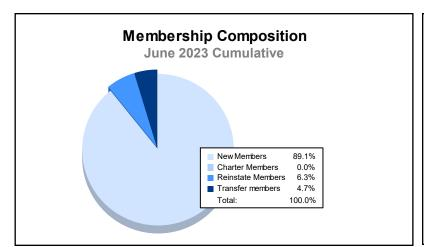
District 12 L

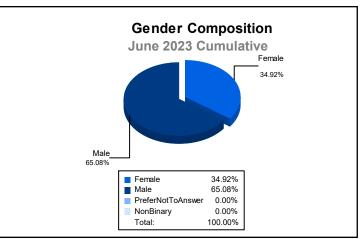
As of June 2023 Cumulative

Year	New Clubs	Dropped Clubs	Gain/ Loss Clubs	New Members	Charter Members	Reinstate Members	Transfer Members	Total Member Added	Total Members Dropped	Gain/ Loss Members
2018-2019	0	4	-4	93	0	3	6	102	187	-85
2019-2020	0	1	-1	53	1	17	7	78	140	-62
2020-2021	0	1	-1	52	0	17	3	72	116	-44
2021-2022	1	0	1	60	32	1	4	97	116	-19
2022-2023	0	4	-4	57	0	4	3	64	109	-45
Average	0	2	-2	63	7	8	5	83	134	-51









MBR0065 Page 2 of 2 6/14/2024 0:45:19AM