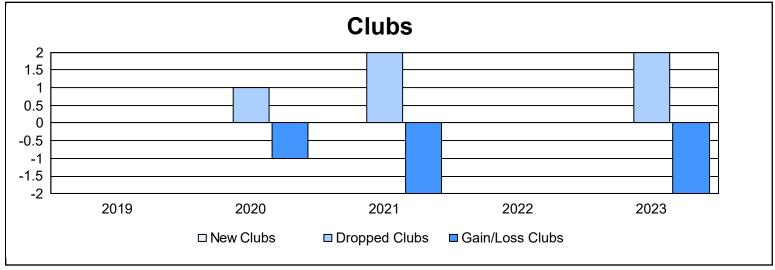
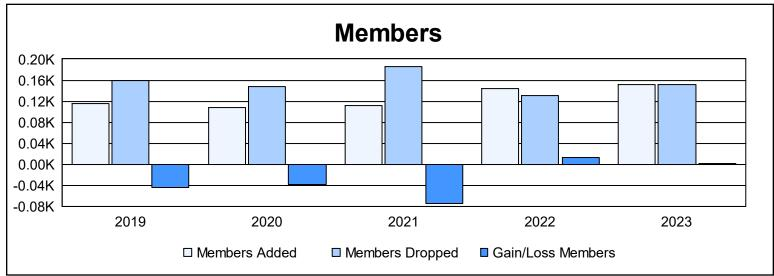
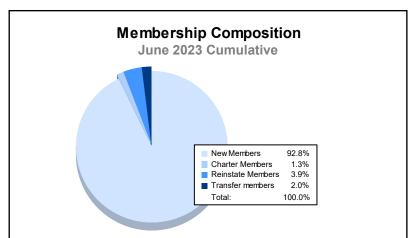
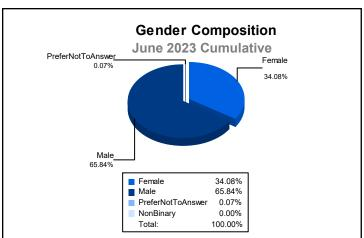
District 13 OH3 As of June 2023 Cumulative

Year	New Clubs	Dropped Clubs	Gain/ Loss Clubs	New Members	Charter Members	Reinstate Members	Transfer Members	Total Member Added	Total Members Dropped	Gain/ Loss Members
2018-2019	0	0	0	99	5	8	3	115	159	-44
2019-2020	0	1	-1	103	2	1	2	108	147	-39
2020-2021	0	2	-2	81	3	2	25	111	185	-74
2021-2022	0	0	0	123	4	5	11	143	130	13
2022-2023	0	2	-2	141	2	6	3	152	151	1
Average	0	1	-1	109	3	4	9	126	154	-29









MBR0065 Page 2 of 2 6/14/2024 0:46:00AM