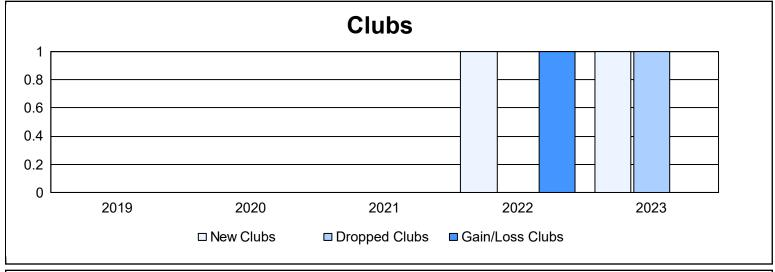
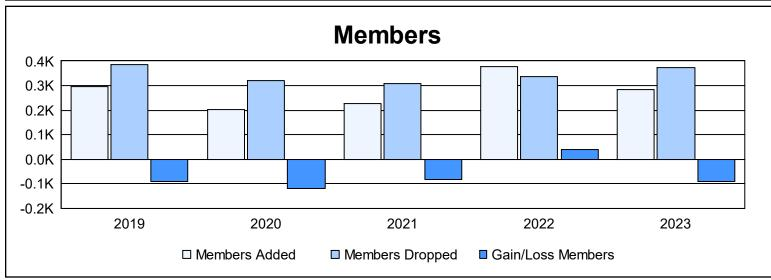
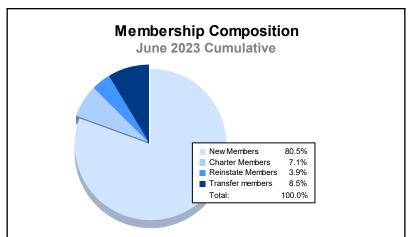
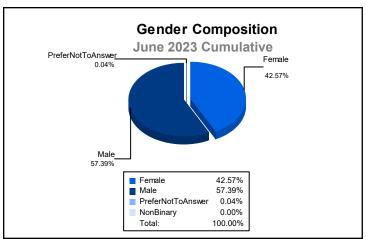
District 19 N As of June 2023 Cumulative

| Year | New Clubs | Dropped Clubs | Gain/ Loss Clubs | New Members | Charter Members | Reinstate Members | Transfer Members | Total Member Added | Total Members Dropped | Gain/ Loss Members |
|-----------|--------------|------------------|------------------------|----------------|--------------------|----------------------|---------------------|--------------------------|-----------------------------|--------------------------|
| 2018-2019 | 0 | 0 | 0 | 240 | 1 | 42 | 11 | 294 | 384 | -90 |
| 2019-2020 | 0 | 0 | 0 | 164 | 3 | 12 | 24 | 203 | 322 | -119 |
| 2020-2021 | 0 | 0 | 0 | 178 | 0 | 26 | 22 | 226 | 310 | -84 |
| 2021-2022 | 1 | 0 | 1 | 305 | 25 | 11 | 36 | 377 | 336 | 41 |
| 2022-2023 | 1 | 1 | 0 | 227 | 20 | 11 | 24 | 282 | 372 | -90 |
| Average | 0 | 0 | 0 | 223 | 10 | 20 | 23 | 276 | 345 | -68 |









MBR0065 Page 2 of 2 6/14/2024 0:47:02AM