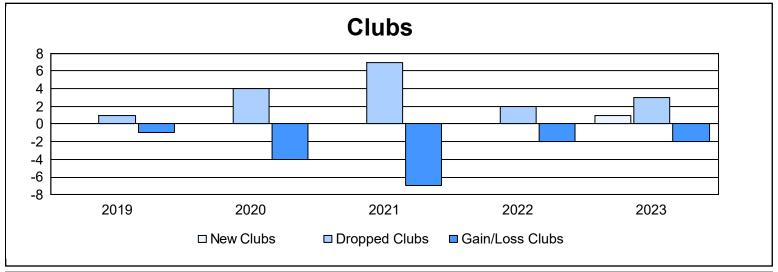
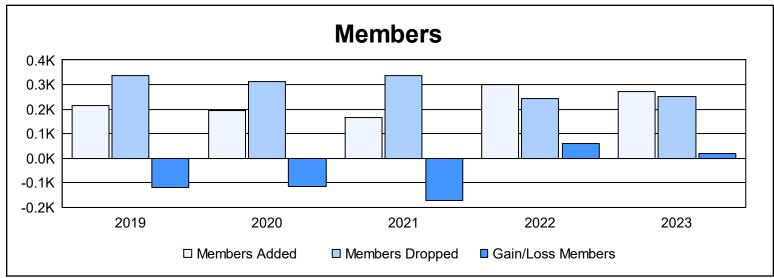
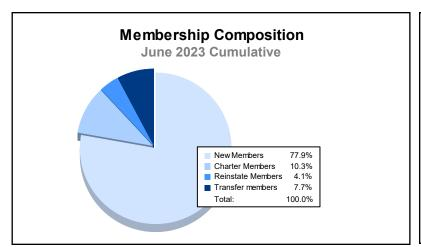
District 2 E2

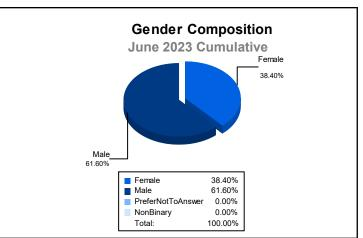
As of June 2023 Cumulative

Year	New Clubs	Dropped Clubs	Gain/ Loss Clubs	New Members	Charter Members	Reinstate Members	Transfer Members	Total Member Added	Total Members Dropped	Gain/ Loss Members
2018-2019	0	1	-1	188	8	11	8	215	336	-121
2019-2020	0	4	-4	164	2	8	22	196	313	-117
2020-2021	0	7	-7	131	2	11	20	164	338	-174
2021-2022	0	2	-2	267	3	12	20	302	244	58
2022-2023	1	3	-2	211	28	11	21	271	251	20
Average	0	3	-3	192	9	11	18	230	296	-67









MBR0065 Page 2 of 2 6/14/2024 0:44:57AM