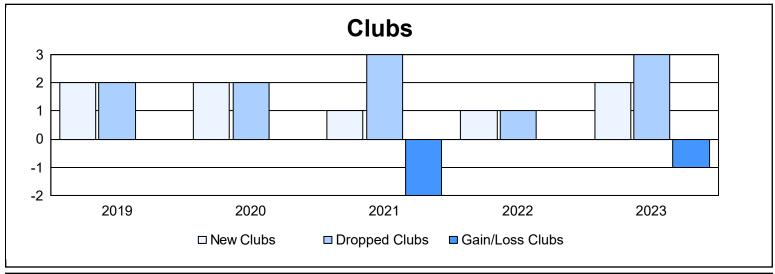
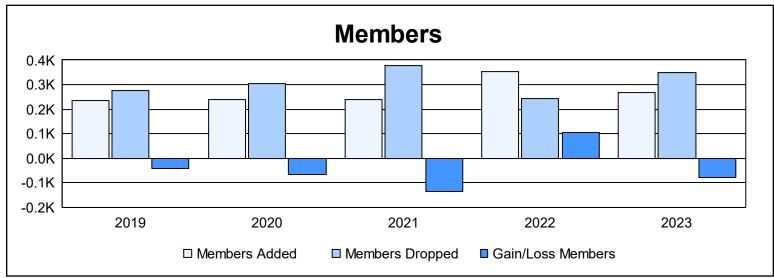
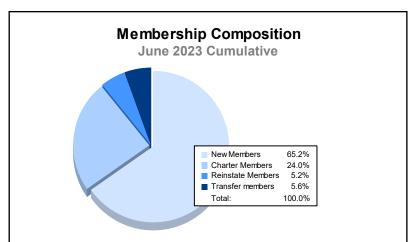
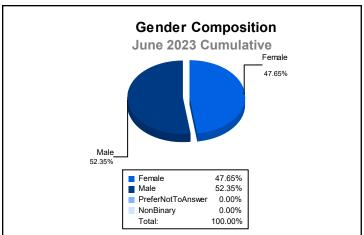
District 2 S2 As of June 2023 Cumulative

Year	New Clubs	Dropped Clubs	Gain/ Loss Clubs	New Members	Charter Members	Reinstate Members	Transfer Members	Total Member Added	Total Members Dropped	Gain/ Loss Members
2018-2019	2	2	0	167	47	12	10	236	277	-41
2019-2020	2	2	0	181	43	9	4	237	304	-67
2020-2021	1	3	-2	197	22	21	1	241	376	-135
2021-2022	1	1	0	294	30	9	18	351	245	106
2022-2023	2	3	-1	174	64	14	15	267	347	-80
Average	2	2	-1	203	41	13	10	266	310	-43









MBR0065 Page 2 of 2 6/14/2024 0:44:36AM