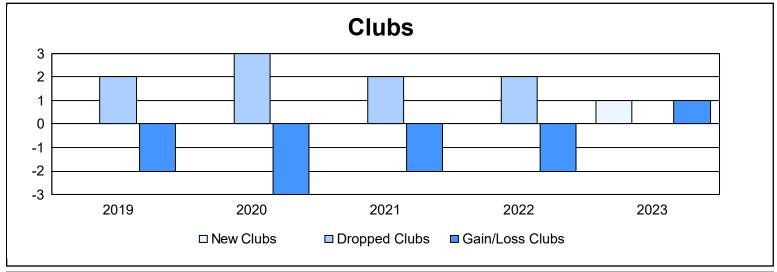
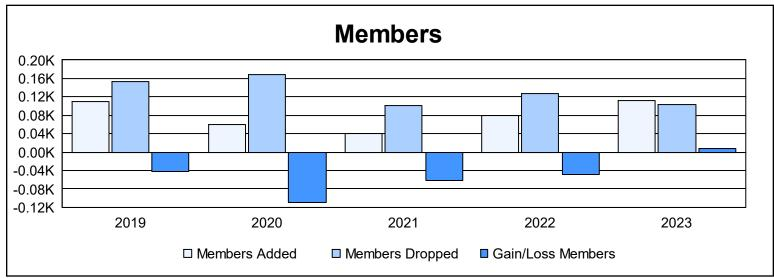
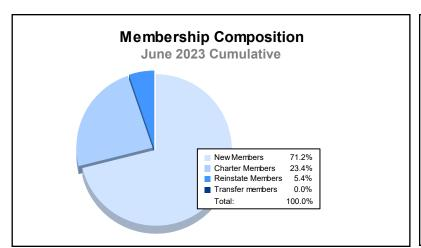
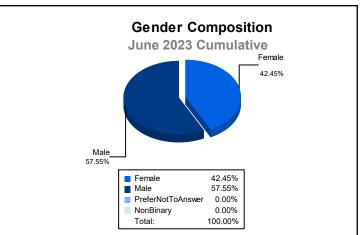
District 20 R1 As of June 2023 Cumulative

Year	New Clubs	Dropped Clubs	Gain/ Loss Clubs	New Members	Charter Members	Reinstate Members	Transfer Members	Total Member Added	Total Members Dropped	Gain/ Loss Members
2018-2019	0	2	-2	69	30	4	7	110	153	-43
2019-2020	0	3	-3	50	0	3	6	59	169	-110
2020-2021	0	2	-2	34	2	4	1	41	102	-61
2021-2022	0	2	-2	72	0	2	5	79	127	-48
2022-2023	1	0	1	79	26	6	0	111	103	8
Average	0	2	-2	61	12	4	4	80	131	-51









MBR0065 Page 2 of 2 6/14/2024 0:44:41AM