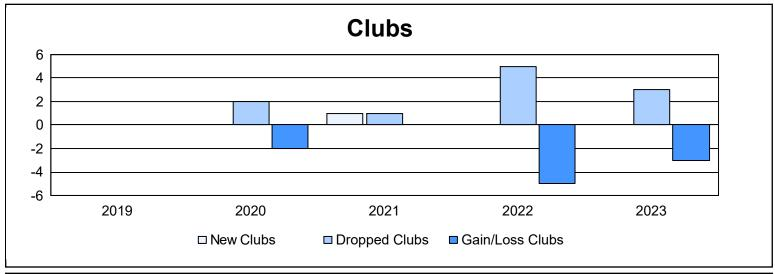
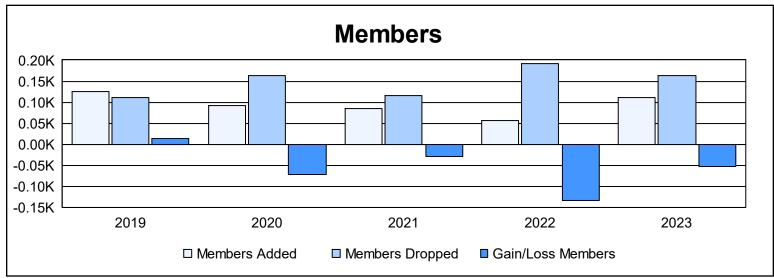
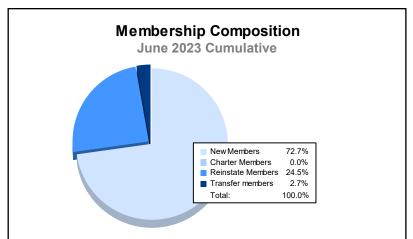
District 29 C

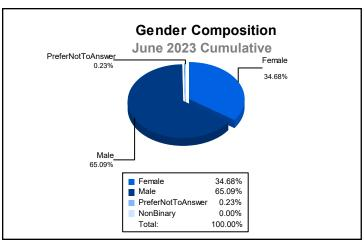
As of June 2023 Cumulative

Year	New Clubs	Dropped Clubs	Gain/ Loss Clubs	New Members	Charter Members	Reinstate Members	Transfer Members	Total Member Added	Total Members Dropped	Gain/ Loss Members
2018-2019	0	0	0	117	0	3	5	125	111	14
2019-2020	0	2	-2	61	1	14	16	92	163	-71
2020-2021	1	1	0	46	27	8	4	85	115	-30
2021-2022	0	5	-5	51	0	3	3	57	191	-134
2022-2023	0	3	-3	80	0	27	3	110	162	-52
Average	0	2	-2	71	6	11	6	94	148	-55









MBR0065 Page 2 of 2 6/14/2024 0:46:12AM