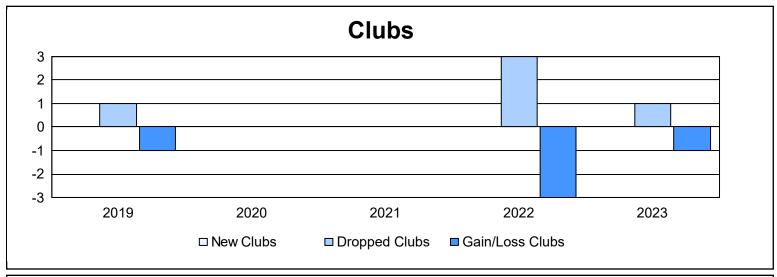
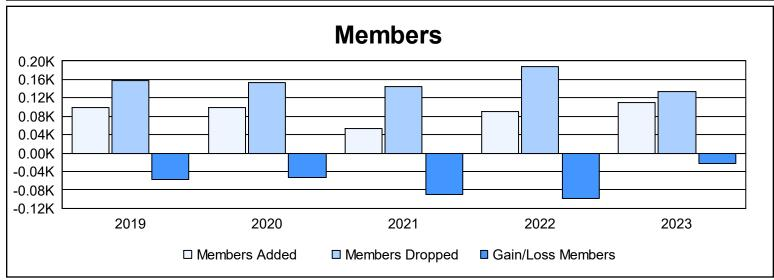
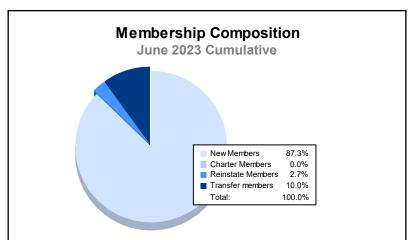
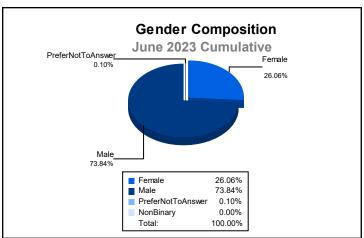
District 3 NW As of June 2023 Cumulative

Year	New Clubs	Dropped Clubs	Gain/ Loss Clubs	New Members	Charter Members	Reinstate Members	Transfer Members	Total Member Added	Total Members Dropped	Gain/ Loss Members
2018-2019	0	1	-1	95	0	3	2	100	157	-57
2019-2020	0	0	0	87	0	9	3	99	153	-54
2020-2021	0	0	0	39	0	4	11	54	145	-91
2021-2022	0	3	-3	78	0	7	5	90	189	-99
2022-2023	0	1	-1	96	0	3	11	110	133	-23
Average	0	1	-1	79	0	5	6	91	155	-65









MBR0065 Page 2 of 2 6/14/2024 0:47:04AM